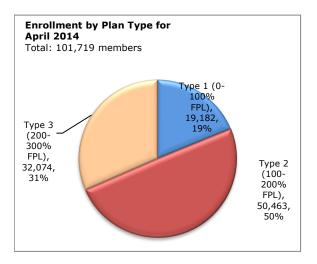
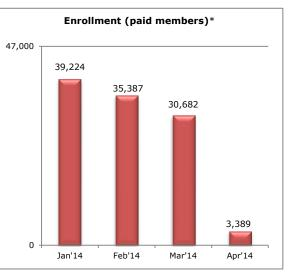


Commonwealth Care

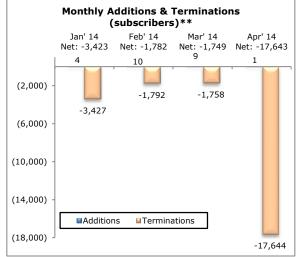
Monthly Net Additions & Terminations (members) Jan '14 Feb '14 Mar '14 Apr '14 Net: -107,162 Net: -3,579 Net: -2,323 Net: -2,082 40,000 45 21 29 54 (10,000) -2,344 -2,111 -3,624 (60,000) Additions ■Terminations -107,216 (110,000)



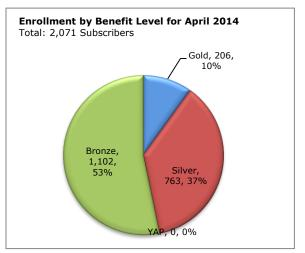
Commonwealth Choice



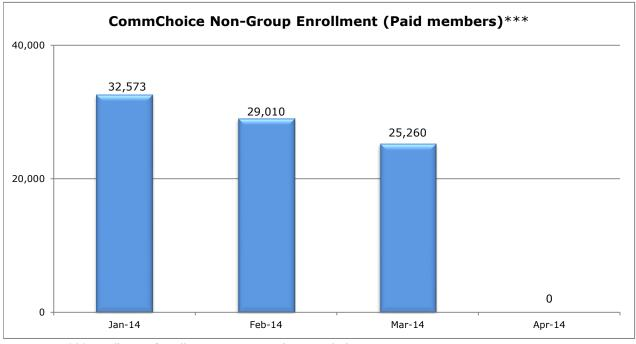
^{*}See page 2 for breakdown of CommChoice enrollment by product type.



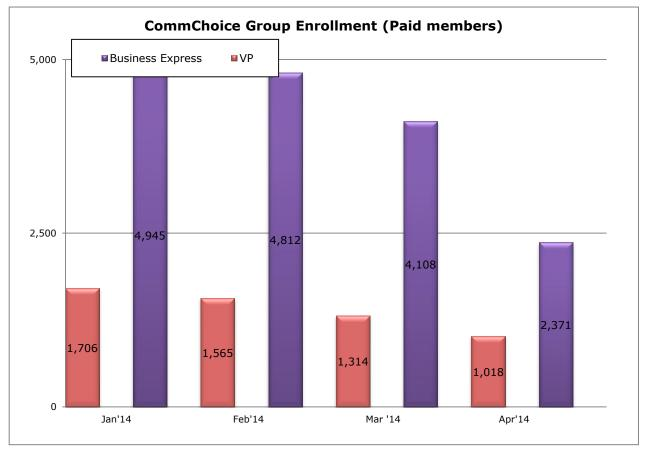
**Additions and terminations are from one point in time only. Membership numbers change throughout the month due to late additions and terminations.

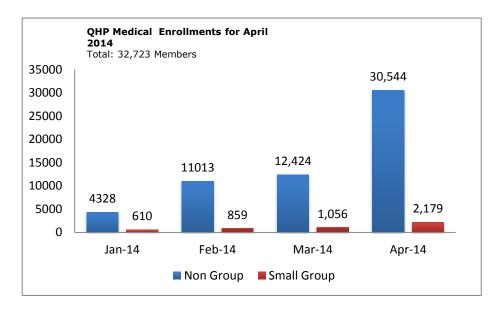












QHP Enrollments

Dental Enrollments

