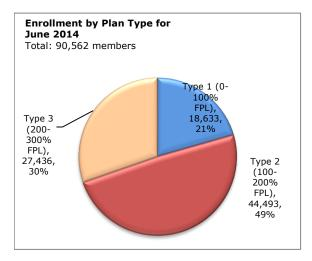
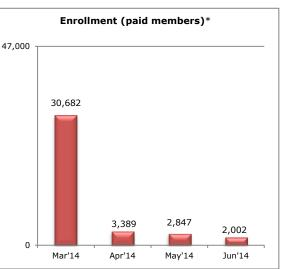


Commonwealth Care

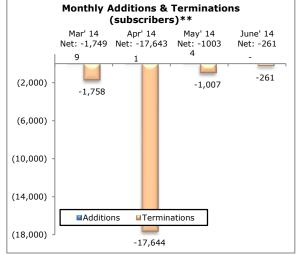
Monthly Net Additions & Terminations (members) Mar '14 Apr '14 May '14 June '14 Net: -3,165 Net: -2,323 Net: -2,082 Net: -7,992 29 228 439 21 -2,111 -2.344-3,604 Additions Terminations -8,220 (10,000)



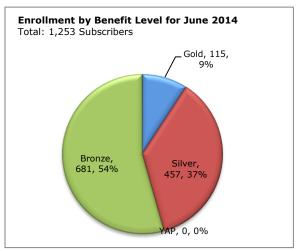
Commonwealth Choice



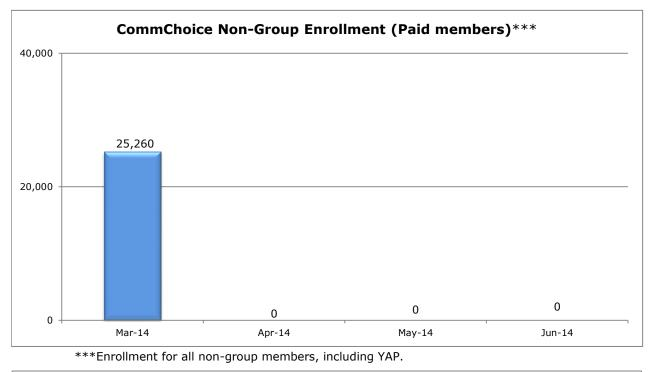
^{*}See page 2 for breakdown of CommChoice enrollment by product type.

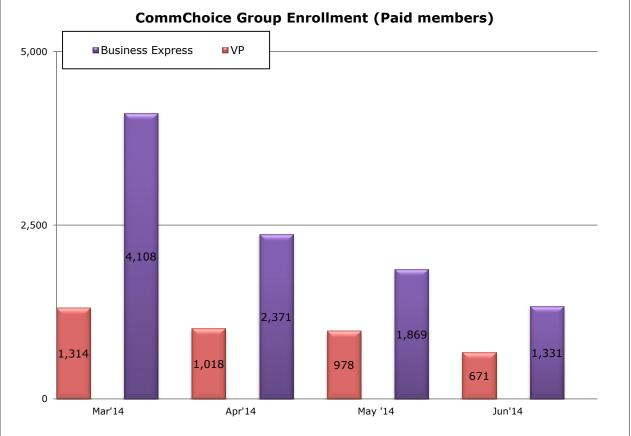


**Additions and terminations are from one point in time only. Membership numbers change throughout the month due to late additions and terminations.

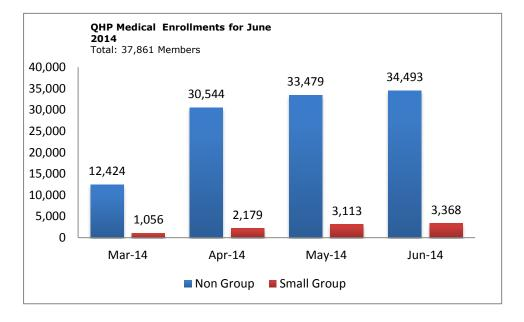


Commonwealth Choice Enrollment by Product Type (members)





QHP Enrollments



Medical Enrollments

Dental Enrollments

