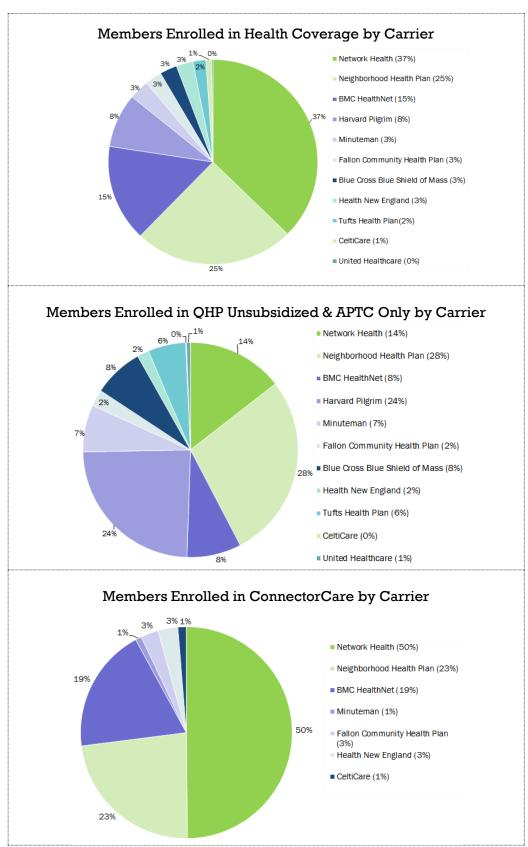
### **February Health Connector Summary Report**

#### Members Enrolled in Health Coverage, Total Members Enrolled in Unsubsidized QHP 45,000 120.000 124,215 40,000 40,994 100,000 35,000 34,189 92,968 30,000 80,000 25,501 25.000 55,472 60,000 20,000 15,000 37,496 40,000 31,247 8,688 10,000 6,805 20,000 5,000 1.445 176 1,791 12 408 50 Jan 1 Effective Feb 1 Effective March 1 Effective Jan 1 Effective Feb 1 Effective March 1 Effective Adds Terms — Enrolled Adds Terms Enrolled Members Enrolled in QHP with APTC Only Members Enrolled in ConnectorCare 4,000 80,000 79,733 3,500 70,000 3,488 60,000 3,000 56.206 50,000 2,500 2,573 40,000 2,000 28.527 27,679 1,444 30,000 1,500 23.527 1,129 20,000 915 1,000 10,000 500 316 216 37 30 16 1 Jan 1 Effective Feb 1 Effective March 1 Effective Jan 1 Effective March 1 Effective Feb 1 Effective Adds Terms —Enrolled Adds Terms —Enrolled

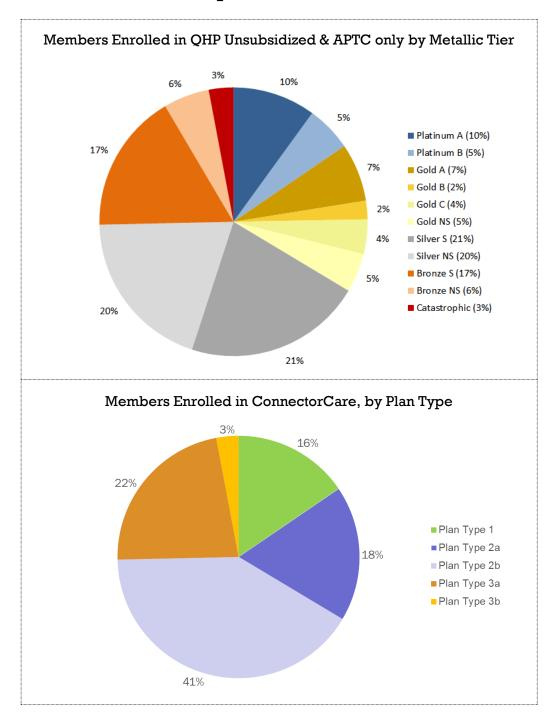
**Non-Group Enrollment – Medical** 

Source: Dell FMS March 9, 2015



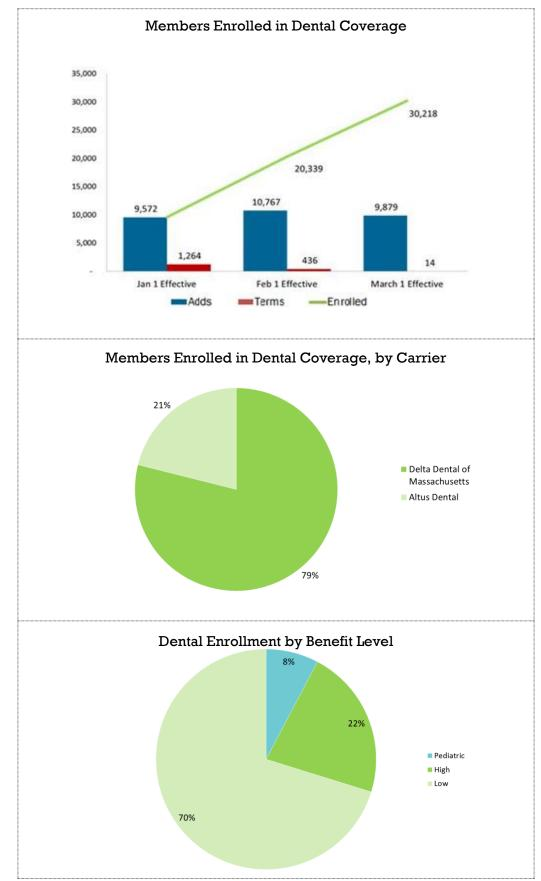
## **Non-Group Enrollment – Medical**

### **February Health Connector Summary Report**

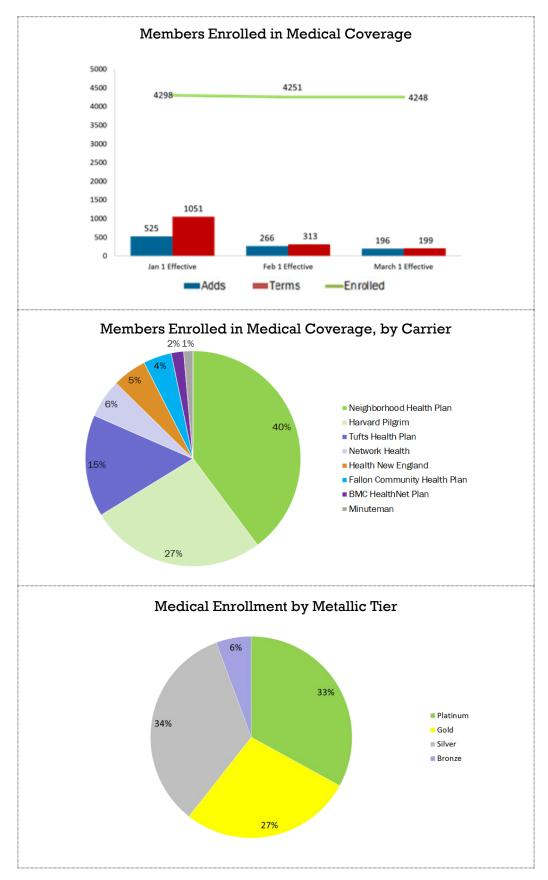


**Non-Group Enrollment – Medical** 

# February Health Connector Summary Report Non-Group Enrollment – Dental



# February Health Connector Summary Report Small-Group Enrollment – Medical



## February Health Connector Summary Report Small-Group Enrollment – Dental

