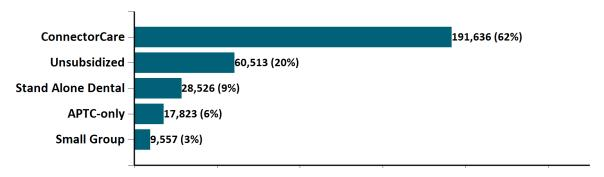
Report Date: Feb 2, 2021



Total Membership in All Health Connector Programs

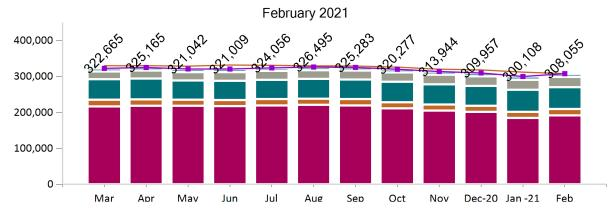
February 2021

As of 2/2/2021 there are 308,055 members enrolled in Health Connector programs, including 269,972 non-group health plan enrollees



As of 02/02/21, there are **82,287** members with both health and dental coverage. They are not included with the stand alone dental enrollees above to avoid double-counting. Out of **9,557** small group members, **235** are dental only members.

Historical Membership in All Health Connector Programs



| Legend | Mar-20 | Apr-20 | May-20 | Jun-20 | Jul-20 | Aug-20 | Sep-20 | Oct-20 | Nov-20 | Dec-20 | Jan-21 | Feb-21 |
|----------------------------------------|---------|---------|---------|---------|---------|---------|---------|---------|---------|---------|---------|---------|
| Enrollment / Current Report Date | 322,665 | 325,165 | 321,042 | 321,009 | 324,056 | 326,495 | 325,283 | 320,277 | 313,944 | 309,957 | 300,108 | 308,055 |
| Enrollment/ Initial Report Date | 330,068 | 330,254 | 328,921 | 332,090 | 331,168 | 329,728 | 329,280 | 326,181 | 320,405 | 318,528 | 312,259 | 308,055 |
| Small Group | 8,369 | 8,518 | 8,538 | 8,658 | 8,739 | 8,767 | 8,807 | 8,871 | 8,938 | 9,104 | 9,429 | 9,557 |
| Stand Alone Dental | 21,668 | 22,623 | 23,627 | 24,184 | 24,251 | 24,306 | 24,756 | 25,912 | 26,727 | 26,977 | 27,552 | 28,526 |
| Unsubsidized | 57,298 | 57,618 | 52,980 | 53,418 | 53,989 | 54,818 | 54,683 | 56,813 | 56,044 | 55,422 | 61,139 | 60,513 |
| Advance Premium Tax Credit Only | 18,874 | 18,287 | 17,210 | 17,002 | 17,278 | 17,420 | 17,554 | 17,462 | 17,165 | 17,209 | 17,542 | 17,823 |
| ConnectorCare | 216,456 | 218,119 | 218,687 | 217,747 | 219,799 | 221,184 | 219,483 | 211,219 | 205,070 | 201,245 | 184,446 | 191,636 |

Note: Enrollment / initial report date shows a month's total enrollment as of that month. Columns reflect subsequent retroactive changes, often termination for non-payment of premiums.

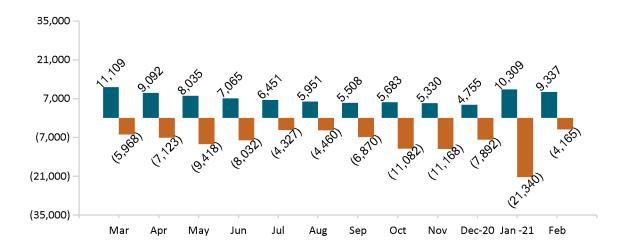


ConnectorCare

ConnectorCare Membership by Enrollment



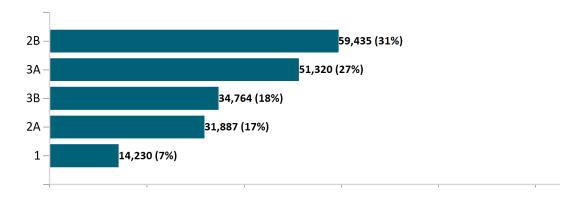
ConnectorCare Membership Monthly Additions and Terminations February 2021



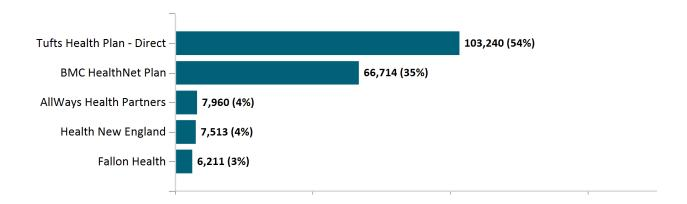
Health Connector Board Report Metrics Report Date : Feb 2, 2021



ConnectorCare Membership by Plan Type February 2021



ConnectorCare Membership by Carrier February 2021





APTC-only

APTC-only Membership by Enrollment



APTC-only Membership Monthly Additions and Terminations

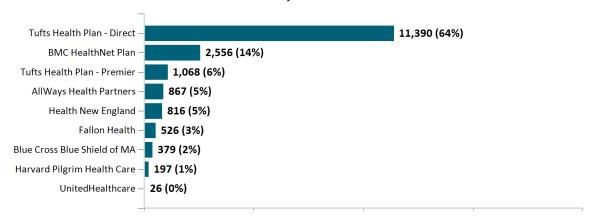


Report Date: Feb 2, 2021

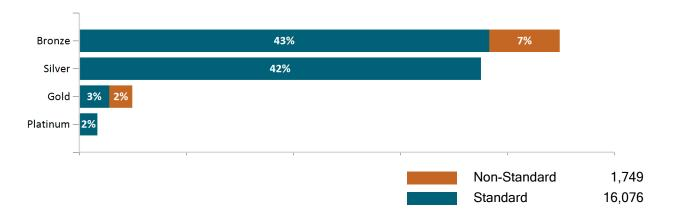


APTC-only Membership by Carrier





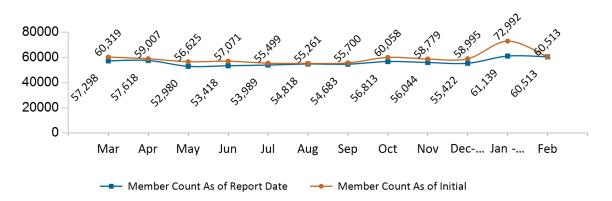
APTC-only Membership by Metallic Tier and Standardization February 2021



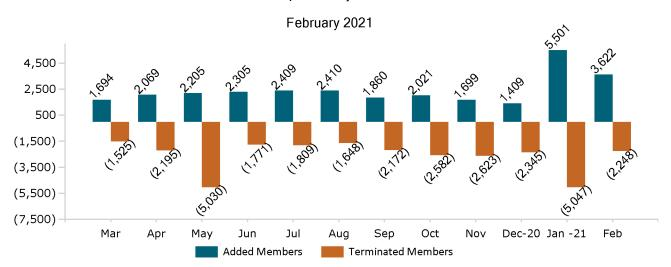


Unsubsidized

Unsubsidized Membership by Enrollment February 2021



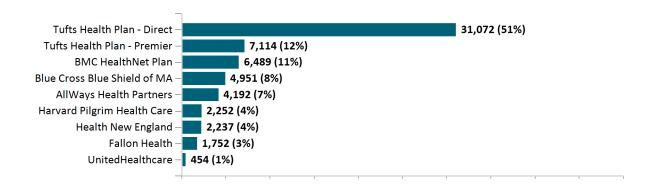
Unsubsidized Membership Monthly Additions and Terminations



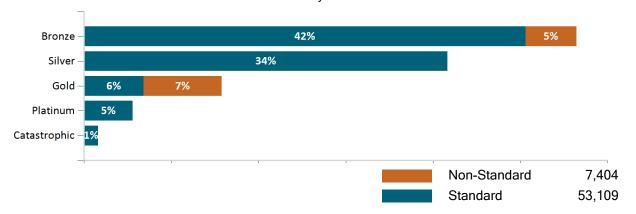
Report Date: Feb 2, 2021



Unsubsidized Membership by Carrier February 2021



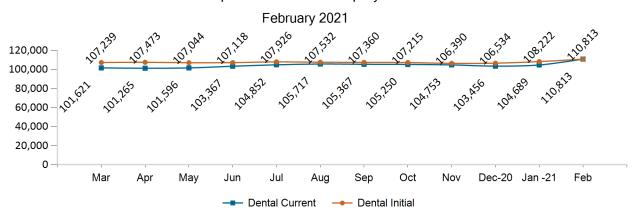
Unsubsidized Membership by Metallic Tier and Standardization February 2021



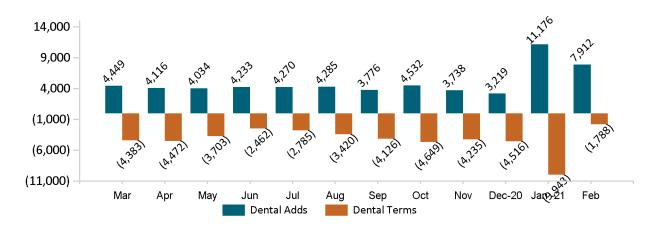


Non-Group Dental

Non-Group Dental Membership by Enrollment



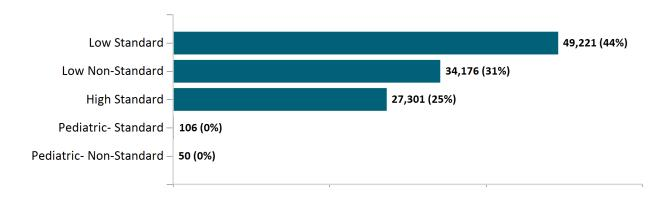
Non-Group Dental Membership Monthly Additions and Terminations February 2021



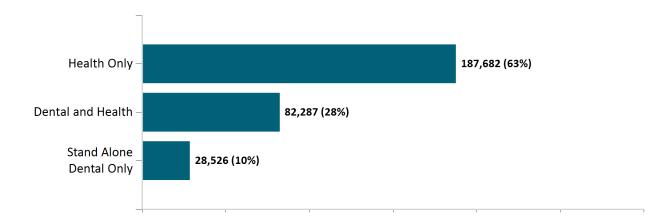
Report Date: Feb 2, 2021



Non-Group Dental Membership by Benefits February 2021



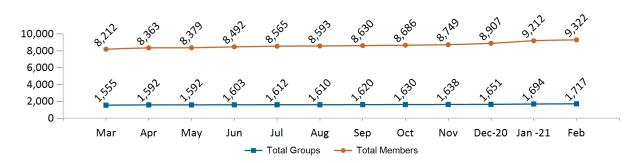
Non-Group Membership by Health and Dental Enrollment February 2021





Health Connector for Business

Health Connector for Business Health Enrollment February 2021



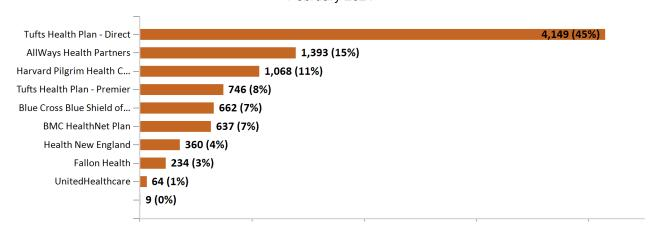
Health Connector for Business Health Membership Monthly Additions and Terminations



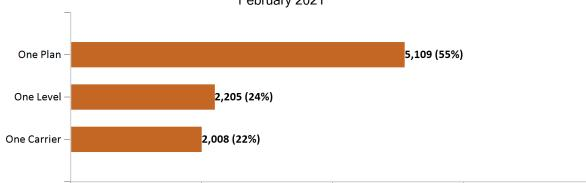
Report Date: Feb 2, 2021



Health Connector for Business Health Membership by Carrier February 2021



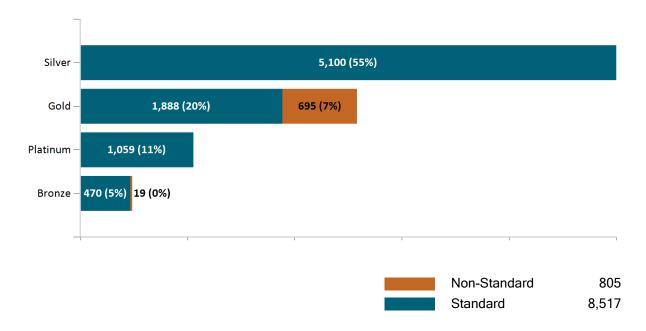
Health Connector for Business Health Membership by Choice Model February 2021



Health Connector Board Report Metrics Report Date : Feb 2, 2021



Health Connector for Business Health Membership by Metallic Tier and Standardization February 2021





Health Connector for Business

Health Connector for Business Group Dental Enrollment



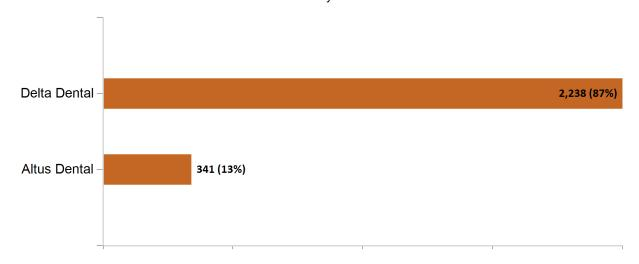
Health Connector for Business Dental Group Monthly Additions and Terminations



Health Connector Board Report Metrics Report Date : Feb 2, 2021



Health Connector for Business Dental Membership by Carrier February 2021



Health Connector for Business Dental Membership by Tier February 2021

