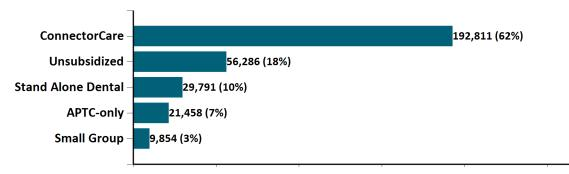
#### Total Membership in All Health Connector Programs

May 2021

As of 5/2/2021 there are 310,200 members enrolled in Health Connector programs, including 270,555 non-group health plan enrollees



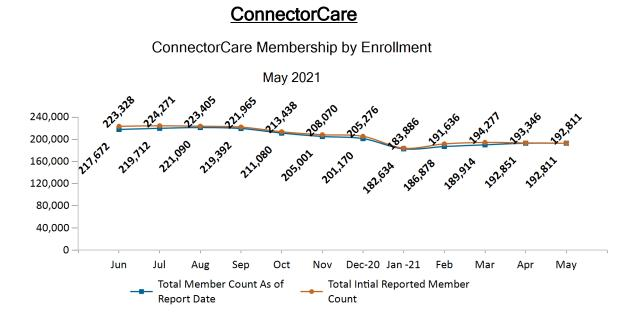
As of 05/02/21, there are **86,299** members with both health and dental coverage. They are not included with the stand alone dental enrollees above to avoid double-counting. Out of **9,854** small group members, **243** are dental only members.

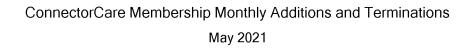
	May 2021											
400,000 -	Ś	5° 69	5 <sup>1</sup> ,6		, OAT	180	149	1	,10	60	series of the se	200
300,000 –		- Alist	-9 <sup>2</sup>	- Strain	- <u>3</u> 2,	~~~~~~~~~~~~~~~~~~~~~~~~~~~~~~~~~~~~~~			goî s	So, r og	o, o,	
200,000 -												
100,000 -												
0 —												
	Jun	lut i	Aug	Sep	Oct	Nov	Dec-20	Jan -21	Feb	Mar /	∆or N	lav
Legend	Jun-20	Jul-20	Aug-20	Sep-20	Oct-20	Nov-20	Dec-20	Jan-21	Feb-21	Mar-21	Apr-21	May-21
Enrollment /												
Current Report Date	320,905	323,937	326,360	325,159	320,041	313,780	309,749	297,171	300,176	303,260	306,535	310,200
			326,360 329,728									
Date Enrollment/ Initial Report												
Date Enrollment/ Initial Report Date	332,090	331,168	329,728	329,280	326,181	320,405	318,528	312,259	308,055	309,398	308,442	310,204
Date Enrollment/ Initial Report Date Small Group Stand Alone	332,090 8,655	331,168 8,736	329,728 8,764	329,280 8,813	326,181 8,872	320,405 8,939	318,528 9,087	312,259 9,346	308,055 9,463 27,947	309,398 9,614	308,442 9,750	310,204 9,854
Date Enrollment/ Initial Report Date Small Group Stand Alone Dental	332,090 8,655 24,169	331,168 8,736 24,242	329,728 8,764 24,297	329,280 8,813 24,743	326,181 8,872 25,882 56,765	320,405 8,939 26,683	318,528 9,087 26,928	312,259 9,346 27,708 60,320	308,055 9,463 27,947	309,398 9,614 27,930	308,442 9,750 28,101	310,204 9,854 29,791

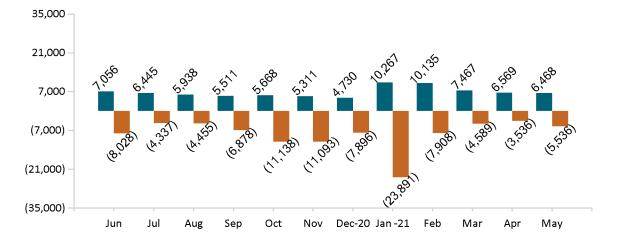
#### Historical Membership in All Health Connector Programs

Note: Enrollment / initial report date shows a month's total enrollment as of that month. Columns reflect subsequent retroactive changes, often termination for non-payment of premiums.

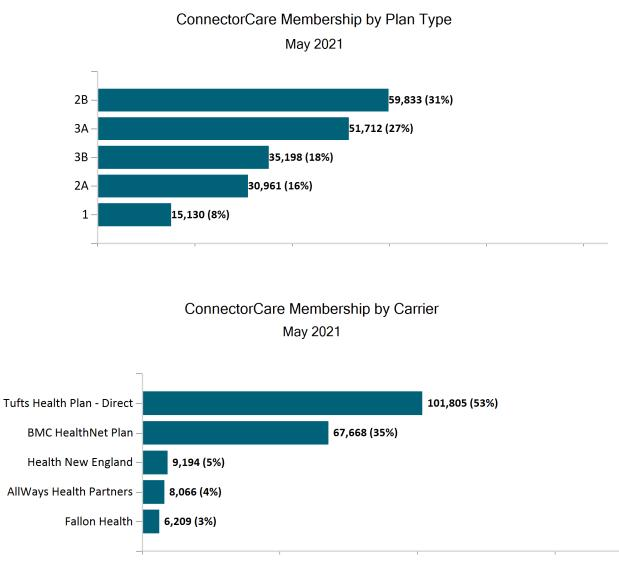






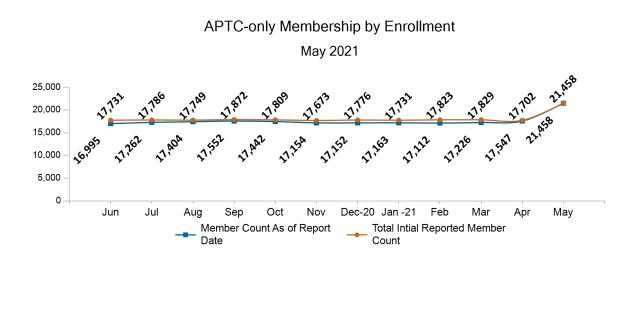


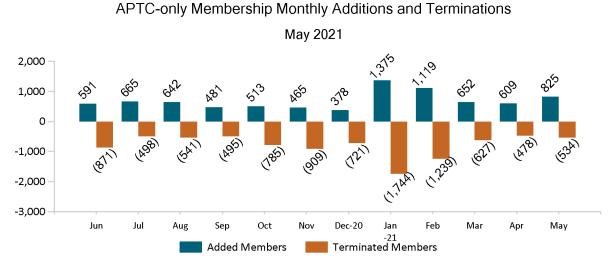




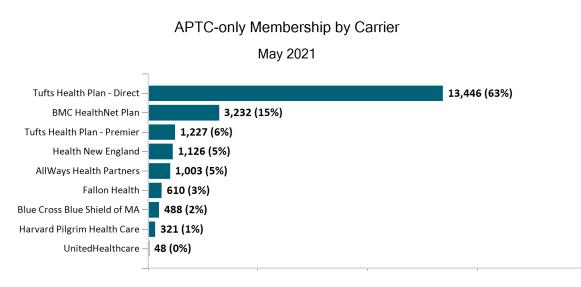


## APTC-only

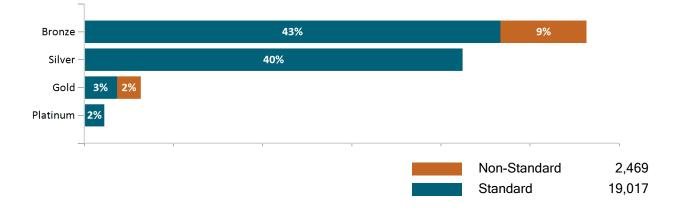






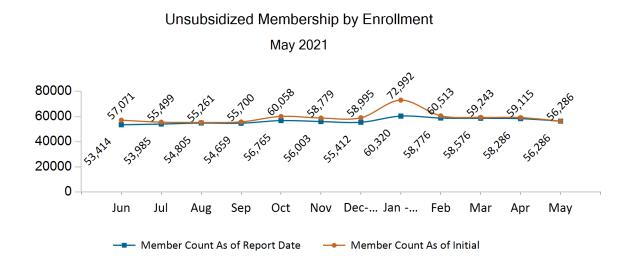


## APTC-only Membership by Metallic Tier and Standardization May 2021

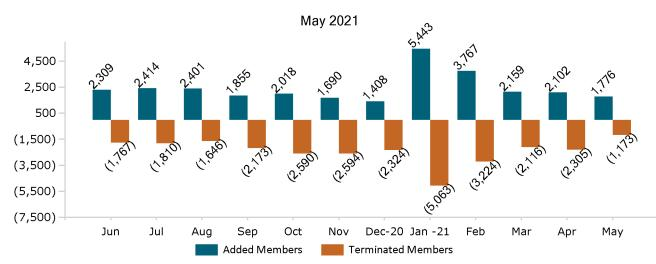




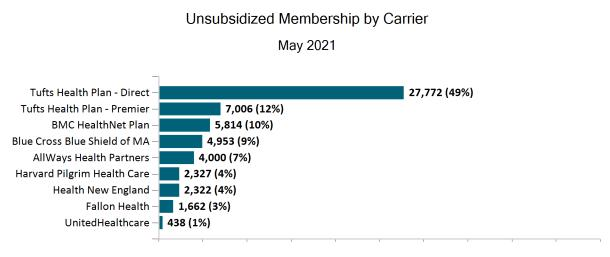
## **Unsubsidized**



## Unsubsidized Membership Monthly Additions and Terminations

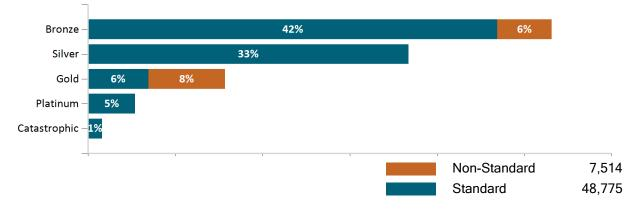






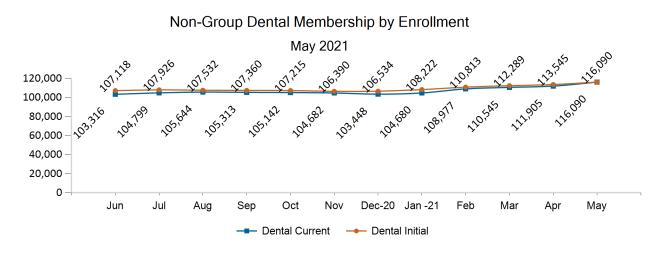
## Unsubsidized Membership by Metallic Tier and Standardization

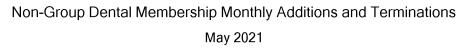
May 2021

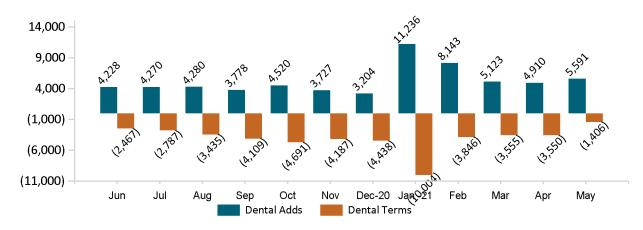





# Non-Group Dental

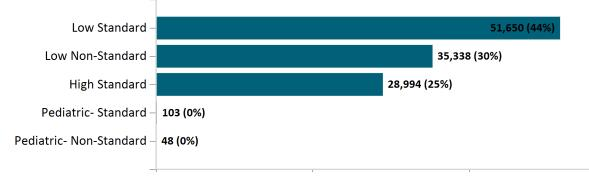






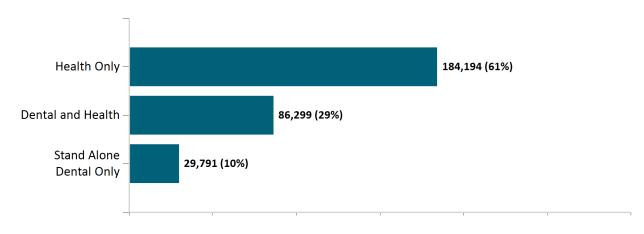






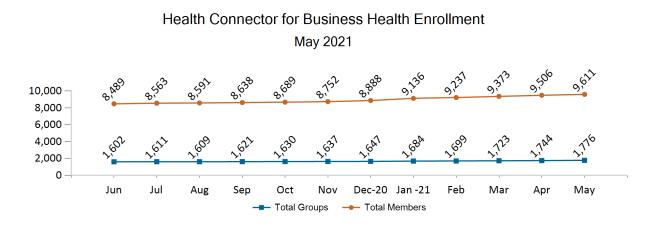
Non-Group Membership by Health and Dental Enrollment

May 2021

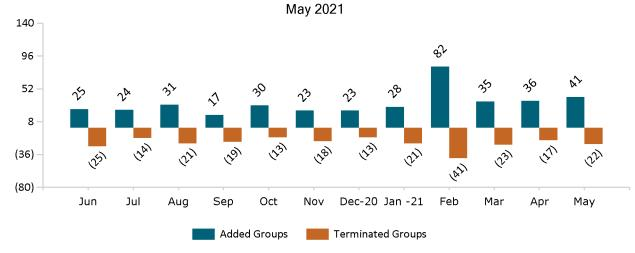




## Health Connector for Business

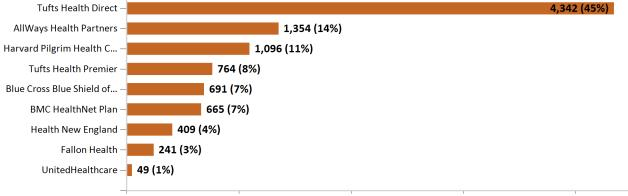


Health Connector for Business Health Membership Monthly Additions and Terminations

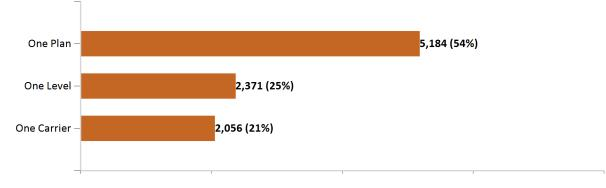




# Health Connector for Business Health Membership by Carrier May 2021









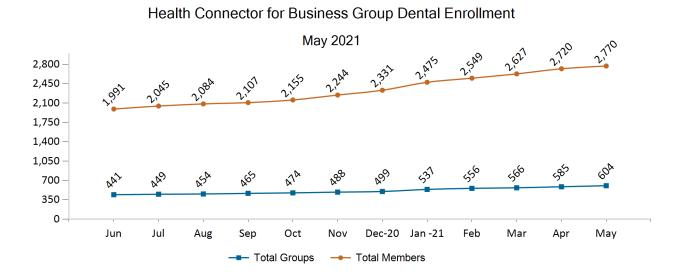
Health Connector for Business Health Membership by Metallic Tier and Standardization



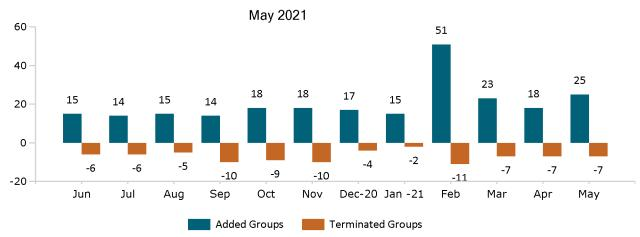




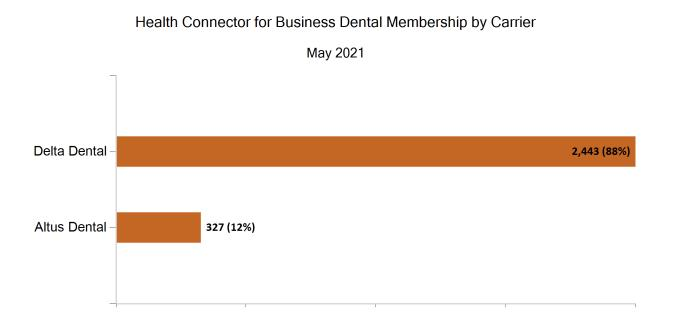
# Health Connector for Business



## Health Connector for Business Dental Group Monthly Additions and Terminations







## Health Connector for Business Dental Membership by Tier

May 2021

