
Report Date: Oct 2, 2021



Total Membership in All Health Connector Programs

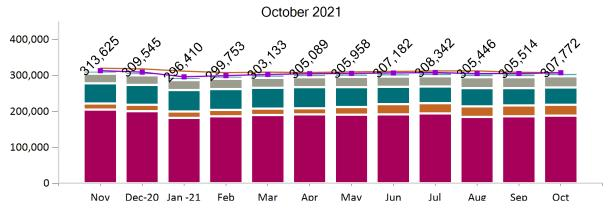
October 2021

As of 10/2/2021 there are 307,772 members enrolled in Health Connector programs, including 266,451 non-group health plan enrollees



As of 10/02/21, there are **84,270** members with both health and dental coverage. They are not included with the stand alone dental enrollees above to avoid double-counting. Out of **10,336** small group members, **278** are dental only members.

Historical Membership in All Health Connector Programs



Legend	Nov-20	Dec-20	Jan-21	Feb-21	Mar-21	Apr-21	May-21	Jun-21	Jul-21	Aug-21	Sep-21	Oct-21
Enrollment / Current Report Date	313,625	309,545	296,410	299,753	303,133	305,089	305,958	307,182	308,342	305,446	305,514	307,772
Enrollment/ Initial Report Date	320,405	318,528	312,259	308,055	309,398	308,442	310,204	311,427	312,783	312,840	309,141	307,772
Small Group	8,934	9,074	9,336	9,448	9,599	9,741	9,869	10,018	10,091	10,126	10,277	10,336
Stand Alone Dental	26,703	26,947	27,453	27,669	27,598	27,801	28,776	28,842	29,032	30,573	30,318	30,985
Unsubsidized	55,971	55,367	60,107	58,653	58,442	58,383	54,874	47,931	46,317	50,279	48,170	48,088
Advance Premium Tax Credit Only	17,147	17,143	17,143	17,121	17,277	17,444	21,219	28,406	28,503	30,187	30,148	30,239
ConnectorCare	204,870	201,014	182,371	186,862	190,217	191,720	191,220	191,985	194,399	184,281	186,601	188,124

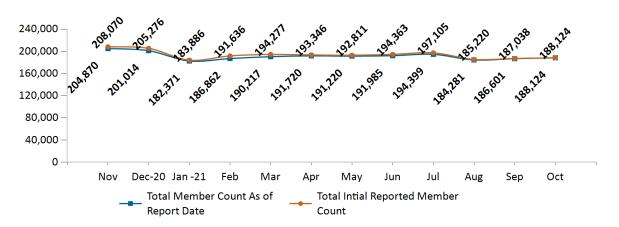
Note: Enrollment / initial report date shows a month's total enrollment as of that month. Columns reflect subsequent retroactive changes, often termination for non-payment of premiums.



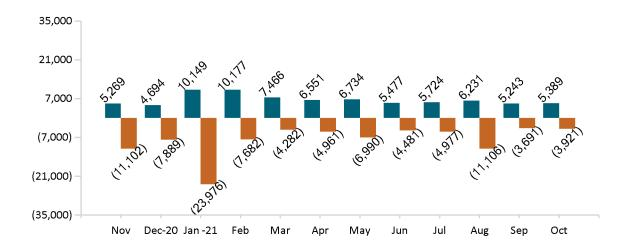
ConnectorCare

ConnectorCare Membership by Enrollment

October 2021



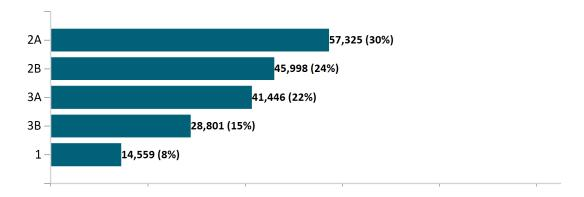
ConnectorCare Membership Monthly Additions and Terminations October 2021



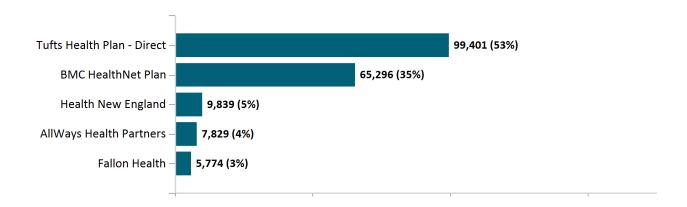
Health Connector Board Report Metrics Report Date : Oct 2, 2021



ConnectorCare Membership by Plan Type October 2021



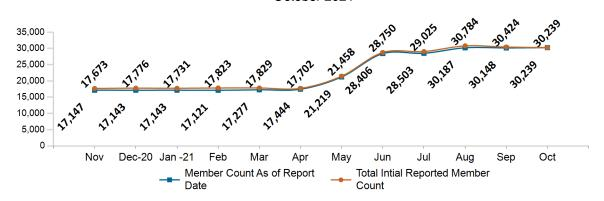
ConnectorCare Membership by Carrier October 2021





APTC-only

APTC-only Membership by Enrollment October 2021



APTC-only Membership Monthly Additions and Terminations

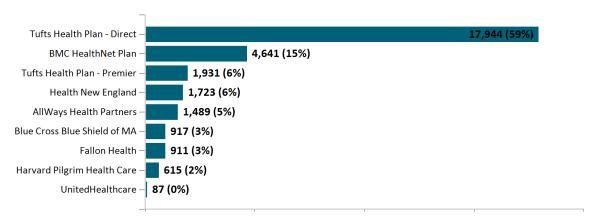


Report Date: Oct 2, 2021

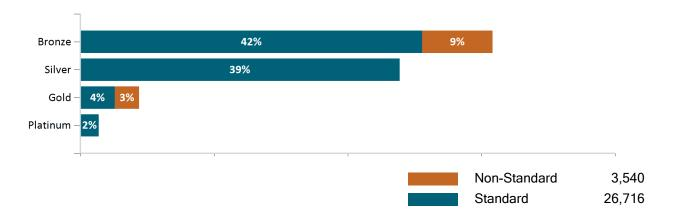


APTC-only Membership by Carrier

October 2021



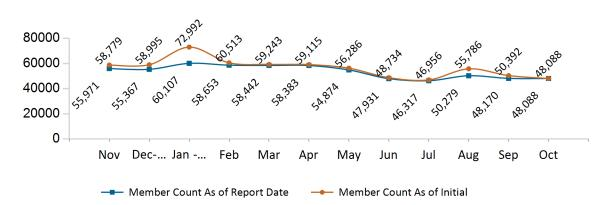
APTC-only Membership by Metallic Tier and Standardization October 2021



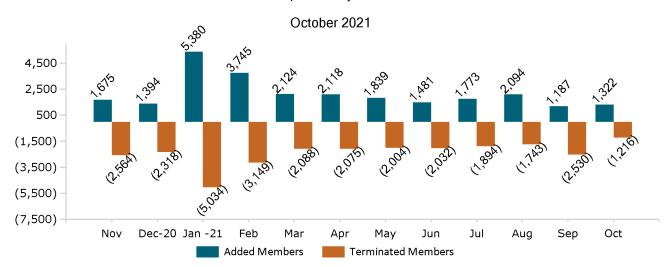


Unsubsidized

Unsubsidized Membership by Enrollment October 2021



Unsubsidized Membership Monthly Additions and Terminations

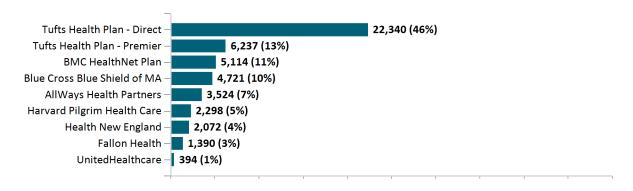


Report Date: Oct 2, 2021

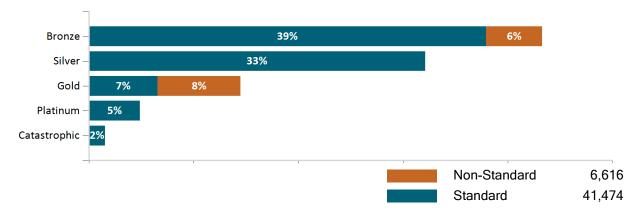


Unsubsidized Membership by Carrier

October 2021



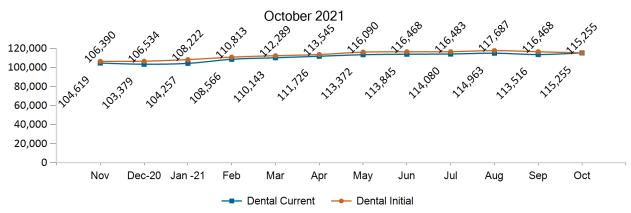
Unsubsidized Membership by Metallic Tier and Standardization October 2021



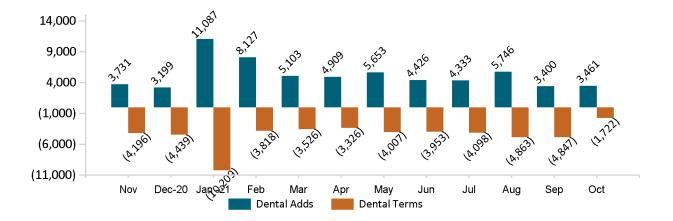


Non-Group Dental





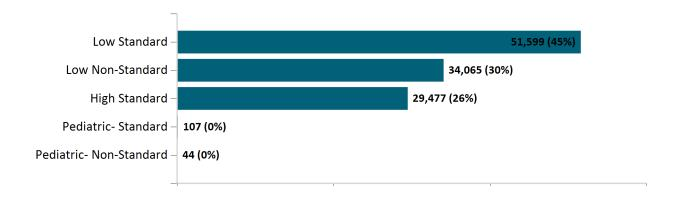
Non-Group Dental Membership Monthly Additions and Terminations
October 2021



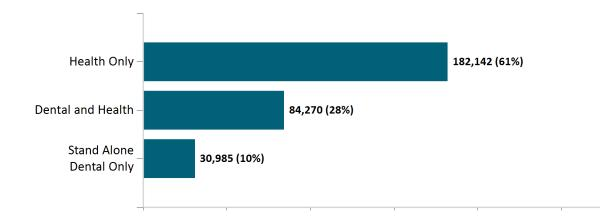
Report Date: Oct 2, 2021



Non-Group Dental Membership by Benefits October 2021



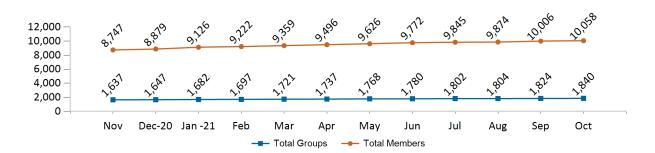
Non-Group Membership by Health and Dental Enrollment October 2021





Health Connector for Business

Health Connector for Business Health Enrollment October 2021



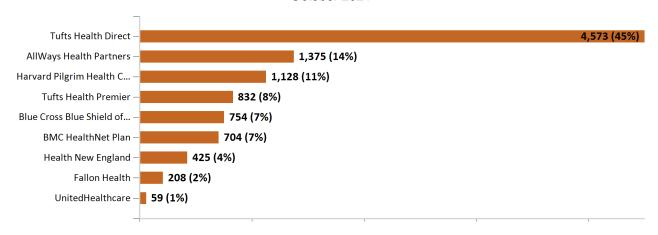
Health Connector for Business Health Membership Monthly Additions and Terminations



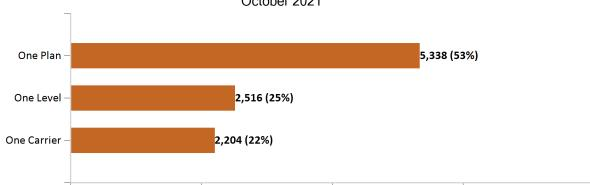
Report Date: Oct 2, 2021



Health Connector for Business Health Membership by Carrier October 2021



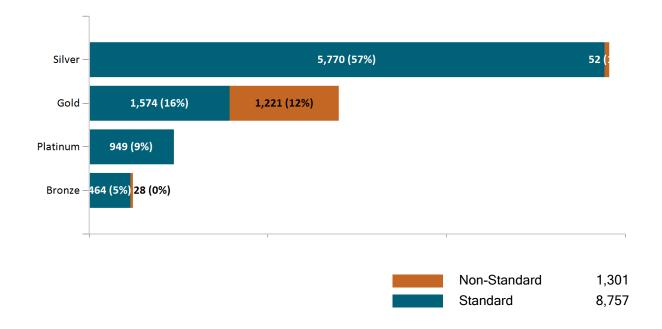
Health Connector for Business Health Membership by Choice Model October 2021



Health Connector Board Report Metrics Report Date : Oct 2, 2021



Health Connector for Business Health Membership by Metallic Tier and Standardization October 2021



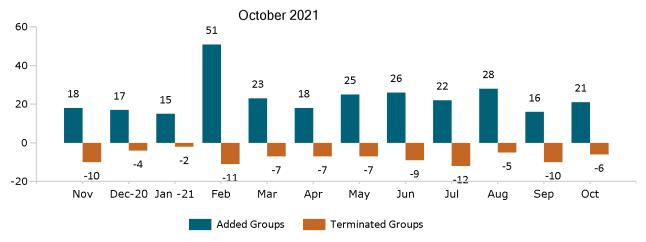


Health Connector for Business

Health Connector for Business Group Dental Enrollment



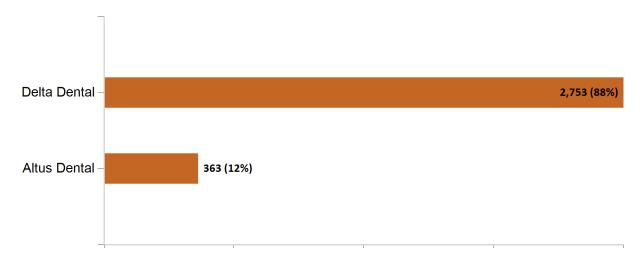
Health Connector for Business Dental Group Monthly Additions and Terminations



Health Connector Board Report Metrics Report Date : Oct 2, 2021



Health Connector for Business Dental Membership by Carrier October 2021



Health Connector for Business Dental Membership by Tier October 2021

