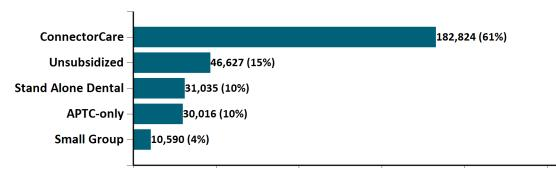


Total Membership in All Health Connector Programs

December 2021

As of 12/2/2021 there are 301,092 members enrolled in Health Connector programs, including 259,467 non-group health plan enrollees



As of 12/02/21, there are 80,505 members with both health and dental coverage. They are not included with the stand alone dental enrollees above to avoid double-counting. Out of 10,590 small group members, 315 are dental only members.

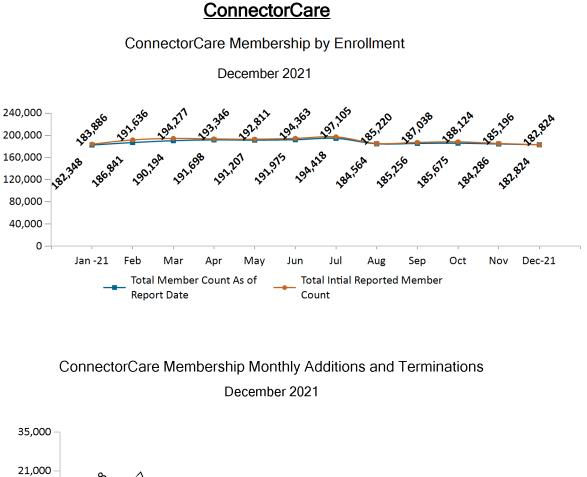
December 2021												
400,000 -	ĥ	5 ^A 6 ¹	2 04	2050 ¹²) , ₂ 95	1,00	32	600	88 ⁰	~°^^	210	092
300,000 -	290,	19 ^{99,*}	-90 ^{3,}	-9 _{62.}	J _{0,2,}	- ¹ 0	9 ⁰⁰	9 ⁵⁷ - 6	ა ^ვ , გ	ري مور روز	<u>, ' ' ' ' ' ' ' ' ' ' ' ' ' ' ' ' ' ' '</u>	
200,000 -												
100,000 -												
0											, I I	
-	Jan -2	21 Feb	Mar	Apr	Mav	Jun	Jul	Aug	Sep	Oct I	lov De	c-21
Legend	Jan-21	Feb-21	Mar-21	Apr-21	May-21	Jun-21	Jul-21	Aug-21	Sep-21	Oct-21	Nov-21	Dec-21
Enrollment / Current Report Date	296,334	299,672	303,043	305,013	305,891	307,139	308,321	305,668	303,884	303,191	301,210	301,092
Enrollment/ Initial Report												
Date	312,259	308,055	309,398	308,442	310,204	311,427	312,783	312,840	309,141	307,772	304,144	301,092
	312,259 9,336	308,055 9,449	309,398 9,600	308,442 9,743	310,204 9,874	311,427 10,041	312,783 10,111	312,840 10,137	309,141 10,274	307,772 10,368	304,144 10,494	301,092 10,590
Date												-
Date Small Group Stand Alone	9,336	9,449	9,600	9,743	9,874	10,041	10,111	10,137	10,274	10,368	10,494	10,590
Date Small Group Stand Alone Dental	9,336 27,434	9,449 27,644	9,600 27,565	9,743 27,782	9,874 28,752	10,041 28,814	10,111 28,995	10,137 30,499	10,274 30,438	10,368 30,369	10,494 30,376	10,590 31,035

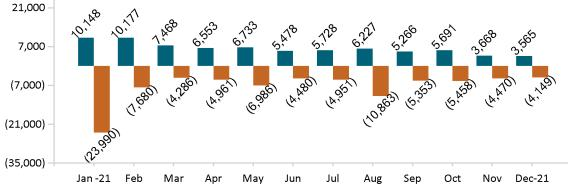
Historical Membership in All Health Connector Programs

December 2021

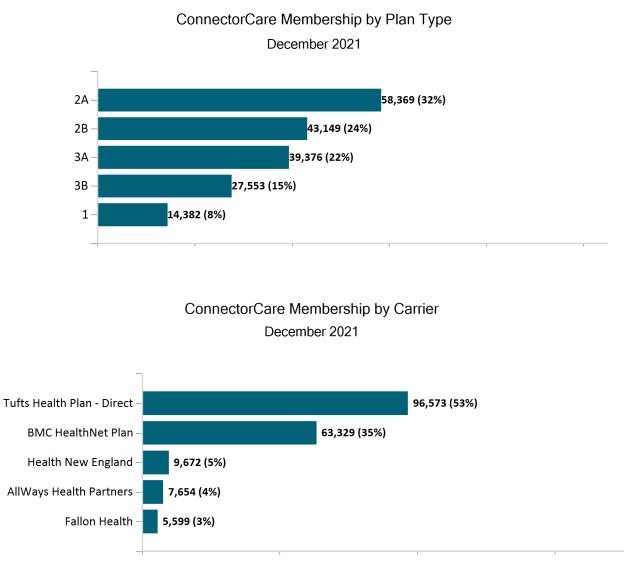
Note: Enrollment / initial report date shows a month's total enrollment as of that month. Columns reflect subsequent retroactive changes, often termination for non-payment of premiums.











-3,000

Jan

-21

Feb

Mar

Apr

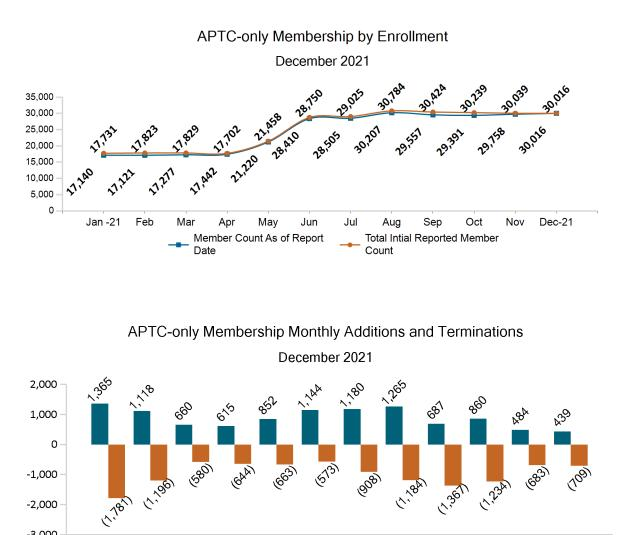
May

Added Members

Jun



APTC-only



Jul

Aug

Terminated Members

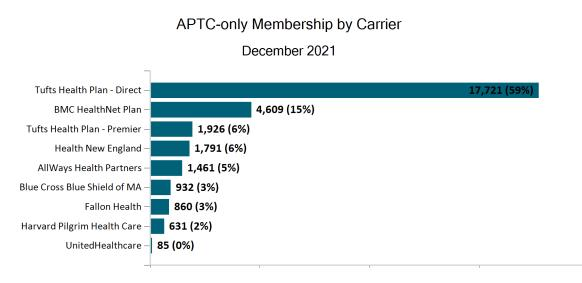
Sep

Oct

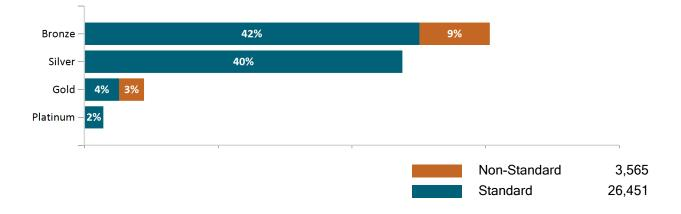
Nov

Dec-21



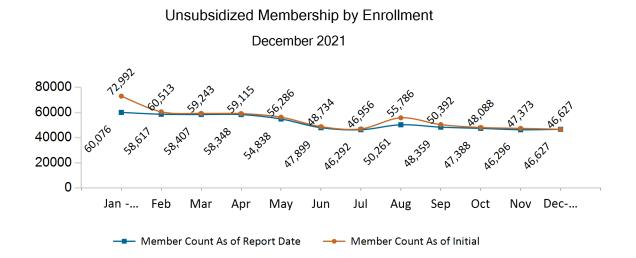


APTC-only Membership by Metallic Tier and Standardization December 2021

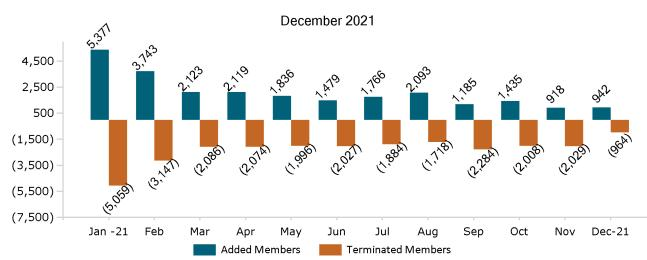




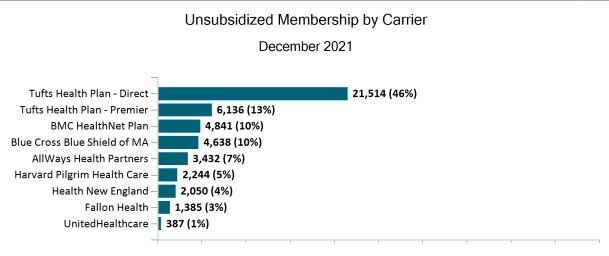
Unsubsidized



Unsubsidized Membership Monthly Additions and Terminations

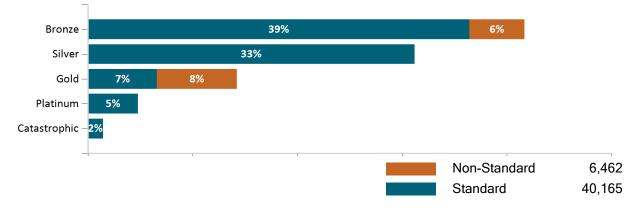






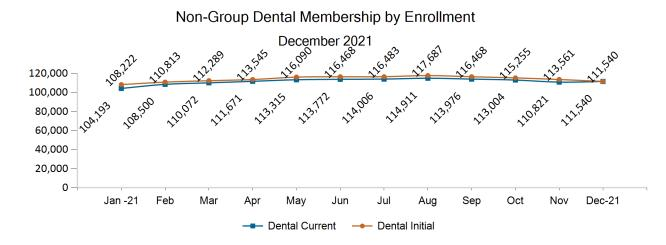
Unsubsidized Membership by Metallic Tier and Standardization

December 2021

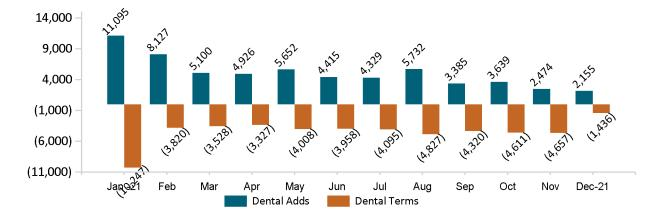




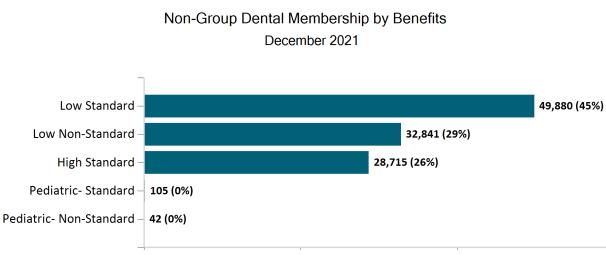
Non-Group Dental



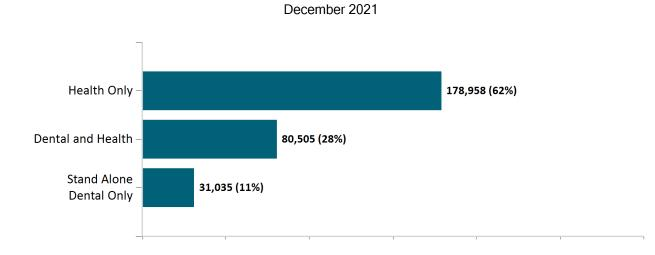






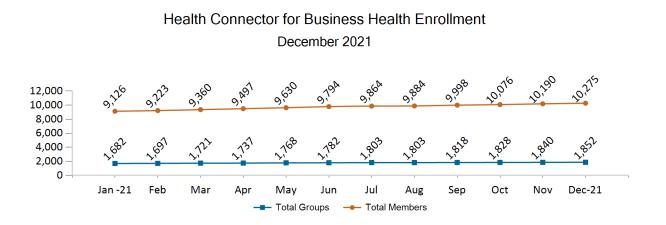


Non-Group Membership by Health and Dental Enrollment

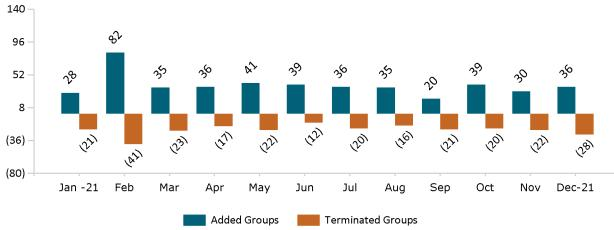




Health Connector for Business

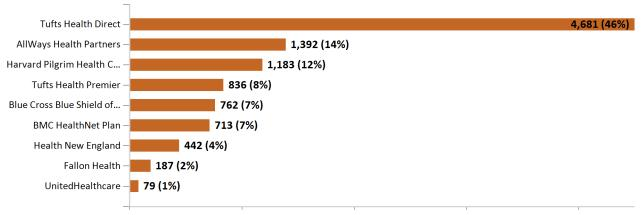


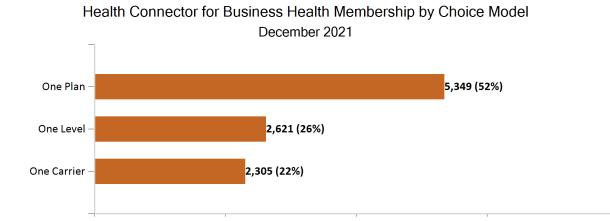
Health Connector for Business Health Membership Monthly Additions and Terminations December 2021





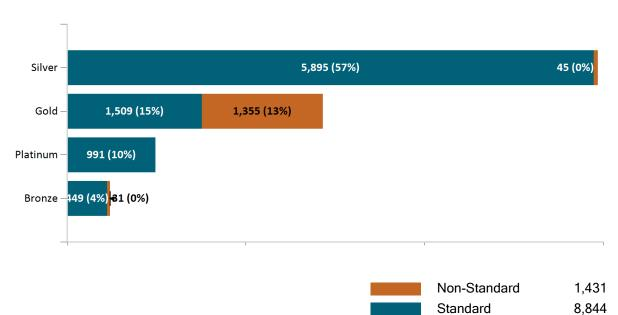
Health Connector for Business Health Membership by Carrier December 2021







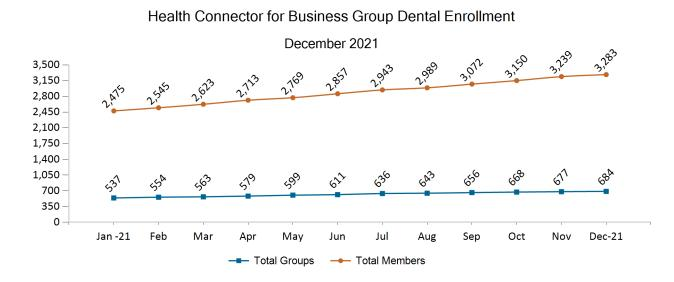
Health Connector for Business Health Membership by Metallic Tier and Standardization



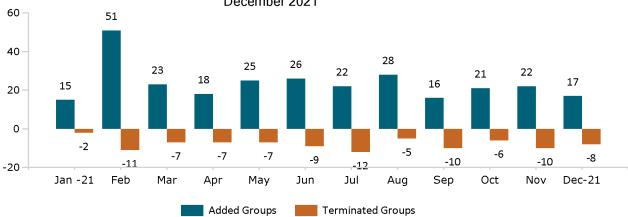




Health Connector for Business



Health Connector for Business Dental Group Monthly Additions and Terminations



December 2021



Health Connector for Business Dental Membership by Carrier December 2021 Delta Dental - 2,919 (89%) Altus Dental - 364 (11%)

Health Connector for Business Dental Membership by Tier

December 2021

