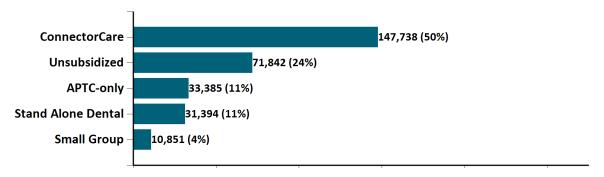
Report Date: Jan 2, 2022



Total Membership in All Health Connector Programs

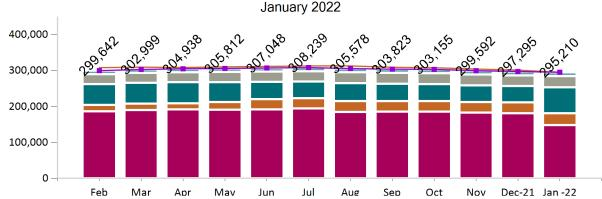
January 2022

As of 1/2/2022 there are 295,210 members enrolled in Health Connector programs,including 252,965 non-group health plan enrollees



As of 01/02/22, there are **79,446** members with both health and dental coverage. They are not included with the stand alone dental enrollees above to avoid double-counting. Out of **10,851** small group members, **329** are dental only members.

Historical Membership in All Health Connector Programs



Legend	Feb-21	Mar-21	Apr-21	May-21	Jun-21	Jul-21	Aug-21	Sep-21	Oct-21	Nov-21	Dec-21	Jan-22
Enrollment / Current Report Date	299,642	302,999	304,938	305,812	307,048	308,239	305,578	303,823	303,155	299,592	297,295	295,210
Enrollment/ Initial Report Date	308,055	309,398	308,442	310,204	311,427	312,783	312,840	309,141	307,772	304,144	301,092	295,210
Small Group	9,445	9,596	9,738	9,870	10,038	10,110	10,136	10,272	10,372	10,488	10,634	10,851
Stand Alone Dental	27,641	27,556	27,748	28,712	28,770	28,948	30,450	30,371	30,295	30,463	30,181	31,394
Unsubsidized	58,603	58,392	58,331	54,819	47,879	46,279	50,240	48,334	47,387	46,340	45,279	71,842
Advance Premium Tax Credit Only	17,117	17,273	17,441	21,220	28,407	28,502	30,196	29,554	29,372	29,385	29,668	33,385
ConnectorCare	186,836	190,182	191,680	191,191	191,954	194,400	184,556	185,292	185,729	182,916	181,533	147,738

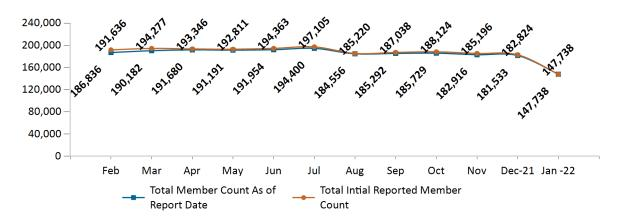
Note: Enrollment / initial report date shows a month's total enrollment as of that month. Columns reflect subsequent retroactive changes, often termination for non-payment of premiums.



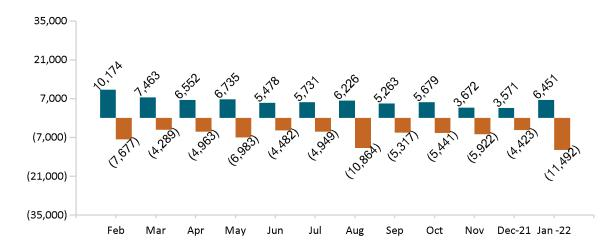
ConnectorCare

ConnectorCare Membership by Enrollment

January 2022



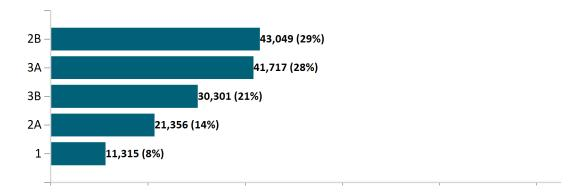
ConnectorCare Membership Monthly Additions and Terminations January 2022



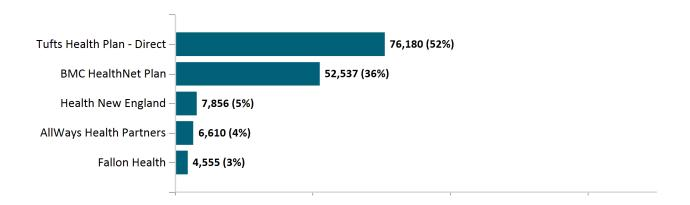
Report Date: Jan 2, 2022



ConnectorCare Membership by Plan Type January 2022



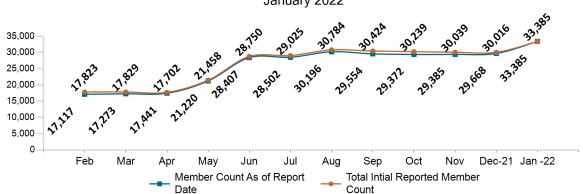
ConnectorCare Membership by Carrier January 2022



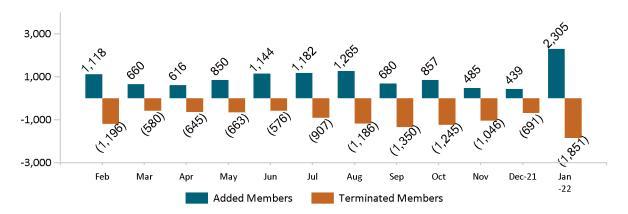


APTC-only

APTC-only Membership by Enrollment January 2022



APTC-only Membership Monthly Additions and Terminations January 2022

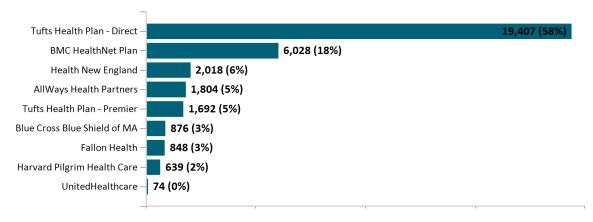


Report Date: Jan 2, 2022

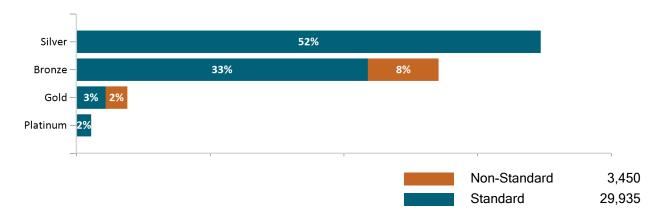


APTC-only Membership by Carrier

January 2022



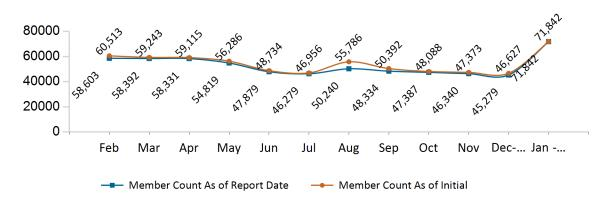
APTC-only Membership by Metallic Tier and Standardization January 2022





Unsubsidized

Unsubsidized Membership by Enrollment January 2022



Unsubsidized Membership Monthly Additions and Terminations

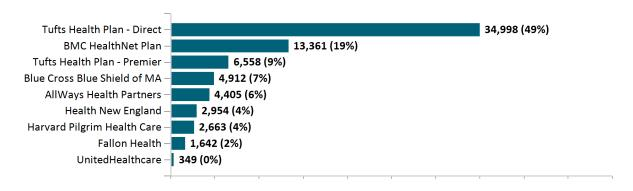


Report Date: Jan 2, 2022

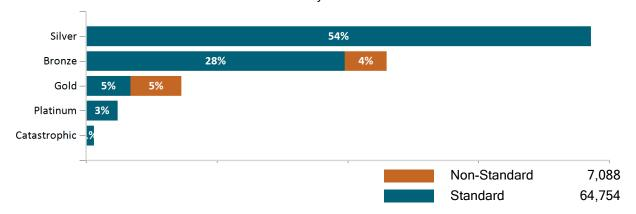


Unsubsidized Membership by Carrier

January 2022



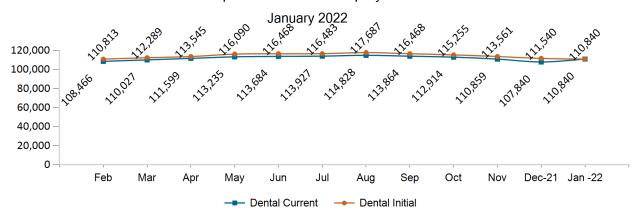
Unsubsidized Membership by Metallic Tier and Standardization January 2022



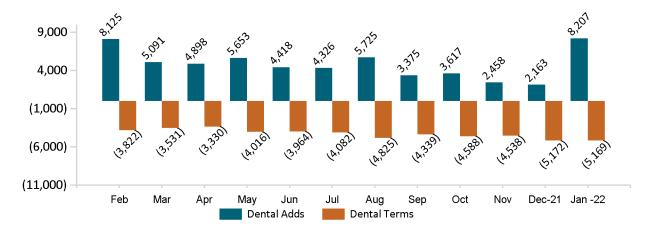


Non-Group Dental

Non-Group Dental Membership by Enrollment



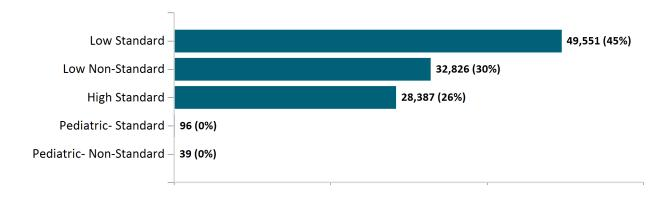
Non-Group Dental Membership Monthly Additions and Terminations January 2022



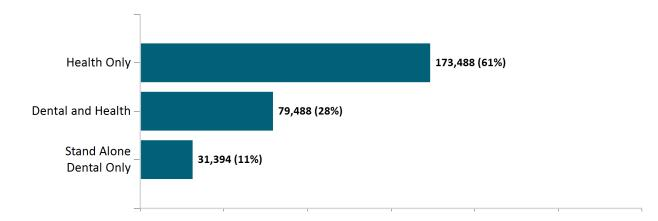
Report Date: Jan 2, 2022



Non-Group Dental Membership by Benefits January 2022



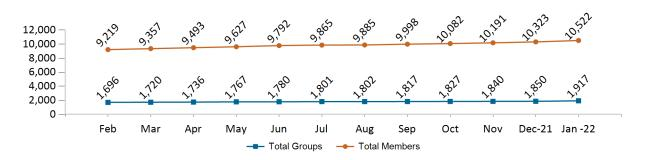
Non-Group Membership by Health and Dental Enrollment January 2022





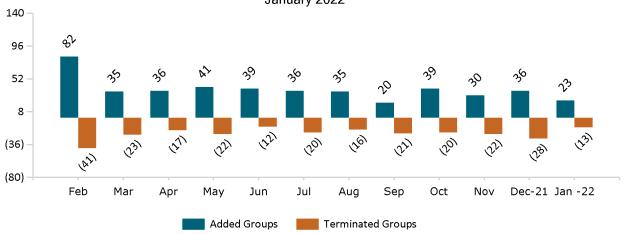
Health Connector for Business

Health Connector for Business Health Enrollment January 2022



Health Connector for Business Health Membership Monthly Additions and Terminations

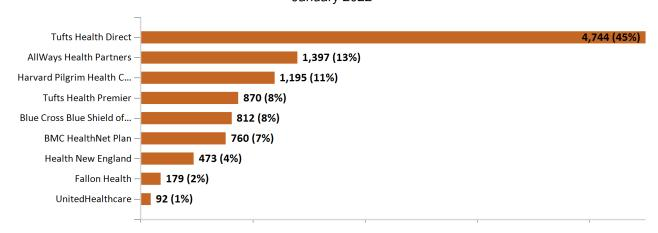
January 2022



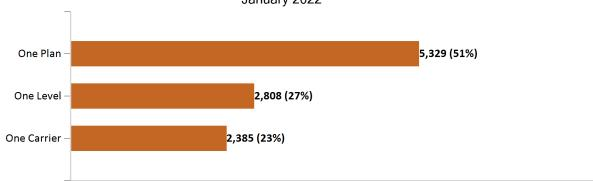
Report Date: Jan 2, 2022



Health Connector for Business Health Membership by Carrier January 2022



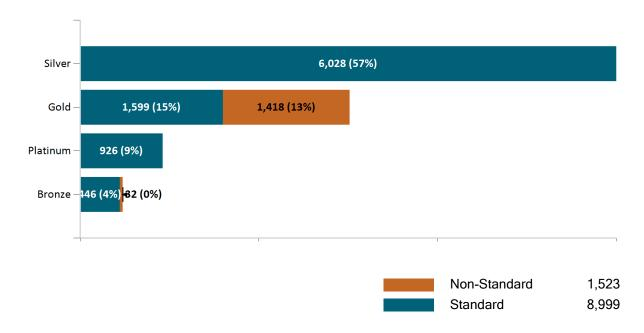
Health Connector for Business Health Membership by Choice Model January 2022



Health Connector Board Report Metrics Report Date : Jan 2, 2022



Health Connector for Business Health Membership by Metallic Tier and Standardization January 2022



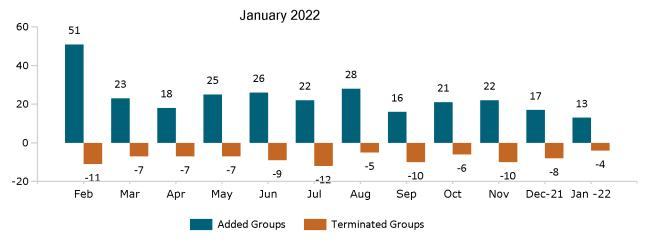


Health Connector for Business

Health Connector for Business Group Dental Enrollment



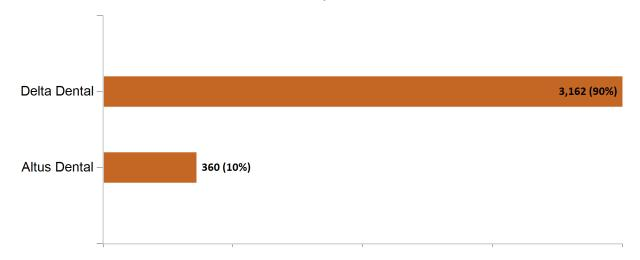
Health Connector for Business Dental Group Monthly Additions and Terminations



Health Connector Board Report Metrics Report Date : Jan 2, 2022



Health Connector for Business Dental Membership by Carrier January 2022



Health Connector for Business Dental Membership by Tier January 2022

