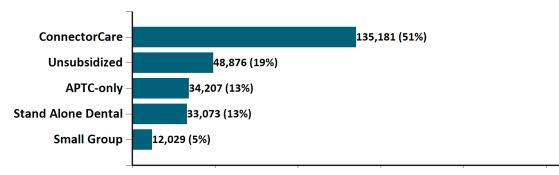


#### Total Membership in All Health Connector Programs

November 2022

As of 11/2/2022 there are 263,366 members enrolled in Health Connector programs, including 218,264 non-group health plan enrollees



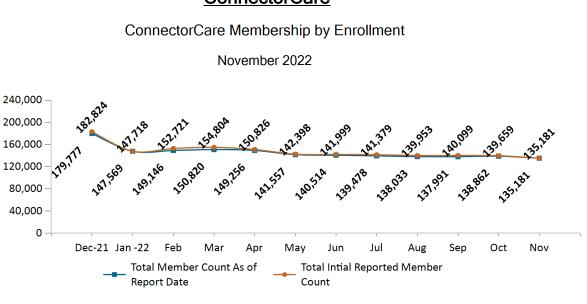
As of 11/02/22, there are **73,225** members with both health and dental coverage. They are not included with the stand alone dental enrollees above to avoid double-counting. Out of **12,029** small group members, **465** are dental only members.

400,000 - 300,000 - 200,000 - 100,000 -	app.	A CC	\$ 1.5 1 1	16,59	1 <sup>4,60</sup>		261, <sup>184</sup>	6 <sup>.09</sup>	0 <sup>5,146</sup>	A. 26	, , , , , , , , , , , , , , , , , , ,	~~~~~~~~~~~~~~~~~~~~~~~~~~~~~~~~~~~~~~
0 —	Dec-2	21 Jan-2	2 Feb	Mar	Apr	Mav	Jun	Jul	Aug	Sep (	Dct N	lov
Legend	Dec-21	Jan-22	Feb-22	Mar-22	Apr-22	May-22	Jun-22	Jul-22	Aug-22	Sep-22	Oct-22	Nov-22
Enrollment / Current Report Date	295,041	275,556	275,737	276,152	274,568	268,318	267,784	267,091	265,146	264,876	265,158	263,366
Enrollment/ Initial Report Date	301,092	295,196	284,167	283,534	278,448	271,335	271,745	271,750	269,263	268,976	267,569	263,366
Small Group	10,534	10,761	10,896	10,951	11,207	11,456	11,648	11,777	11,904	11,932	11,892	12,029
Stand Alone Dental	30,227	30,935	30,598	30,339	30,752	31,465	31,659	31,597	31,698	31,692	31,553	33,073
Unsubsidized	45,302	53,751	51,925	50,548	49,837	50,398	50,090	50,068	49,690	49,548	48,835	48,876
Advance Premium Tax Credit Only	29,201	32,540	33,172	33,494	33,516	33,442	33,873	34,171	33,821	33,713	34,016	34,207
ConnectorCare	179,777	147,569	149,146	150,820	149,256	141,557	140,514	139,478	138,033	137,991	138,862	135,181

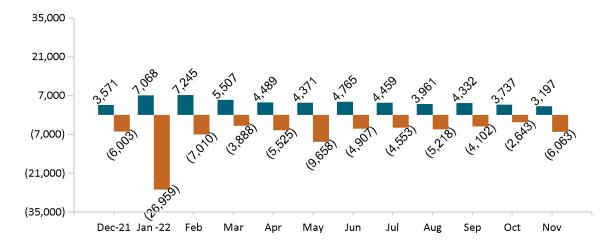
#### Historical Membership in All Health Connector Programs November 2022

Note: Enrollment / initial report date shows a month's total enrollment as of that month. Columns reflect subsequent retroactive changes, often termination for non-payment of premiums.



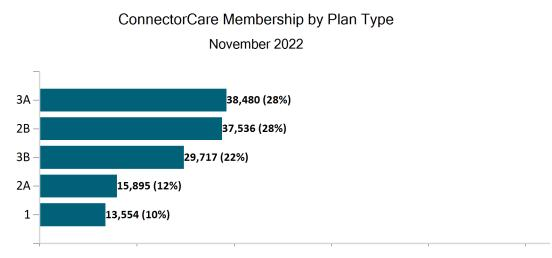


ConnectorCare Membership Monthly Additions and Terminations November 2022

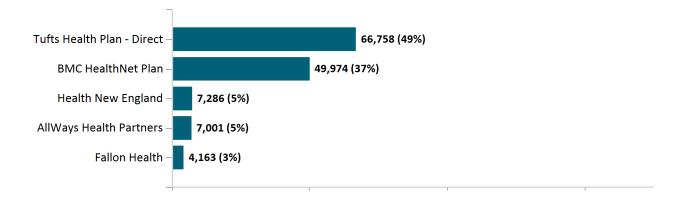


# ConnectorCare



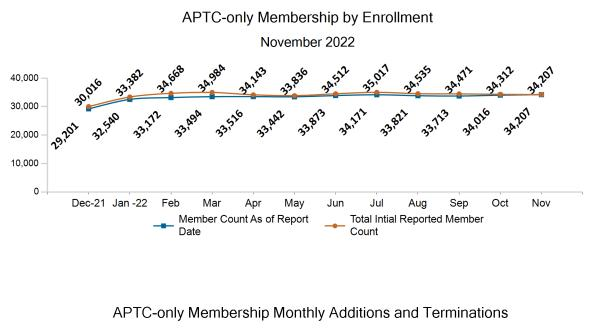


ConnectorCare Membership by Carrier November 2022

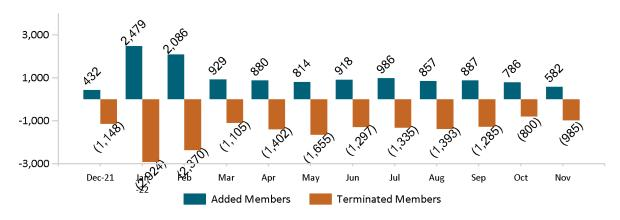




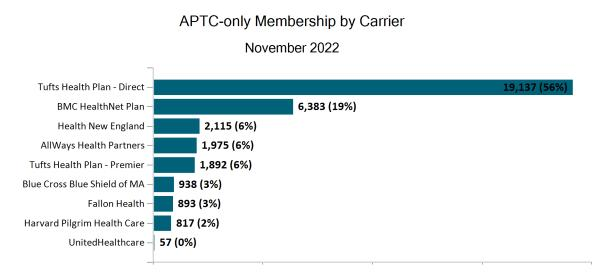
## APTC-only



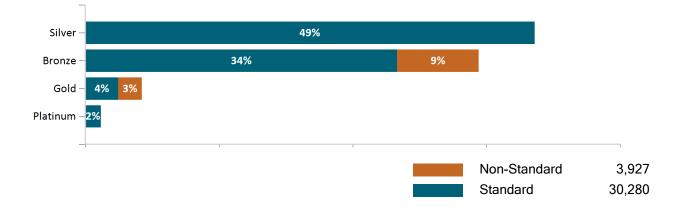
November 2022





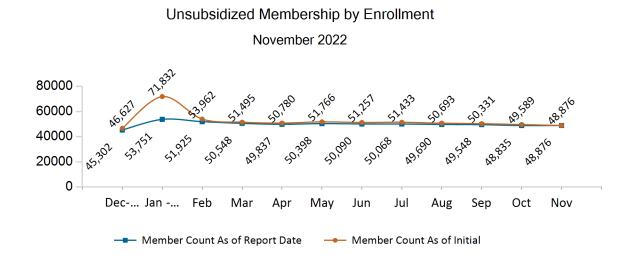


## APTC-only Membership by Metallic Tier and Standardization November 2022





# **Unsubsidized**




#### 3. 1,30 November 2022 3,510 2,500 Ś v 965 500 1,00 (1,500) 1,962 (1.932 (1,960) 1,695 1,605 1.912 CT.TE 1,96 309 2.945 (3,500)3,20 **n** (5,500) (7,500) Oct Dec-21 Jan -22 Feb Mar Apr May Jun Jul Aug Sep Nov Added Members Terminated Members

### Unsubsidized Membership Monthly Additions and Terminations

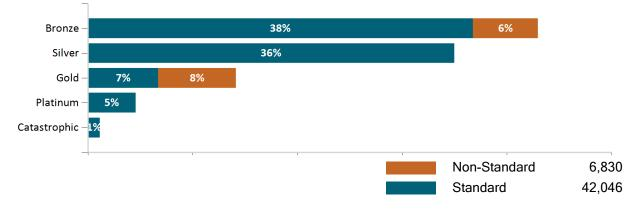


# Unsubsidized Membership by Carrier November 2022 Tufts Health Plan - Direct – 21,891 (45%) Tufts Health Plan - Premier – 6,411 (13%) BMC HealthNet Plan – 5,397 (11%)



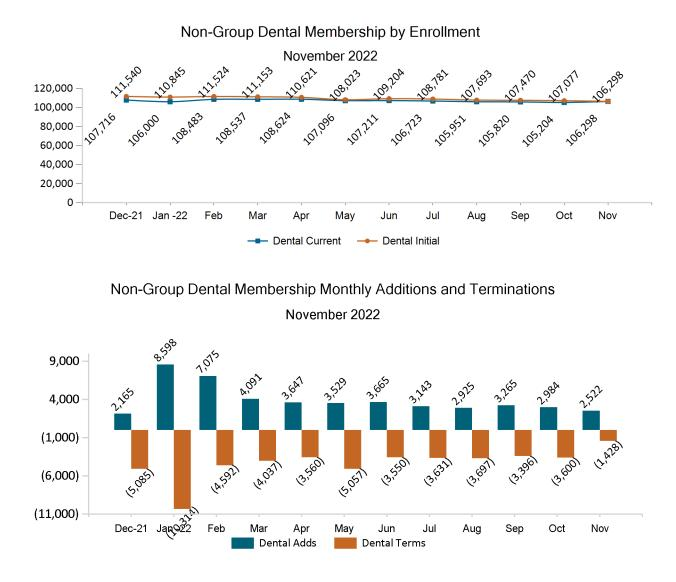
## Unsubsidized Membership by Metallic Tier and Standardization

November 2022

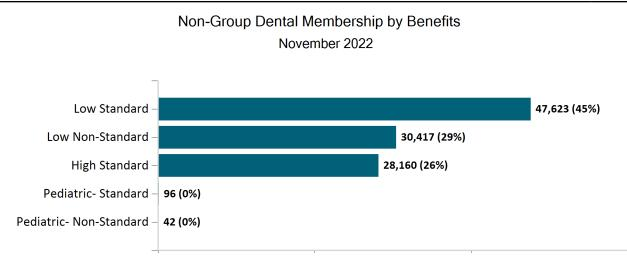




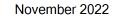
# Non-Group Dental

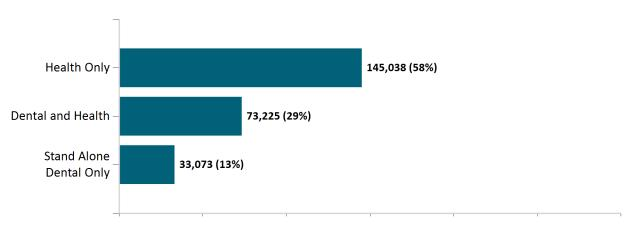


MASSACHUSETTS HEALTH CONNECTOR



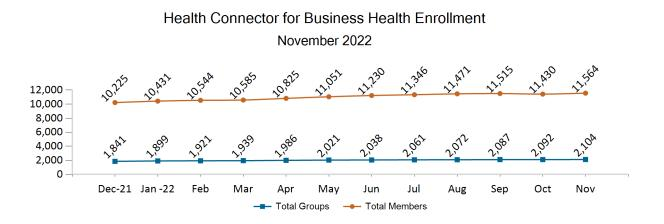
Non-Group Membership by Health and Dental Enrollment



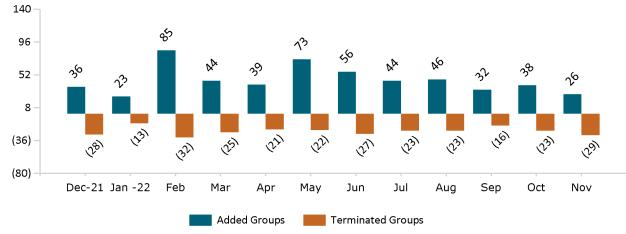




## Health Connector for Business

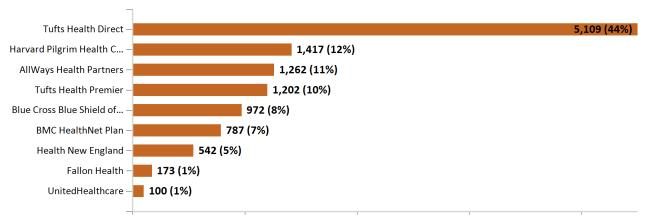


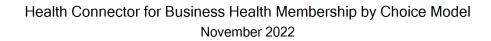
Health Connector for Business Health Membership Monthly Additions and Terminations November 2022

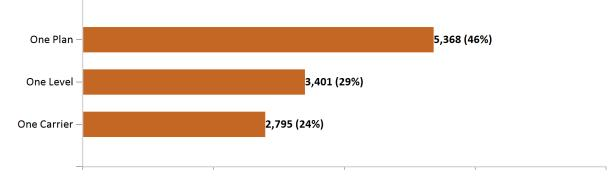




## Health Connector for Business Health Membership by Carrier November 2022

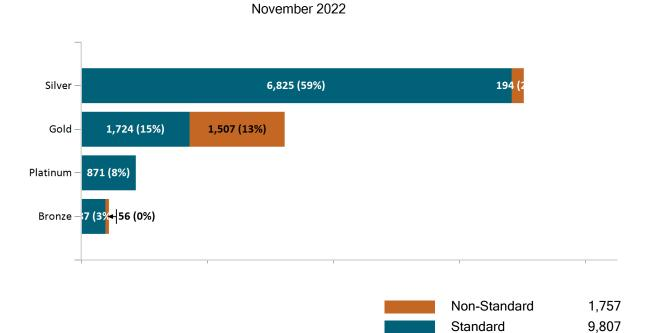






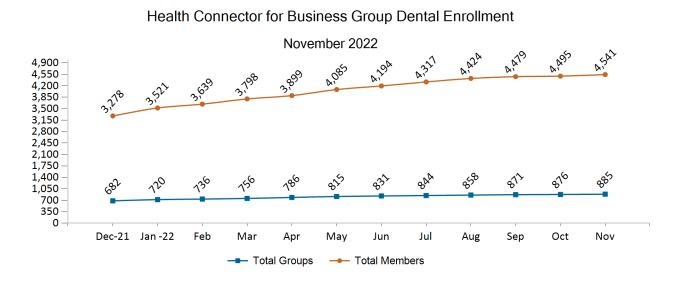


Health Connector for Business Health Membership by Metallic Tier and Standardization





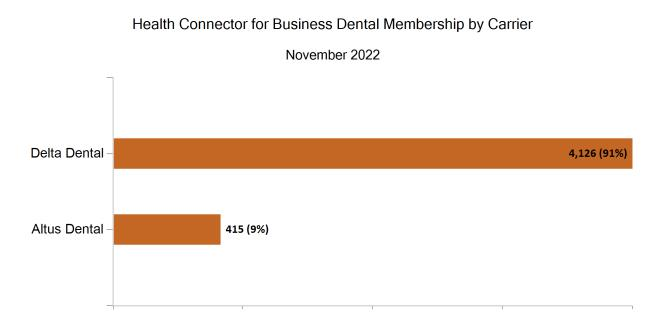
# Health Connector for Business



## Health Connector for Business Dental Group Monthly Additions and Terminations







## Health Connector for Business Dental Membership by Tier

#### November 2022

