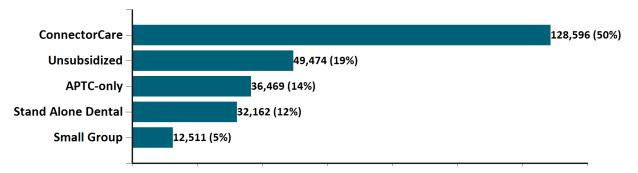


Total Membership in All Health Connector Programs

March 2023

As of 3/2/2023 there are 259,212 members enrolled in Health Connector programs, including 214,539 non-group health plan enrollees



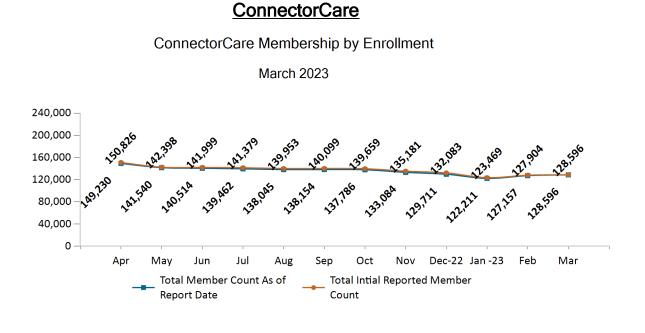
As of 03/02/23, there are **76,485** members with both health and dental coverage. They are not included with the stand alone dental enrollees above to avoid double-counting. Out of **12,511** small group members, **536** are dental only members.

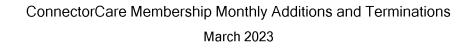
400,000 -		_										
300,000 –	274,4		\$ 10 ¹	267,008	2650	10 ^{4,980}	26A,023	69 ^{,240}	65.21A	8.6 ⁰ 0	, 969 , 969	222
200,000 -												
100,000 —		T										
0 —	Apr	Mav	Jun	Jul	Aug	Sep	Oct	Nov D)ec-22 Ja	an -23	Feb N	1ar
Legend	Apr-22	May-22	Jun-22	Jul-22	Aug-22	Sep-22	Oct-22	Nov-22	Dec-22	Jan-23	Feb-23	Mar-23
Enrollment / Current Report Date	274,489	268,226	267,705	267,008	265,081	264,980	264,023	259,248	255,214	248,629	255,969	259,212
Enrollment/ Initial Report Date	278,448	271,335	271,745	271,750	269,263	268,976	267,569	263,366	260,937	259,008	258,983	259,212
Small Group	11,204	11,455	11,648	11,787	11,917	11,938	11,908	12,041	12,097	12,223	12,267	12,511
Stand Alone Dental	30,685	31,380	31,565	31,501	31,583	31,542	31,567	32,302	32,191	31,544	31,523	32,162
Unsubsidized	49,848	50,407	50,096	50,077	49,696	49,576	49,063	48,215	47,460	47,568	48,667	49,474
Advance Premium Tax Credit Only	33,522	33,444	33,882	34,181	33,840	33,770	33,699	33,606	33,755	35,083	36,355	36,469
ConnectorCare	149,230	141,540	140,514	139,462	138,045	138,154	137,786	133,084	129,711	122,211	127,157	128,596

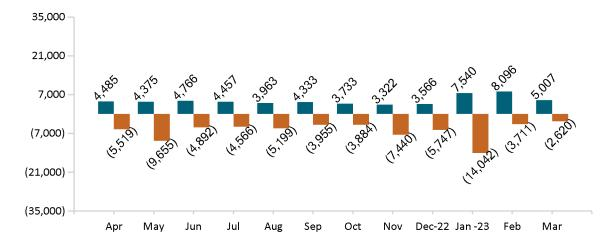
Historical Membership in All Health Connector Programs March 2023

Note: Enrollment / initial report date shows a month's total enrollment as of that month. Columns reflect subsequent retroactive changes, often termination for non-payment of premiums.

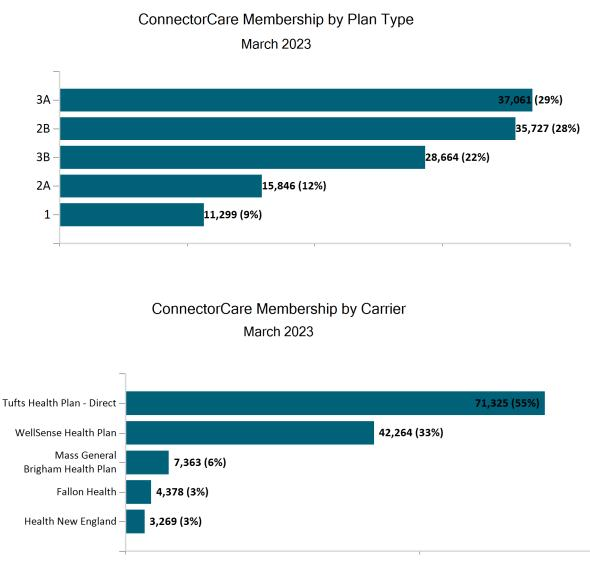












-3,000

Apr

May

Jul

Jun

Aug

Added Members

Sep

Oct

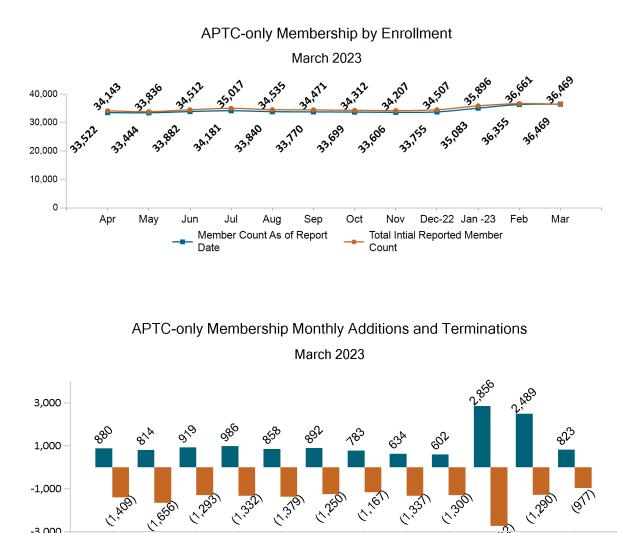
Nov

Terminated Members

Dec-22



APTC-only

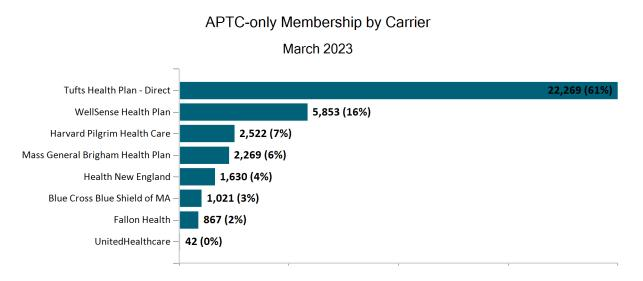


415 -23

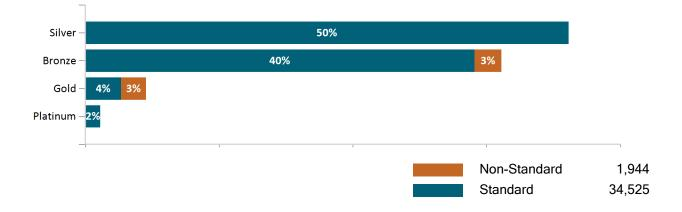
Feb

Mar



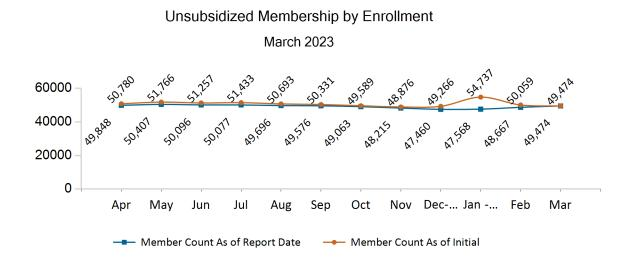


APTC-only Membership by Metallic Tier and Standardization March 2023



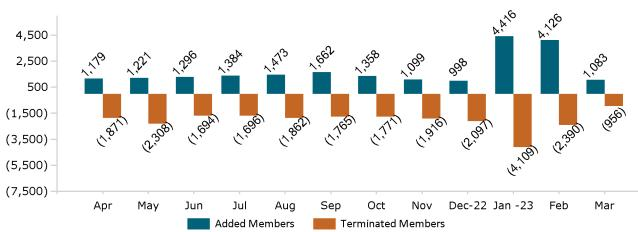


Unsubsidized



Unsubsidized Membership Monthly Additions and Terminations

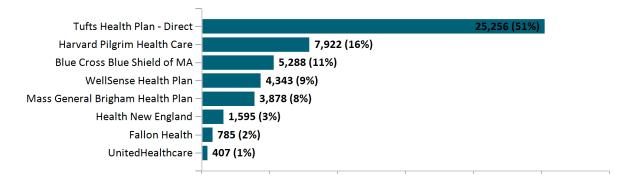
March 2023





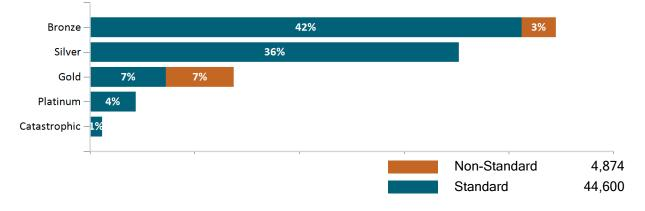
Unsubsidized Membership by Carrier

March 2023



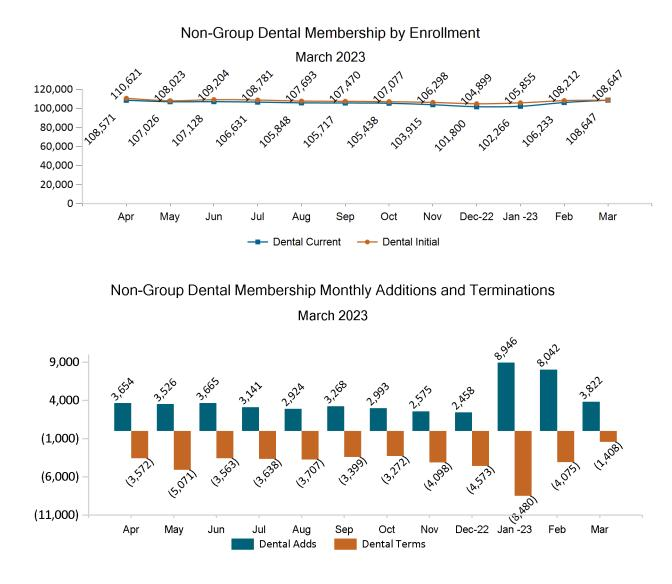
Unsubsidized Membership by Metallic Tier and Standardization

March 2023

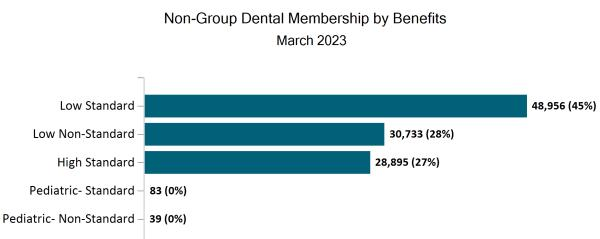




Non-Group Dental

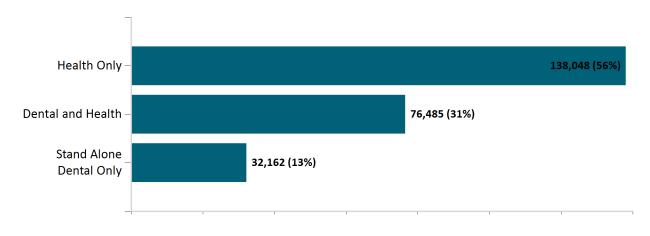






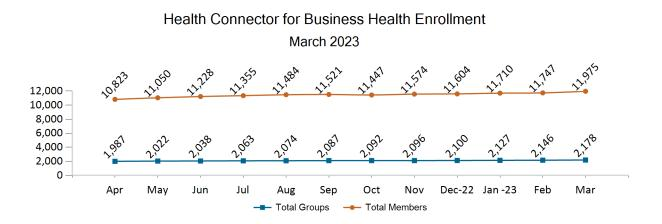
Non-Group Membership by Health and Dental Enrollment







Health Connector for Business



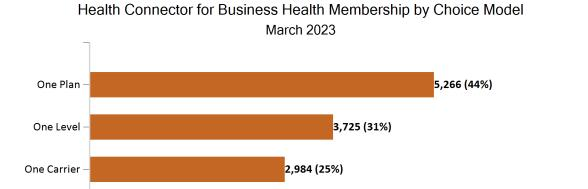
Health Connector for Business Health Membership Monthly Additions and Terminations March 2023



Health Connector Board Report Metrics Report Date : March 2, 2023

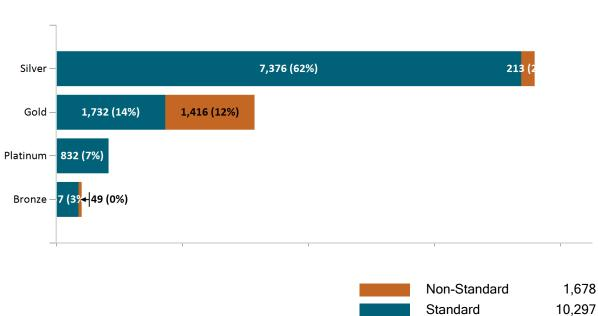


Health Connector for Business Health Membership by Carrier March 2023 Tufts Health Direct -5,358 (45%) Harvard Pilgrim Health Care -1,756 (15%) Mass General Brigham Health Plan – 1,249 (10%) Blue Cross Blue Shield of Massachusetts -1,090 (9%) 867 (7%) Tufts Health Premier -844 (7%) WellSense Health Plan – Health New England – 546 (5%) Fallon Health – **151 (1%)** UnitedHealthcare – **114 (1%)**



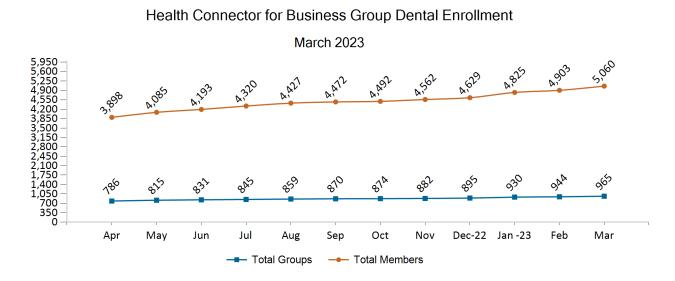


Health Connector for Business Health Membership by Metallic Tier and Standardization

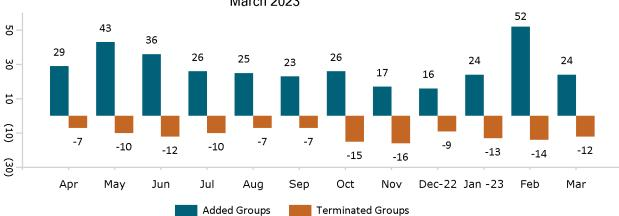




Health Connector for Business

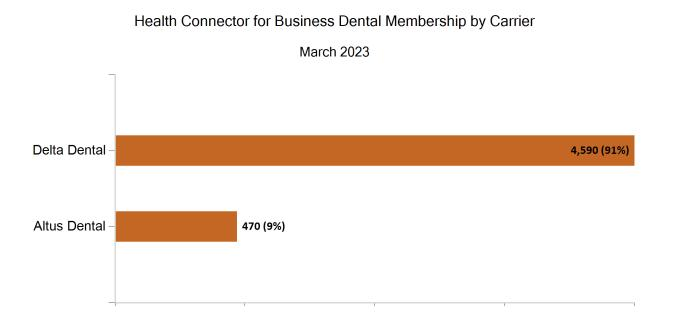


Health Connector for Business Dental Group Monthly Additions and Terminations



March 2023





Health Connector for Business Dental Membership by Tier

March 2023

