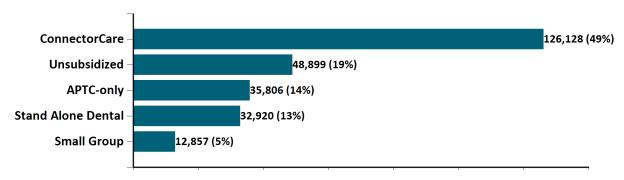
Report Date: April 2, 2023



#### Total Membership in All Health Connector Programs

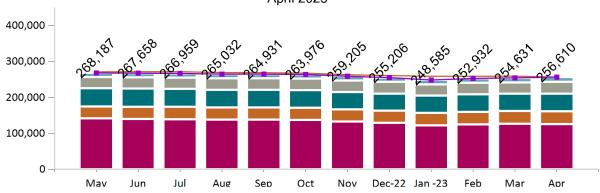
April 2023

As of 4/2/2023 there are 256,610 members enrolled in Health Connector programs, including 210,833 non-group health plan enrollees



As of 04/02/23, there are **75,593** members with both health and dental coverage. They are not included with the stand alone dental enrollees above to avoid double-counting. Out of **12,857** small group members, **563** are dental only members.

## Historical Membership in All Health Connector Programs April 2023



Legend	May-22	Jun-22	Jul-22	Aug-22	Sep-22	Oct-22	Nov-22	Dec-22	Jan-23	Feb-23	Mar-23	Apr-23
Enrollment / Current Report Date	268,187	267,658	266,959	265,032	264,931	263,976	259,205	255,206	248,585	252,932	254,631	256,610
Enrollment/ Initial Report Date	271,335	271,745	271,750	269,263	268,976	267,569	263,366	260,937	259,008	258,983	259,212	256,615
Small Group	11,455	11,648	11,786	11,916	11,937	11,907	12,039	12,096	12,227	12,265	12,478	12,857
Stand Alone Dental	31,375	31,559	31,493	31,576	31,536	31,564	32,295	32,183	31,562	31,780	31,718	32,920
Unsubsidized	50,405	50,097	50,075	49,696	49,574	49,056	48,218	47,463	47,562	48,844	48,089	48,899
Advance Premium Tax Credit Only	33,445	33,876	34,177	33,835	33,767	33,701	33,606	33,760	34,982	35,259	35,714	35,806
ConnectorCare	141,507	140,478	139,428	138,009	138,117	137,748	133,047	129,704	122,252	124,784	126,632	126,128

Note: Enrollment / initial report date shows a month's total enrollment as of that month. Columns reflect subsequent retroactive changes, often termination for non-payment of premiums.

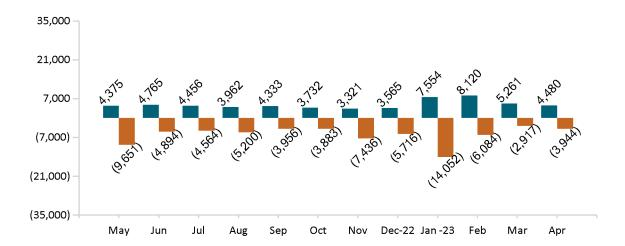


#### **ConnectorCare**

# ConnectorCare Membership by Enrollment April 2023

240,000 200,000 160,000 120,000 80,000 40,000 0 May Aug Dec-22 Jan -23 Mar Apr Total Member Count As of Total Intial Reported Member Report Date Count

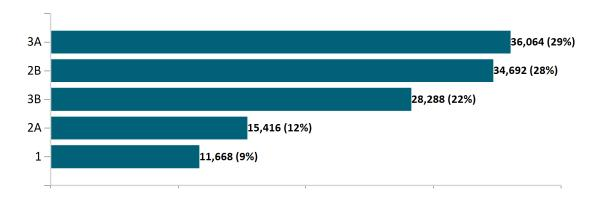
## ConnectorCare Membership Monthly Additions and Terminations April 2023



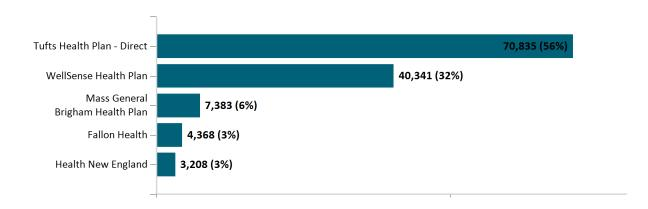
## Health Connector Board Report Metrics Report Date : April 2, 2023



### ConnectorCare Membership by Plan Type April 2023



### ConnectorCare Membership by Carrier April 2023



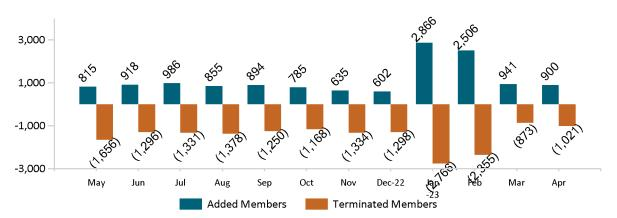


## **APTC-only**

APTC-only Membership by Enrollment

April 2023 40,000 30,000 20,000 10,000 0 May Jun Aug Sep Oct Dec-22 Jan -23 Mar Apr Total Intial Reported Member Member Count As of Report Date Count

## APTC-only Membership Monthly Additions and Terminations April 2023

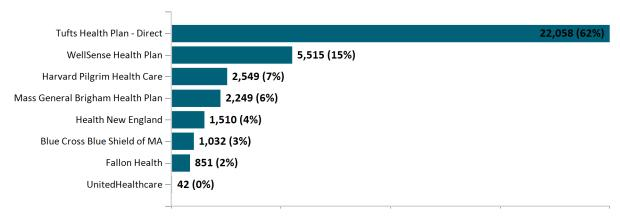


Report Date: April 2, 2023

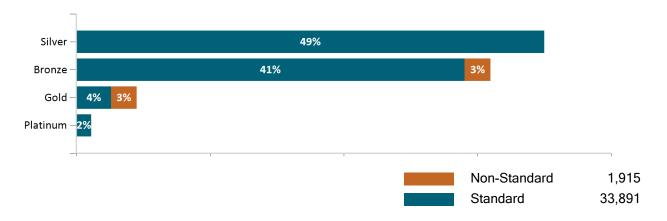


### APTC-only Membership by Carrier

April 2023



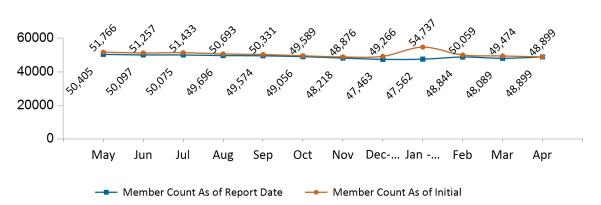
#### APTC-only Membership by Metallic Tier and Standardization April 2023





### **Unsubsidized**

## Unsubsidized Membership by Enrollment April 2023



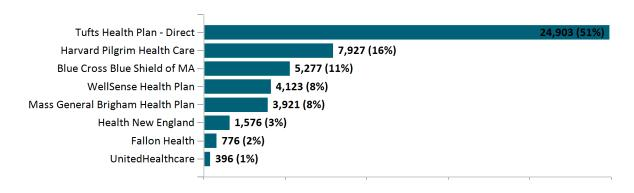
#### Unsubsidized Membership Monthly Additions and Terminations



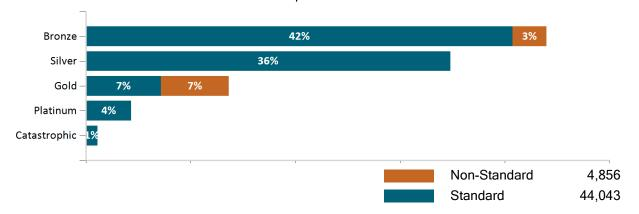
Report Date: April 2, 2023



## Unsubsidized Membership by Carrier April 2023



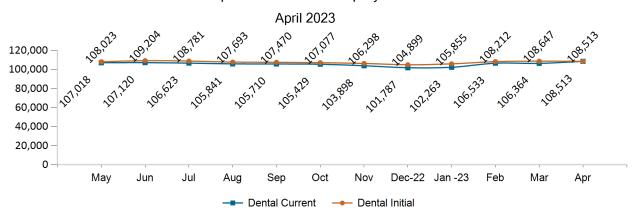
# Unsubsidized Membership by Metallic Tier and Standardization April 2023



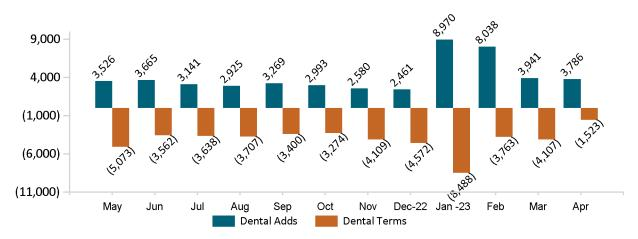


## **Non-Group Dental**

#### Non-Group Dental Membership by Enrollment



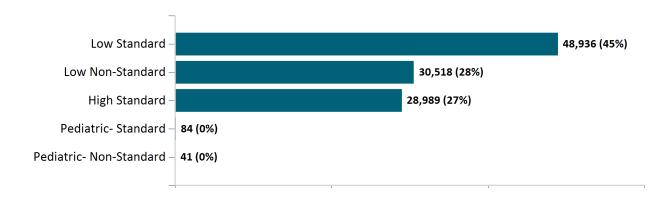
### Non-Group Dental Membership Monthly Additions and Terminations April 2023



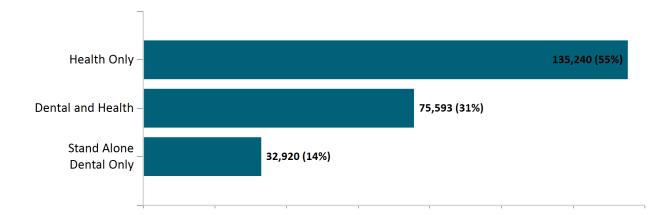
Report Date: April 2, 2023



#### Non-Group Dental Membership by Benefits April 2023



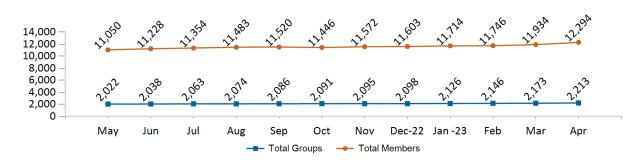
# Non-Group Membership by Health and Dental Enrollment April 2023



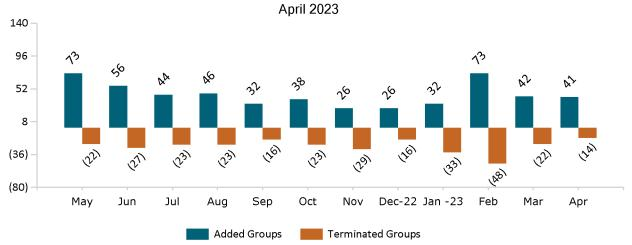


### **Health Connector for Business**

Health Connector for Business Health Enrollment April 2023



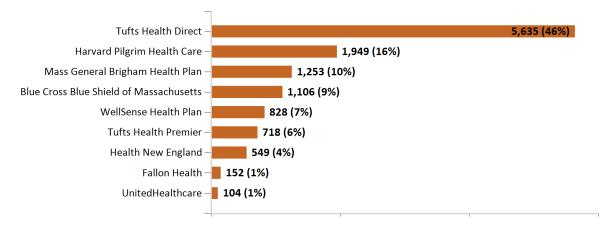
Health Connector for Business Health Membership Monthly Additions and Terminations



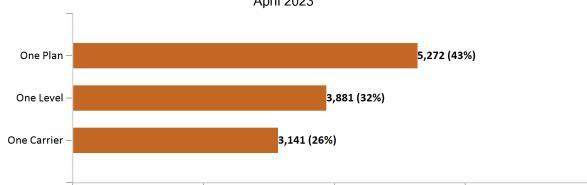
Report Date: April 2, 2023



#### Health Connector for Business Health Membership by Carrier April 2023



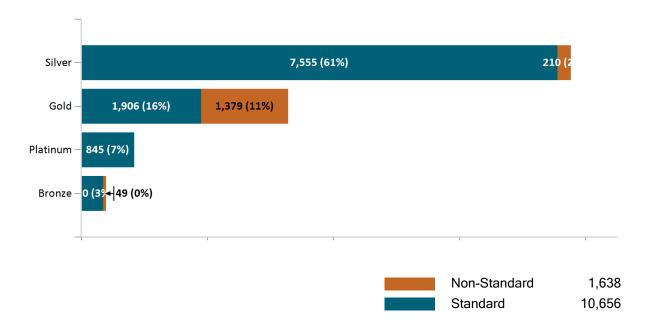
#### Health Connector for Business Health Membership by Choice Model April 2023



## Health Connector Board Report Metrics Report Date: April 2, 2023



Health Connector for Business Health Membership by Metallic Tier and Standardization April 2023





#### **Health Connector for Business**

#### Health Connector for Business Group Dental Enrollment



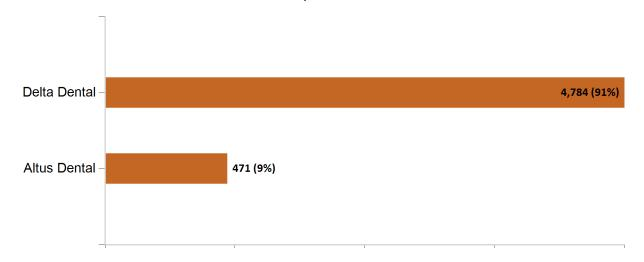
#### Health Connector for Business Dental Group Monthly Additions and Terminations



## Health Connector Board Report Metrics Report Date : April 2, 2023



## Health Connector for Business Dental Membership by Carrier April 2023



## Health Connector for Business Dental Membership by Tier April 2023

