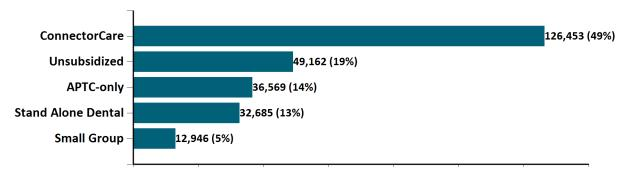


#### Total Membership in All Health Connector Programs

May 2023

As of 5/2/2023 there are 257,815 members enrolled in Health Connector programs, including 212,184 non-group health plan enrollees



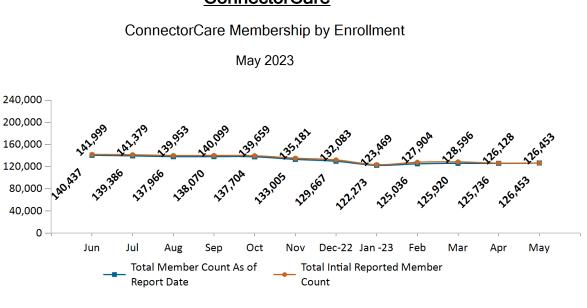
As of 05/02/23, there are **76,115** members with both health and dental coverage. They are not included with the stand alone dental enrollees above to avoid double-counting. Out of **12,946** small group members, **547** are dental only members.

400,000 –												
300,000 —	261,6	V SI	20 <sup>4</sup> ,		163,16	400, 50'	10°,00°	A <sup>C</sup> CCO	63,6A	230 AS	A.ATA 251	, 0, 1, 1, 1, 1, 1, 1, 1, 1, 1, 1, 1, 1, 1,
200,000 -												
100,000 —		Γ										
0 —												
	Jur	lu Jul	Aug	Sep	Oct	Nov	Dec-22	Jan -23	Feb	Mar ,	Apr N	1av
Legend	Jun-22	Jul-22	Aug-22	Sep-22	Oct-22	Nov-22	Dec-22	Jan-23	Feb-23	Mar-23	Apr-23	May-23
Enrollment / Current Report Date	267,621	266,922	264,989	264,882	263,926	259,151	255,133	248,539	253,164	253,816	254,474	257,815
Enrollment/ Initial Report Date	271,745	271,750	269,263	268,976	267,569	263,366	260,937	259,008	258,983	259,212	256,615	257,815
Small Group	11,648	11,786	11,916	11,937	11,907	12,033	12,075	12,195	12,228	12,452	12,803	12,946
Stand Alone Dental	31,565	31,501	31,578	31,538	31,564	32,299	32,184	31,554	31,716	31,797	32,370	32,685
Unsubsidized	50,099	50,075	49,697	49,576	49,055	48,219	47,459	47,554	48,878	48,327	47,986	49,162
Advance Premium Tax Credit Only	33,872	34,174	33,832	33,761	33,696	33,595	33,748	34,963	35,306	35,320	35,579	36,569
ConnectorCare	140,437	139,386	137,966	138,070	137,704	133,005	129,667	122,273	125,036	125,920	125,736	126,453

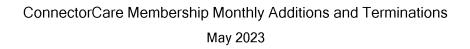
Historical Membership in All Health Connector Programs May 2023

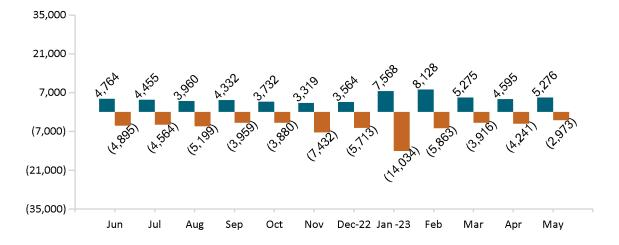
Note: Enrollment / initial report date shows a month's total enrollment as of that month. Columns reflect subsequent retroactive changes, often termination for non-payment of premiums.



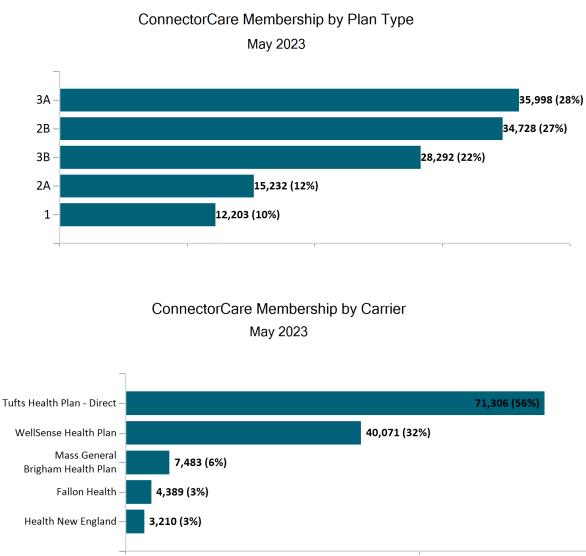


### **ConnectorCare**



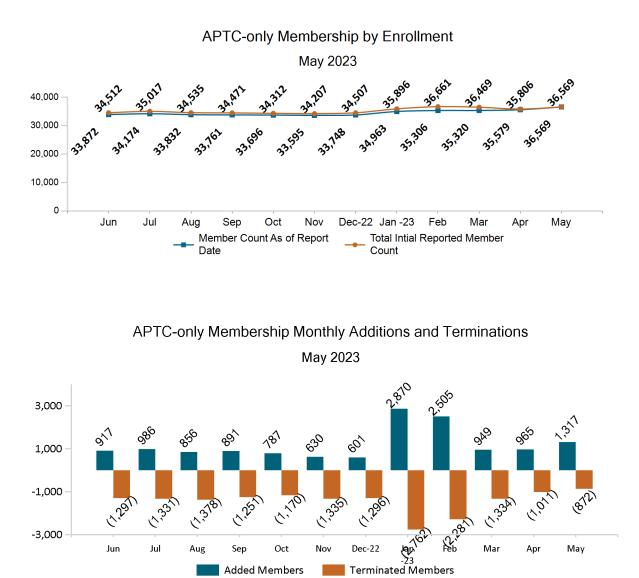




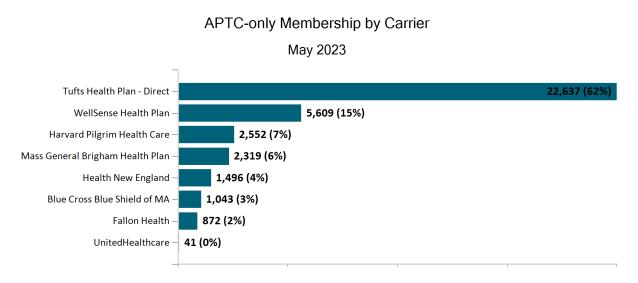




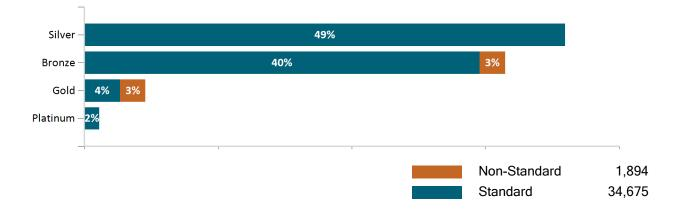
# APTC-only





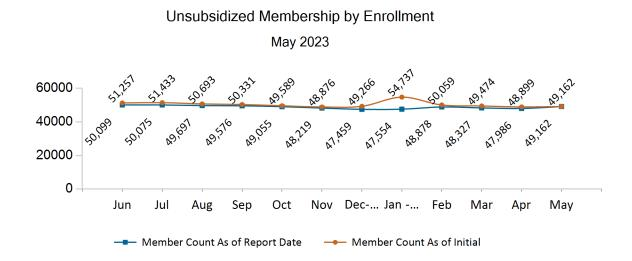


## APTC-only Membership by Metallic Tier and Standardization May 2023



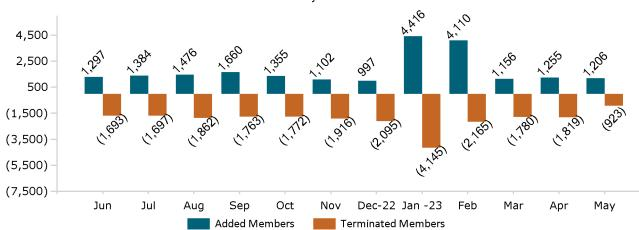


# **Unsubsidized**



#### Unsubsidized Membership Monthly Additions and Terminations

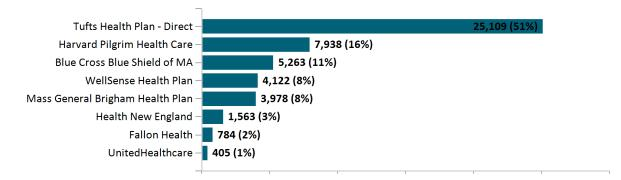
May 2023





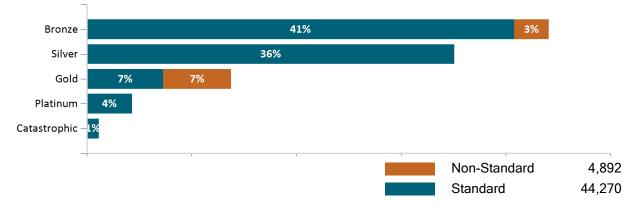
## Unsubsidized Membership by Carrier

May 2023



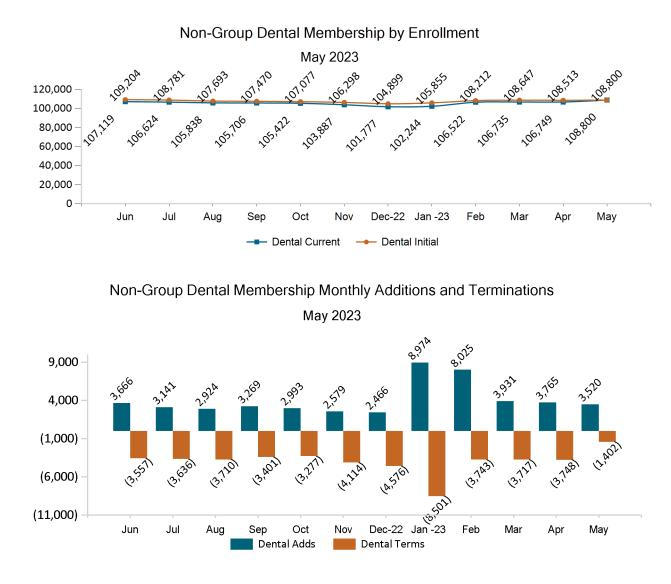
#### Unsubsidized Membership by Metallic Tier and Standardization

May 2023

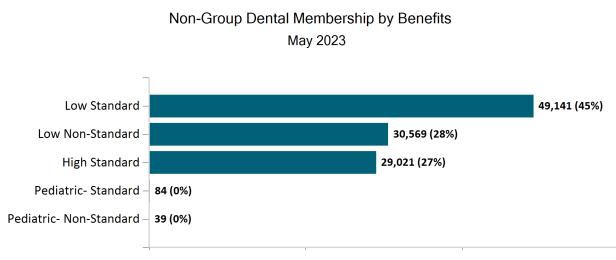




# Non-Group Dental

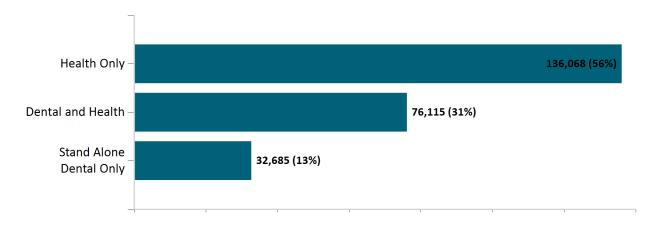






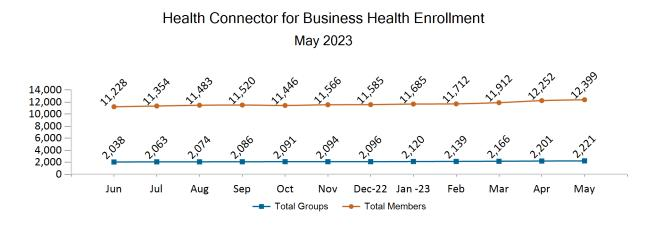
Non-Group Membership by Health and Dental Enrollment

May 2023

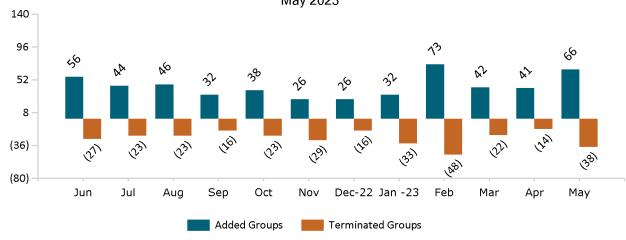




# Health Connector for Business

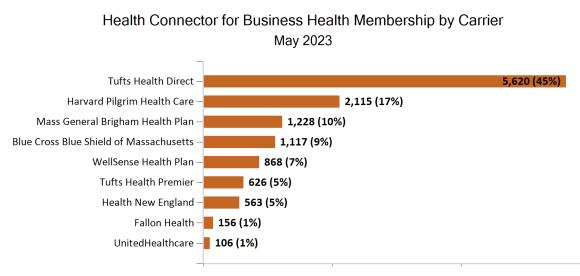



Health Connector for Business Health Membership Monthly Additions and Terminations May 2023

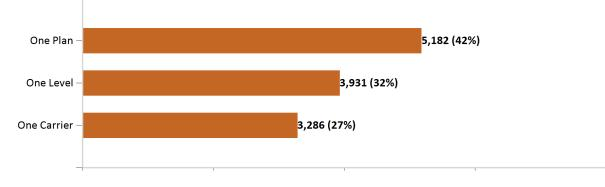


#### Health Connector Board Report Metrics Report Date : May 2, 2023



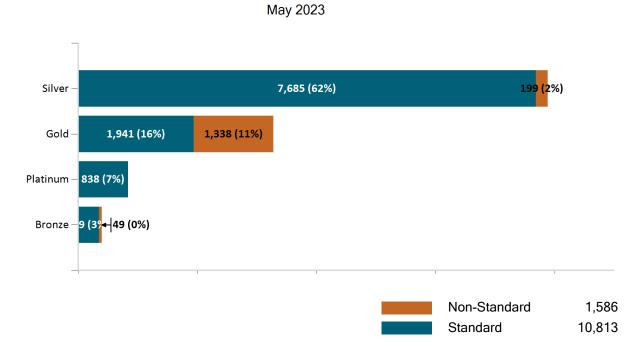






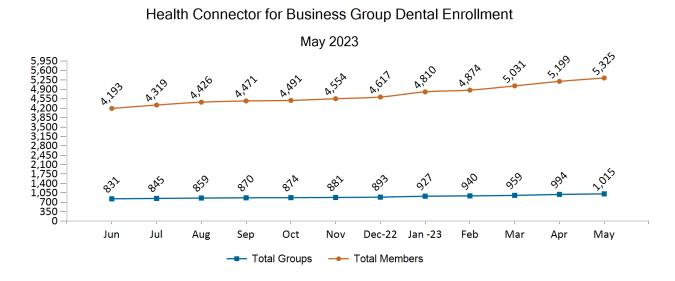


Health Connector for Business Health Membership by Metallic Tier and Standardization

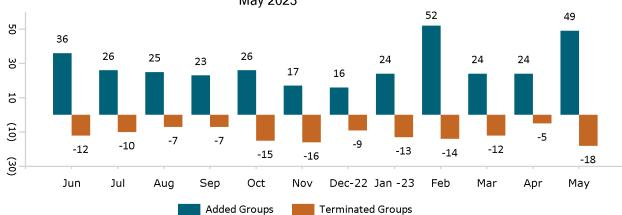




# Health Connector for Business

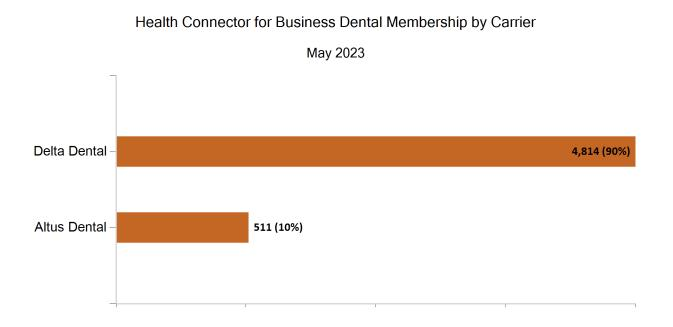


### Health Connector for Business Dental Group Monthly Additions and Terminations



May 2023





### Health Connector for Business Dental Membership by Tier

#### May 2023

