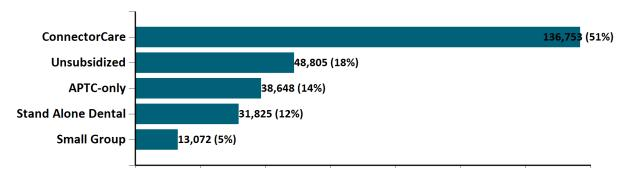
Report Date: July 2, 2023



Total Membership in All Health Connector Programs

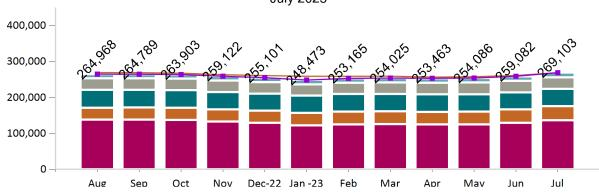
July 2023

As of 7/2/2023 there are 269,103 members enrolled in Health Connector programs, including 224,206 non-group health plan enrollees



As of 07/02/23, there are **80,280** members with both health and dental coverage. They are not included with the stand alone dental enrollees above to avoid double-counting. Out of **13,072** small group members, **551** are dental only members.

Historical Membership in All Health Connector Programs July 2023



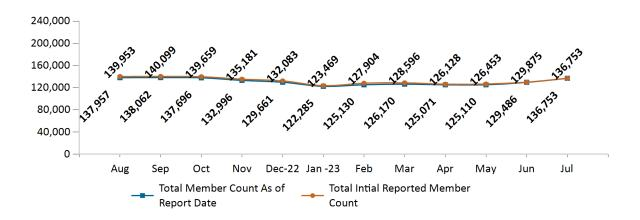
Legend	Aug-22	Sep-22	Oct-22	Nov-22	Dec-22	Jan-23	Feb-23	Mar-23	Apr-23	May-23	Jun-23	Jul-23
Enrollment / Current Report Date	264,968	264,789	263,903	259,122	255,101	248,473	253,165	254,025	253,463	254,086	259,082	269,103
Enrollment/ Initial Report Date	269,263	268,976	267,569	263,366	260,937	259,008	258,983	259,212	256,615	257,815	261,111	269,104
Small Group	11,913	11,866	11,903	12,023	12,060	12,160	12,177	12,383	12,682	12,791	12,962	13,072
Stand Alone Dental	31,567	31,526	31,552	32,284	32,169	31,532	31,668	31,713	32,418	32,322	31,884	31,825
Unsubsidized	49,699	49,581	49,056	48,220	47,462	47,547	48,874	48,384	48,169	48,063	47,670	48,805
Advance Premium Tax Credit Only	33,832	33,754	33,696	33,599	33,749	34,949	35,316	35,375	35,123	35,800	37,080	38,648
ConnectorCare	137,957	138,062	137,696	132,996	129,661	122,285	125,130	126,170	125,071	125,110	129,486	136,753

Note: Enrollment / initial report date shows a month's total enrollment as of that month. Columns reflect subsequent retroactive changes, often termination for non-payment of premiums.

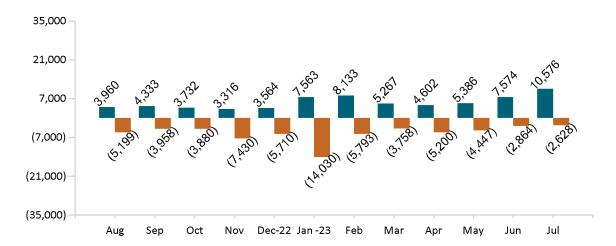


ConnectorCare

ConnectorCare Membership by Enrollment July 2023



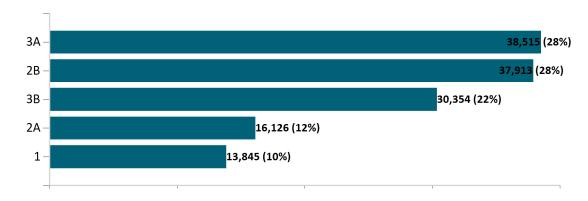
ConnectorCare Membership Monthly Additions and Terminations July 2023



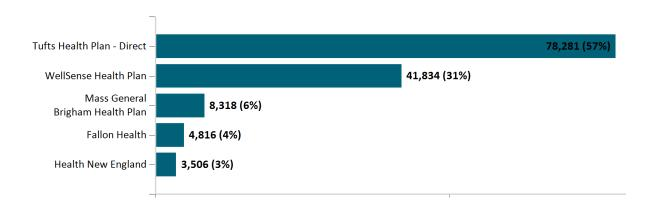
Health Connector Board Report Metrics Report Date : July 2, 2023



ConnectorCare Membership by Plan Type July 2023



ConnectorCare Membership by Carrier July 2023





APTC-only

APTC-only Membership by Enrollment



APTC-only Membership Monthly Additions and Terminations

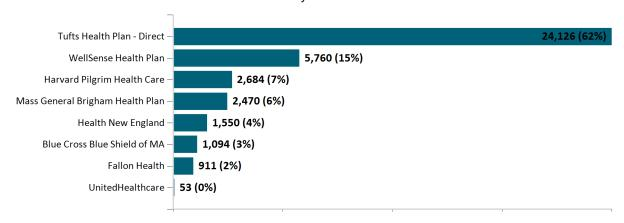


Report Date: July 2, 2023

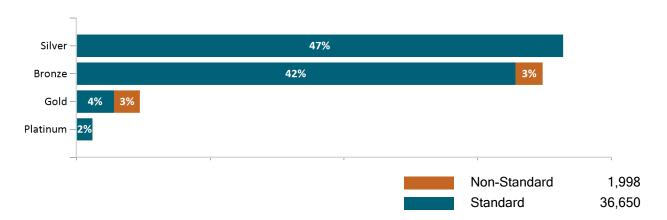


APTC-only Membership by Carrier

July 2023



APTC-only Membership by Metallic Tier and Standardization July 2023

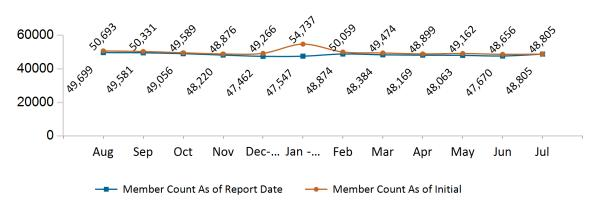




Unsubsidized

Unsubsidized Membership by Enrollment

July 2023



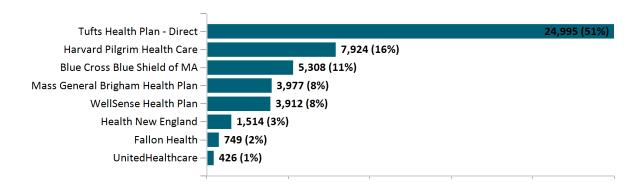
Unsubsidized Membership Monthly Additions and Terminations



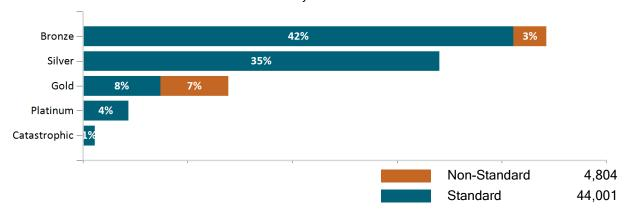
Report Date: July 2, 2023



Unsubsidized Membership by Carrier July 2023



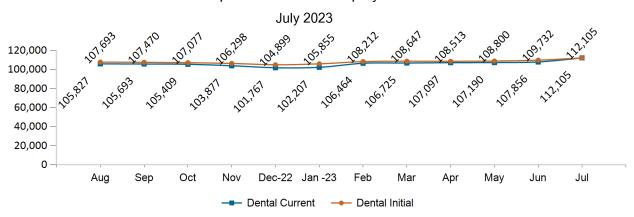
Unsubsidized Membership by Metallic Tier and Standardization July 2023



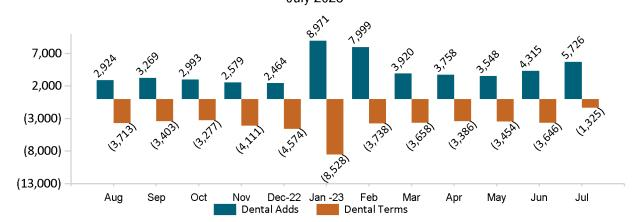


Non-Group Dental

Non-Group Dental Membership by Enrollment



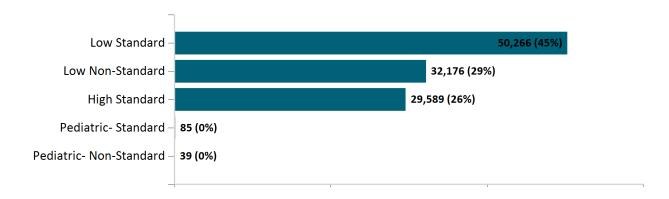
Non-Group Dental Membership Monthly Additions and Terminations July 2023



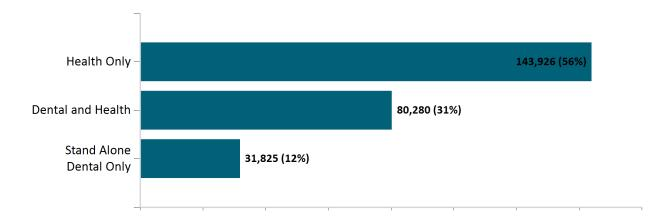
Report Date: July 2, 2023



Non-Group Dental Membership by Benefits July 2023



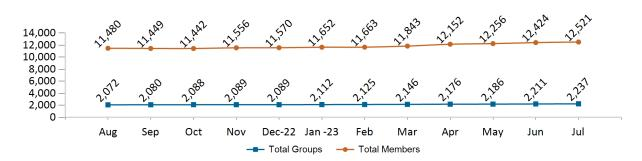
Non-Group Membership by Health and Dental Enrollment July 2023





Health Connector for Business

Health Connector for Business Health Enrollment July 2023



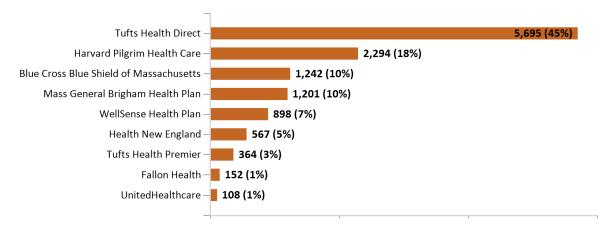
Health Connector for Business Health Membership Monthly Additions and Terminations



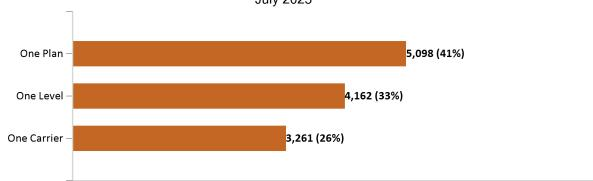
Report Date: July 2, 2023



Health Connector for Business Health Membership by Carrier July 2023



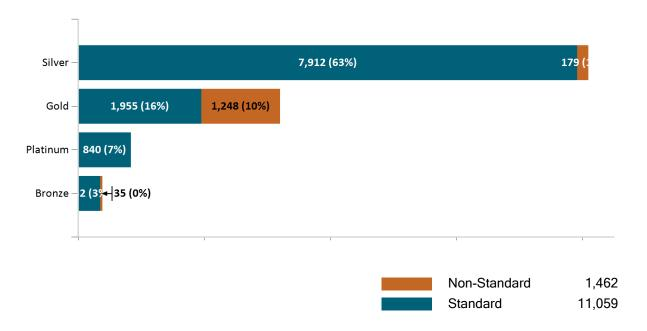
Health Connector for Business Health Membership by Choice Model July 2023



Health Connector Board Report Metrics Report Date: July 2, 2023



Health Connector for Business Health Membership by Metallic Tier and Standardization July 2023





Health Connector for Business

Health Connector for Business Group Dental Enrollment



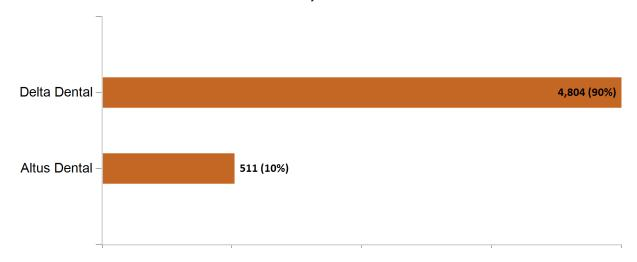
Health Connector for Business Dental Group Monthly Additions and Terminations



Health Connector Board Report Metrics Report Date : July 2, 2023



Health Connector for Business Dental Membership by Carrier July 2023



Health Connector for Business Dental Membership by Tier July 2023

