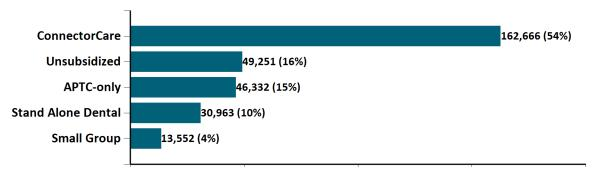


#### Total Membership in All Health Connector Programs

December 2023

As of 12/2/2023 there are 302,764 members enrolled in Health Connector programs, including 258,249 non-group health plan enrollees



As of 12/02/23, there are **89,988** members with both health and dental coverage. They are not included with the stand alone dental enrollees above to avoid double-counting. Out of **13,552** small group members, **578** are dental only members.

400,000 -							Λ	N	1	<i>o</i> n	× × • •	16A
300,000 –	A0,	63 63 6	in sol		254,40	258,0A2	160,091	1 <sup>4,20</sup>	BL P	80 <sup>27</sup> 0	م <sup>ر ب</sup> ه	
200,000 –												
100,000 —												
0 —					1				1			1
	Jan -	23 Feb	Mar	Apr	Mav	Jun	Jul	Aug	Sep	Oct N	Nov De	c-23
Legend	Jan-23	Feb-23	Mar-23	Apr-23	May-23	Jun-23	Jul-23	Aug-23	Sep-23	Oct-23	Nov-23	Dec-23
Enrollment / Current Report Date	248,363	253,053	253,893	253,323	254,140	258,042	266,097	274,204	282,877	288,230	294,549	302,764
Enrollment/ Initial Report Date	259,008	258,983	259,212	256,615	257,815	261,111	269,104	276,671	272,563	292,468	296,774	289,212
Small Group	12,152	12,185	12,395	12,695	12,799	12,968	13,058	13,210	13,212	13,360	13,438	13,552
Stand Alone Dental	31,491	31,611	31,629	32,313	32,152	31,832	31,225	30,590	30,318	30,367	30,546	30,963
Unsubsidized	47,532	48,859	48,371	48,166	48,080	47,891	48,285	48,739	49,014	49,076	48,527	49,251
Advance Premium Tax Credit Only	34,935	35,304	35,368	35,105	35,848	36,716	38,106	39,499	40,721	42,325	44,618	46,332

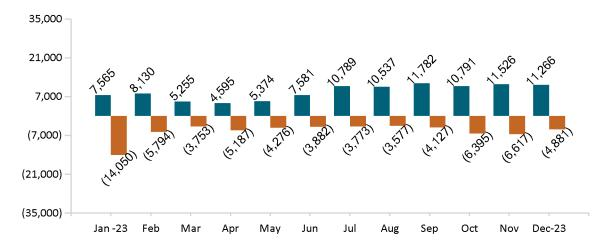
#### Historical Membership in All Health Connector Programs December 2023

Note: Enrollment / initial report date shows a month's total enrollment as of that month. Columns reflect subsequent retroactive changes, often termination for non-payment of premiums.

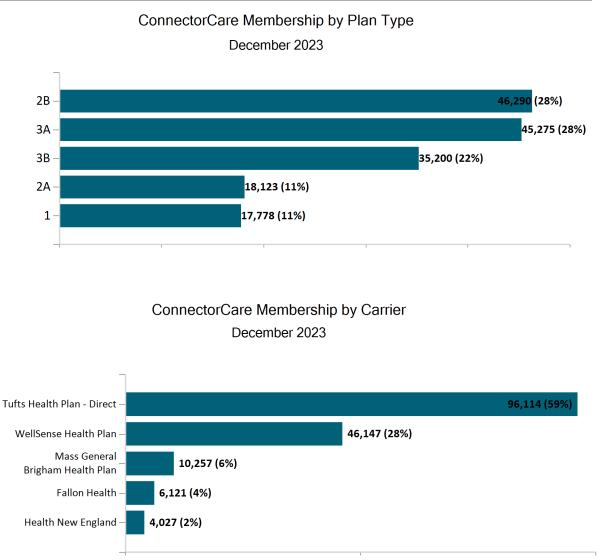


#### ConnectorCare ConnectorCare Membership by Enrollment December 2023 240,000 200,000 36,1 160,000 162,660 157,420 153,102 149,612 142,166 120,000 135,423 128,635 125,261 125,04 80,000 40,000 0 Jan -23 Feb Jul Oct Nov Dec-23 Mar Apr May Jun Aug Sep Total Member Count As of Total Intial Reported Member Report Date Count



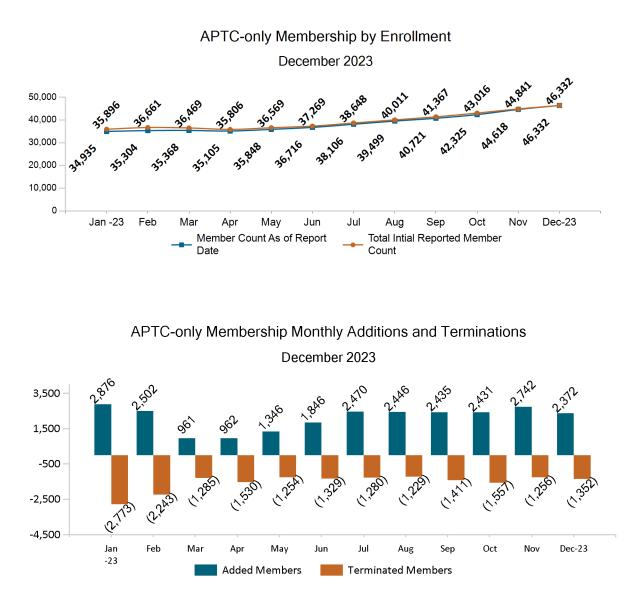




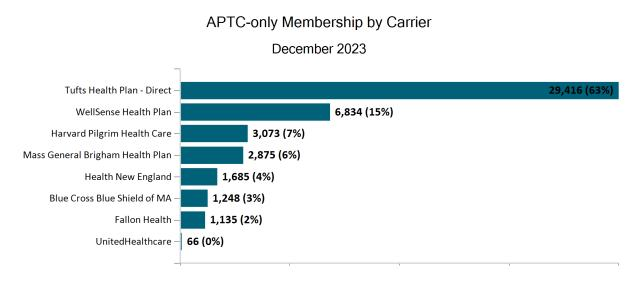




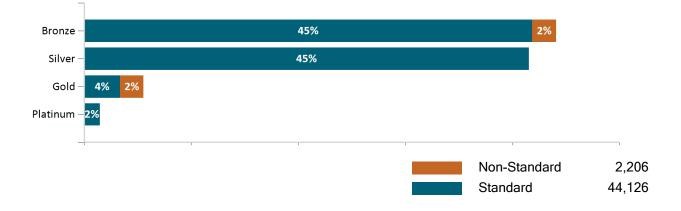
# APTC-only





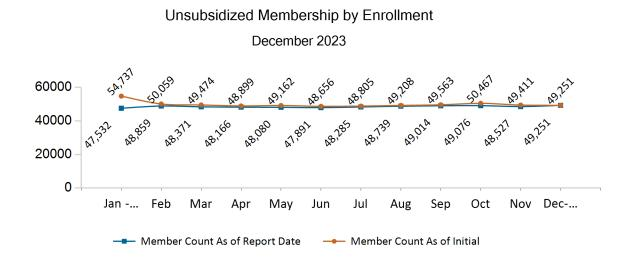


### APTC-only Membership by Metallic Tier and Standardization December 2023



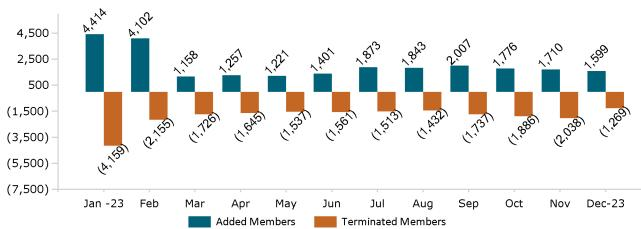


# **Unsubsidized**



### Unsubsidized Membership Monthly Additions and Terminations

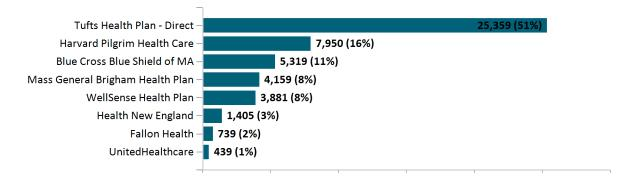
December 2023





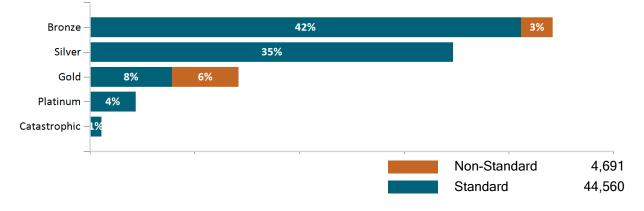
### Unsubsidized Membership by Carrier

December 2023



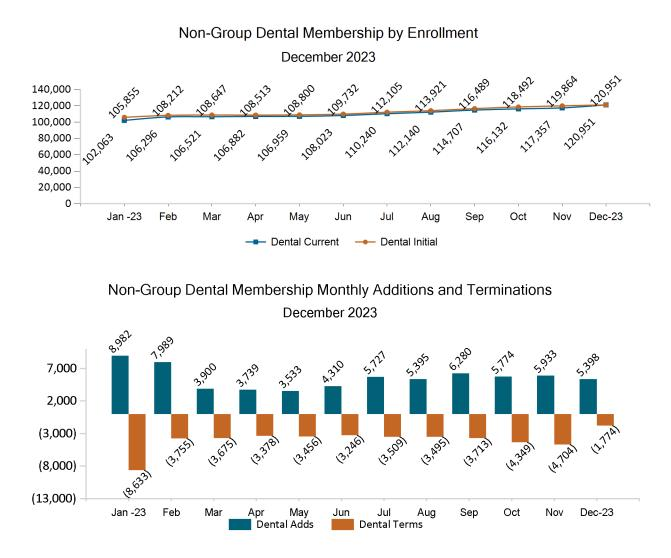
#### Unsubsidized Membership by Metallic Tier and Standardization

December 2023

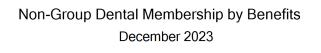


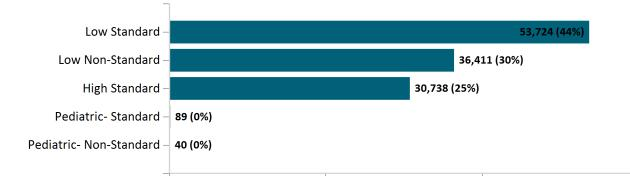


# Non-Group Dental

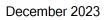


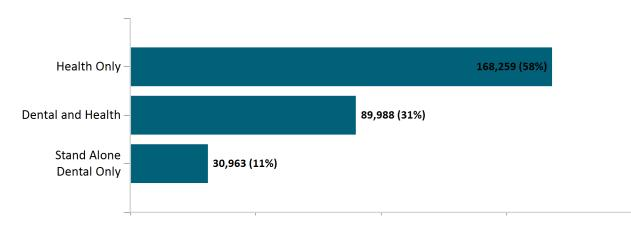






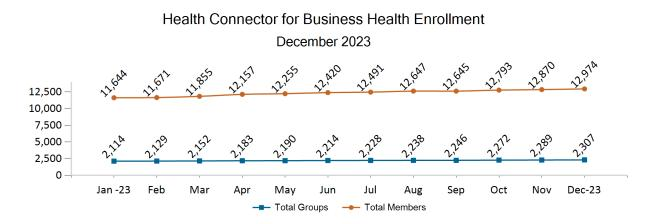
Non-Group Membership by Health and Dental Enrollment



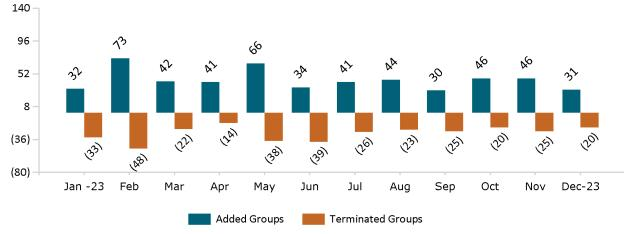




### Health Connector for Business

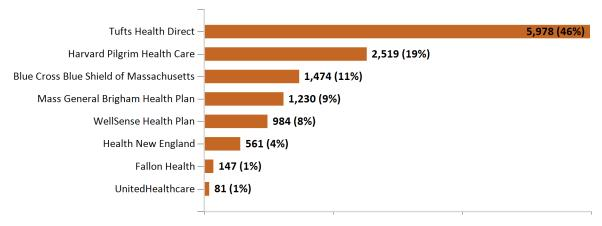


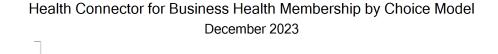
Health Connector for Business Health Membership Monthly Additions and Terminations December 2023

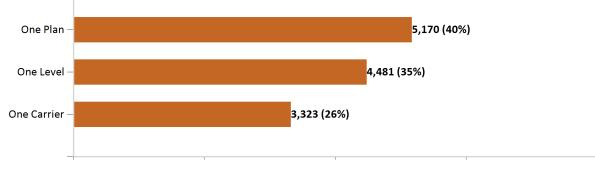




### Health Connector for Business Health Membership by Carrier December 2023

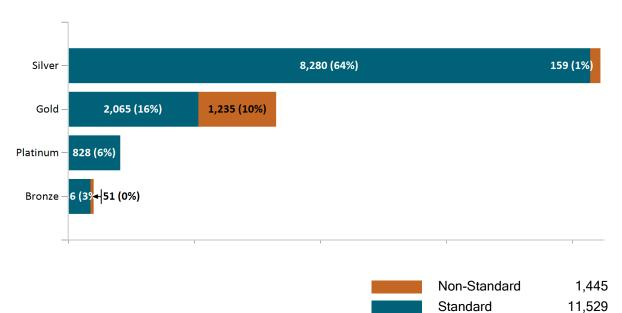


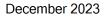






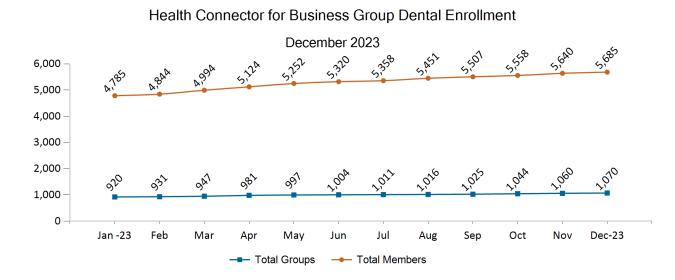
Health Connector for Business Health Membership by Metallic Tier and Standardization







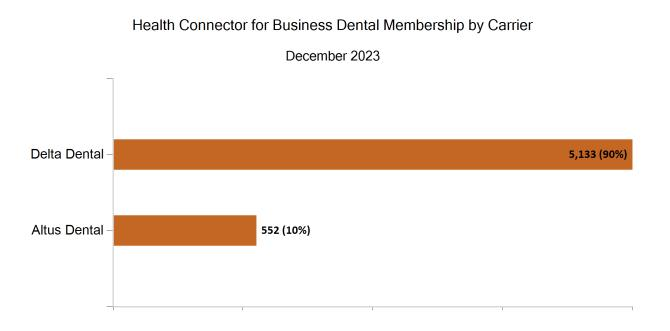
# Health Connector for Business



### Health Connector for Business Dental Group Monthly Additions and Terminations







### Health Connector for Business Dental Membership by Tier

#### December 2023

