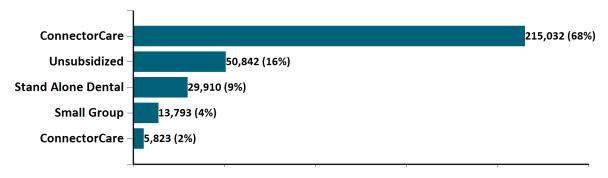
Report Date: January 2, 2024



Total Membership in All Health Connector Programs

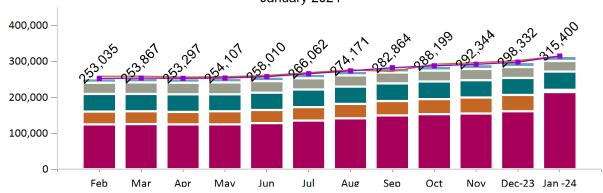
January 2024

As of 1/2/2024 there are 315,400 members enrolled in Health Connector programs, including 271,697 non-group health plan enrollees



As of 01/02/24, there are **96,988** members with both health and dental coverage. They are not included with the stand alone dental enrollees above to avoid double-counting. Out of **13,793** small group members, **635** are dental only members.

Historical Membership in All Health Connector Programs January 2024



Legend	Feb-23	Mar-23	Apr-23	May-23	Jun-23	Jul-23	Aug-23	Sep-23	Oct-23	Nov-23	Dec-23	Jan-24
Enrollment / Current Report Date	253,035	253,867	253,297	254,107	258,010	266,062	274,171	282,864	288,199	292,344	298,332	315,400
Enrollment/ Initial Report Date	258,983	259,212	256,615	257,815	261,111	269,104	276,671	272,563	292,468	296,774	302,766	315,400
Small Group	12,182	12,391	12,693	12,798	12,967	13,060	13,211	13,218	13,342	13,424	13,584	13,793
Stand Alone Dental	31,589	31,606	32,286	32,126	31,808	31,197	30,560	30,285	30,312	30,695	30,114	29,910
Unsubsidized	48,857	48,368	48,164	48,076	47,887	48,281	48,737	49,005	49,079	48,549	47,635	50,842
Advance Premium Tax Credit Only	35,309	35,370	35,110	35,848	36,715	38,106	39,500	40,731	42,329	43,958	45,787	5,823
ConnectorCare	125,098	126,132	125,044	125,259	128,633	135,418	142,163	149,625	153,137	155,718	161,212	215,032

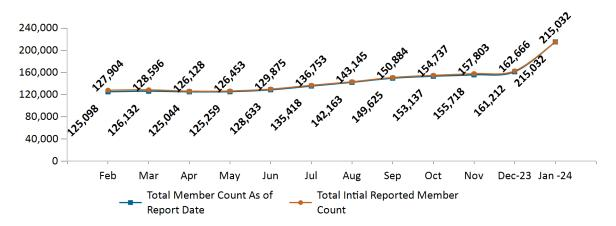
Note: Enrollment / initial report date shows a month's total enrollment as of that month. Columns reflect subsequent retroactive changes, often termination for non-payment of premiums.



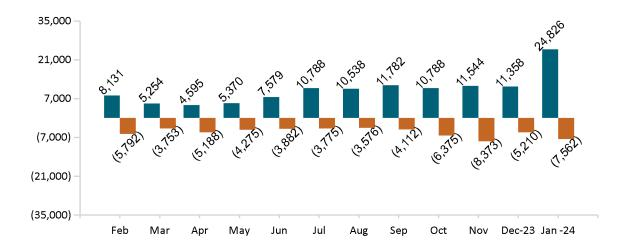
ConnectorCare

ConnectorCare Membership by Enrollment

January 2024



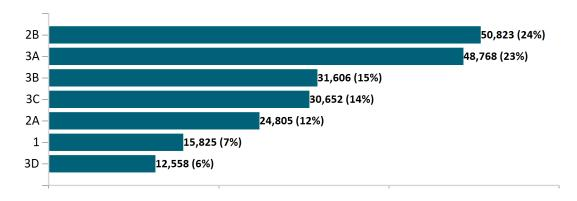
ConnectorCare Membership Monthly Additions and Terminations January 2024



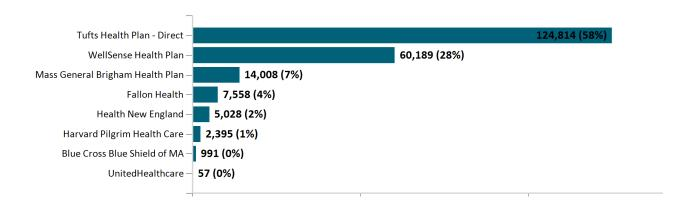
Report Date: January 2, 2024



ConnectorCare Membership by Plan Type January 2024



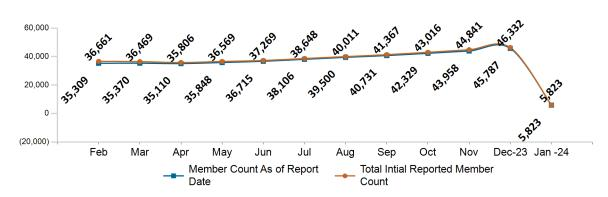
ConnectorCare Membership by Carrier January 2024



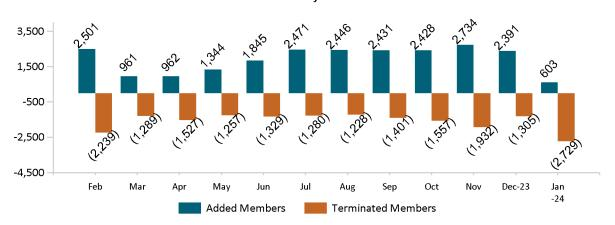


APTC-only

APTC-only Membership by Enrollment January 2024



APTC-only Membership Monthly Additions and Terminations January 2024

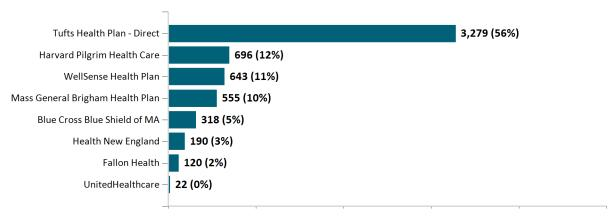


Report Date: January 2, 2024

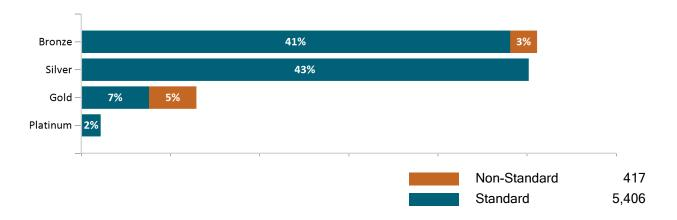


APTC-only Membership by Carrier

January 2024



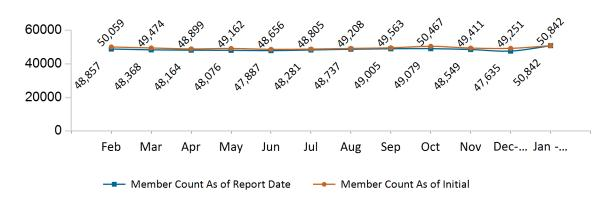
APTC-only Membership by Metallic Tier and Standardization January 2024



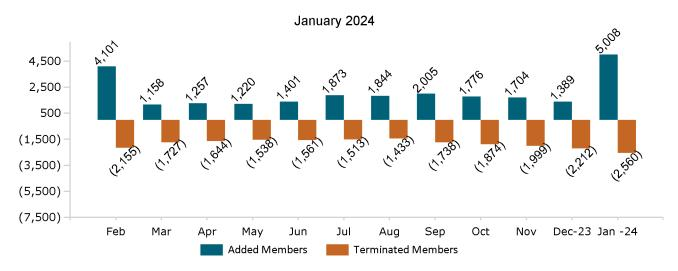


Unsubsidized

Unsubsidized Membership by Enrollment January 2024



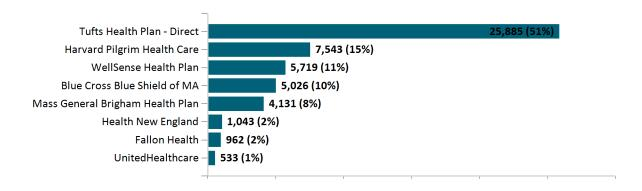
Unsubsidized Membership Monthly Additions and Terminations



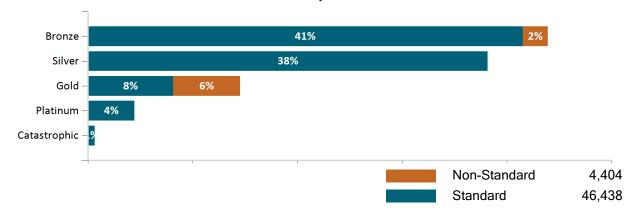
Report Date: January 2, 2024



Unsubsidized Membership by Carrier January 2024



Unsubsidized Membership by Metallic Tier and Standardization January 2024



Report Date: January 2, 2024

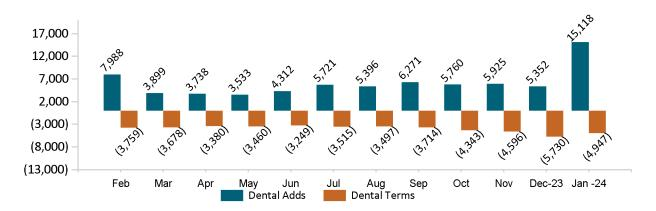


Non-Group Dental

Non-Group Dental Membership by Enrollment

January 2024 140,000 120,000 100,000 80,000 60,000 40,000 20,000 0 Feb Mar Apr May Jun Jul Aug Sep Oct Nov Dec-23 Jan -24 Dental Current -- Dental Initial

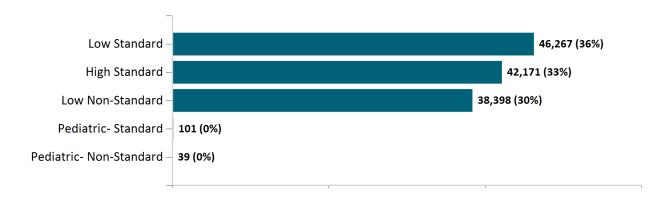
Non-Group Dental Membership Monthly Additions and Terminations January 2024



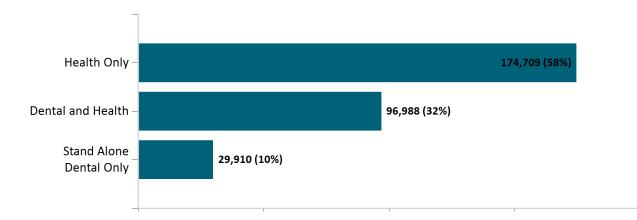
Report Date: January 2, 2024



Non-Group Dental Membership by Benefits January 2024



Non-Group Membership by Health and Dental Enrollment January 2024





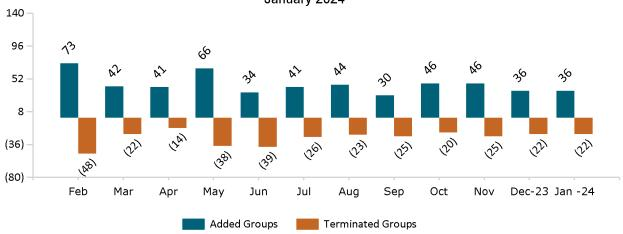
Health Connector for Business

Health Connector for Business Health Enrollment January 2024



Health Connector for Business Health Membership Monthly Additions and Terminations

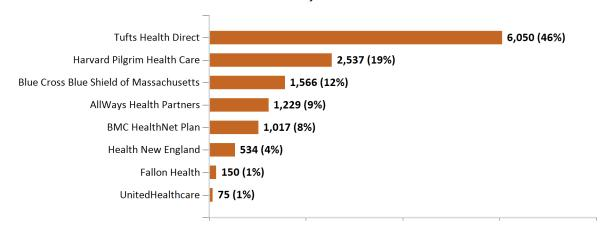
January 2024



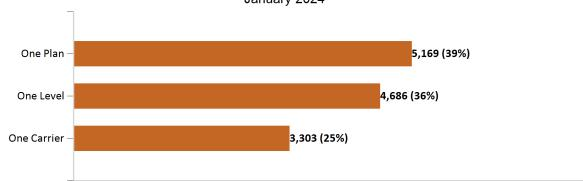
Report Date: January 2, 2024



Health Connector for Business Health Membership by Carrier January 2024



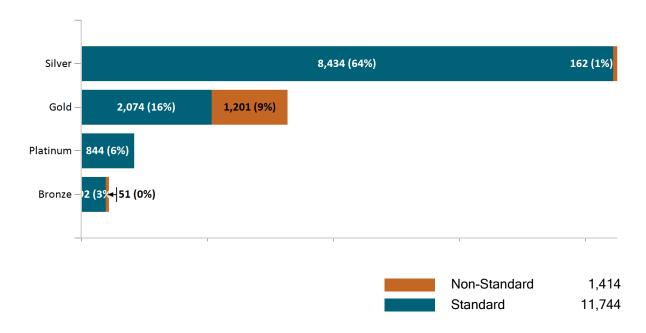
Health Connector for Business Health Membership by Choice Model January 2024



Health Connector Board Report Metrics Report Date : January 2, 2024



Health Connector for Business Health Membership by Metallic Tier and Standardization January 2024



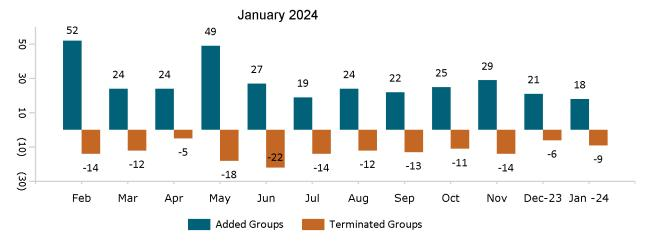


Health Connector for Business

Health Connector for Business Group Dental Enrollment



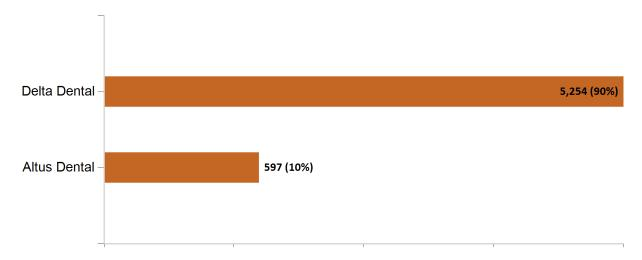
Health Connector for Business Dental Group Monthly Additions and Terminations



Health Connector Board Report Metrics Report Date : January 2, 2024



Health Connector for Business Dental Membership by Carrier January 2024



Health Connector for Business Dental Membership by Tier January 2024

