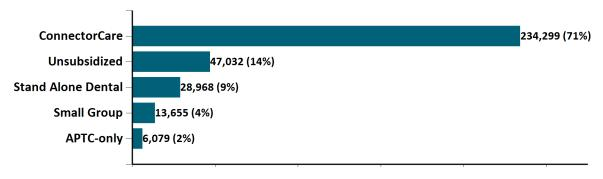
Report Date: February 2, 2024



#### Total Membership in All Health Connector Programs

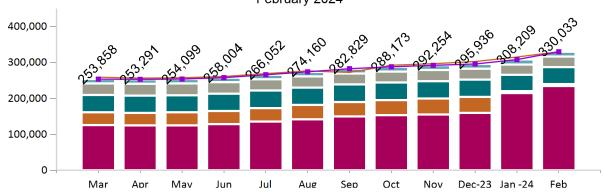
#### February 2024

As of 2/2/2024 there are 330,033 members enrolled in Health Connector programs, including 287,410 non-group health plan enrollees



As of 02/02/24, there are 105,599 members with both health and dental coverage. They are not included with the stand alone dental enrollees above to avoid double-counting. Out of 13,655 small group members, 616 are dental only members.

## Historical Membership in All Health Connector Programs February 2024



Legend	Mar-23	Apr-23	May-23	Jun-23	Jul-23	Aug-23	Sep-23	Oct-23	Nov-23	Dec-23	Jan-24	Feb-24
Enrollment / Current Report Date	253,858	253,291	254,099	258,004	266,052	274,160	282,829	288,173	292,254	295,936	308,209	330,033
Enrollment/ Initial Report Date	259,212	256,615	257,815	261,111	269,104	276,671	272,563	292,468	296,774	302,766	315,400	330,033
Small Group	12,392	12,694	12,799	12,971	13,065	13,215	13,219	13,363	13,376	13,420	13,625	13,655
Stand Alone Dental	31,607	32,287	32,122	31,804	31,191	30,556	30,293	30,303	30,675	30,169	28,515	28,968
Unsubsidized	48,364	48,159	48,071	47,882	48,276	48,730	49,000	49,072	48,554	47,624	45,593	47,032
Advance Premium Tax Credit Only	35,367	35,109	35,848	36,715	38,103	39,499	40,725	42,327	43,946	45,189	5,792	6,079
ConnectorCare	126,128	125,042	125,259	128,632	135,417	142,160	149,592	153,108	155,703	159,534	214,684	234,299

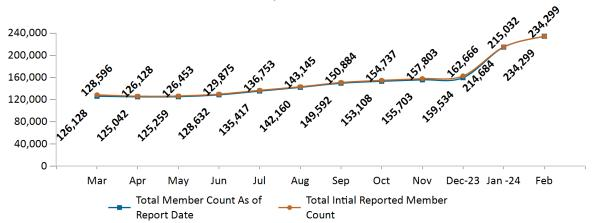
Note: Enrollment / initial report date shows a month's total enrollment as of that month. Columns reflect subsequent retroactive changes, often termination for non-payment of premiums.



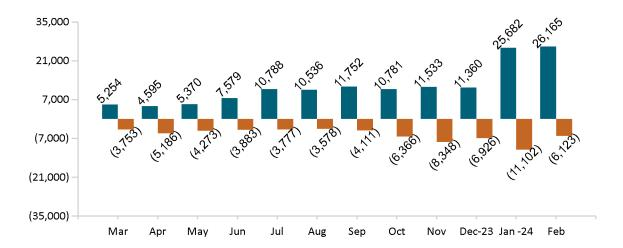
#### ConnectorCare

#### ConnectorCare Membership by Enrollment

February 2024



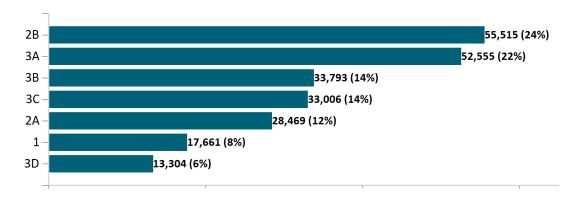
## ConnectorCare Membership Monthly Additions and Terminations February 2024



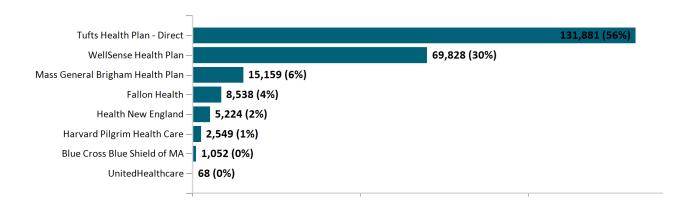
Report Date: February 2, 2024



## ConnectorCare Membership by Plan Type February 2024



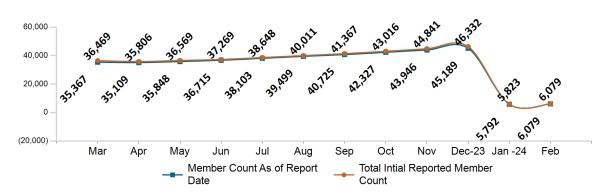
## ConnectorCare Membership by Carrier February 2024





## **APTC-only**

### APTC-only Membership by Enrollment February 2024



## APTC-only Membership Monthly Additions and Terminations

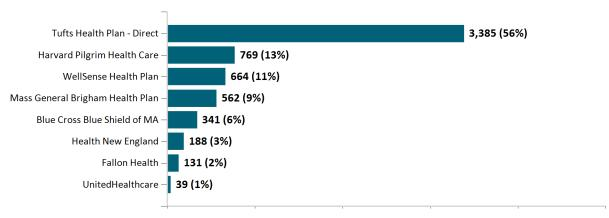
#### February 2024 3,500 60% 1,500 -500 1,928 -2,500 -4,500 Jul Oct Feb Mar Apr May Jun Aug Sep Dec-23 Jan -24 Added Members Terminated Members

Report Date: February 2, 2024

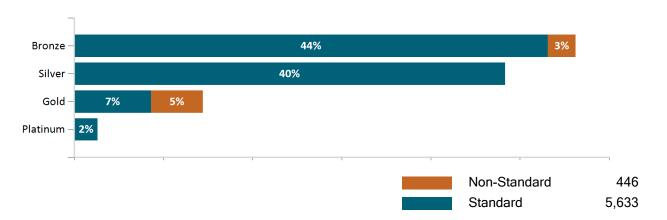


## APTC-only Membership by Carrier

February 2024



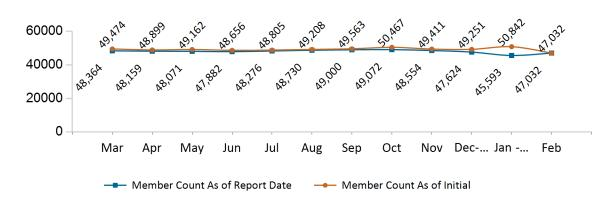
#### APTC-only Membership by Metallic Tier and Standardization February 2024



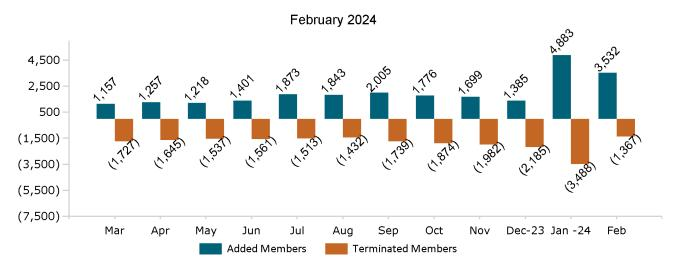


### **Unsubsidized**

# Unsubsidized Membership by Enrollment February 2024



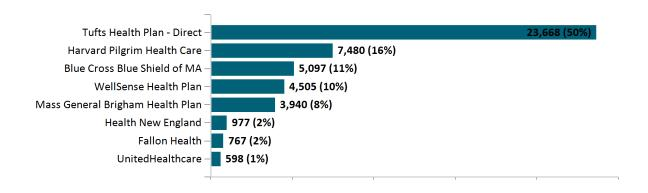
#### Unsubsidized Membership Monthly Additions and Terminations



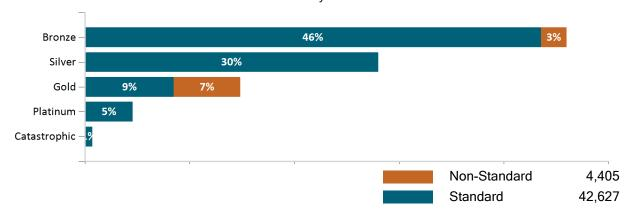
Report Date: February 2, 2024



# Unsubsidized Membership by Carrier February 2024



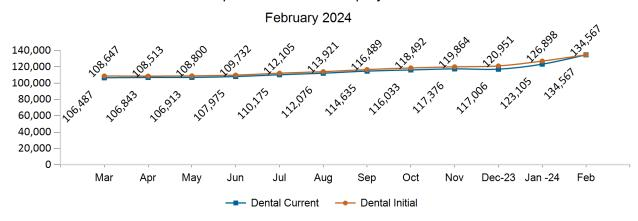
# Unsubsidized Membership by Metallic Tier and Standardization February 2024



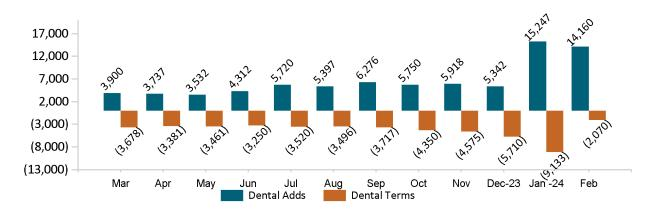


## **Non-Group Dental**

#### Non-Group Dental Membership by Enrollment



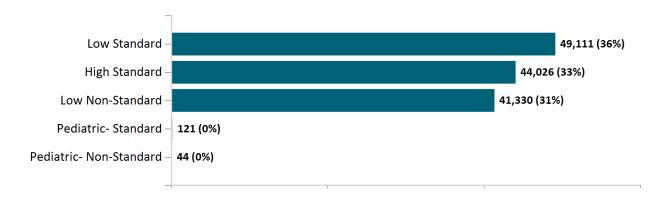
### Non-Group Dental Membership Monthly Additions and Terminations February 2024



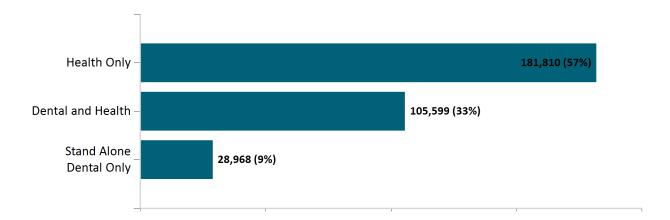
Report Date: February 2, 2024



#### Non-Group Dental Membership by Benefits February 2024



# Non-Group Membership by Health and Dental Enrollment February 2024





### **Health Connector for Business**

#### Health Connector for Business Health Enrollment February 2024



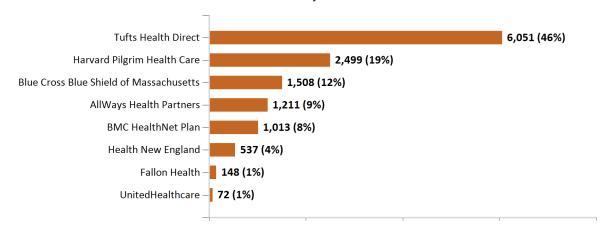
Health Connector for Business Health Membership Monthly Additions and Terminations



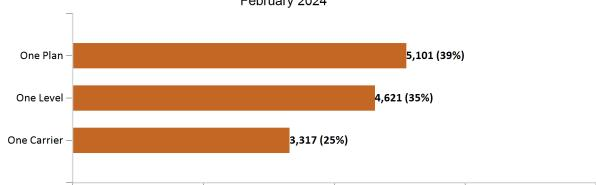
Report Date: February 2, 2024



## Health Connector for Business Health Membership by Carrier February 2024



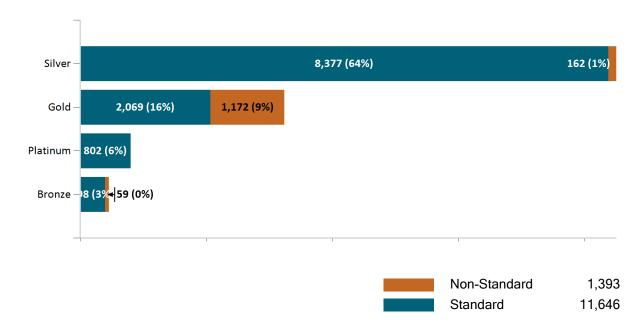
## Health Connector for Business Health Membership by Choice Model February 2024



## Health Connector Board Report Metrics Report Date : February 2, 2024



Health Connector for Business Health Membership by Metallic Tier and Standardization February 2024





#### **Health Connector for Business**

#### Health Connector for Business Group Dental Enrollment



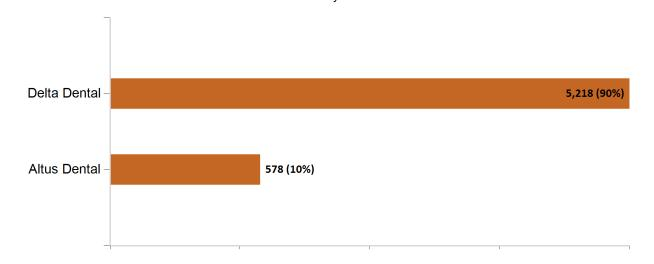
#### Health Connector for Business Dental Group Monthly Additions and Terminations



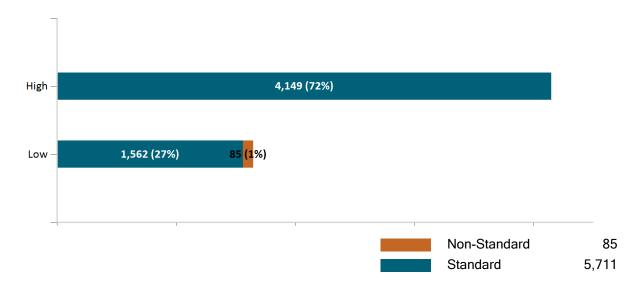
## Health Connector Board Report Metrics Report Date : February 2, 2024



## Health Connector for Business Dental Membership by Carrier February 2024



## Health Connector for Business Dental Membership by Tier February 2024



# Health Connector Board Report Metrics Report Date : February 2, 2024

