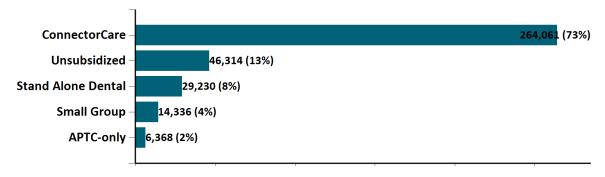
Report Date: June 2, 2024



Total Membership in All Health Connector Programs

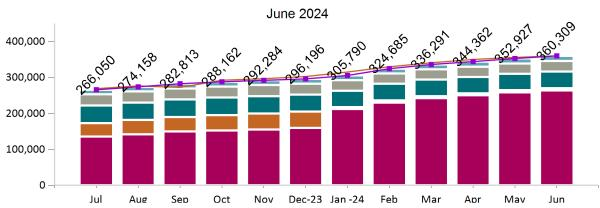
June 2024

As of 6/2/2024 there are 360,309 members enrolled in Health Connector programs,including 316,743 non-group health plan enrollees



As of 06/02/24, there are 114,582 members with both health and dental coverage. They are not included with the stand alone dental enrollees above to avoid double-counting. Out of 14,336 small group members, 654 are dental only members.

Historical Membership in All Health Connector Programs



Legend	Jul-23	Aug-23	Sep-23	Oct-23	Nov-23	Dec-23	Jan-24	Feb-24	Mar-24	Apr-24	May-24	Jun-24
Enrollment / Current Report Date	266,050	274,158	282,813	288,162	292,284	296,196	305,790	324,685	336,291	344,362	352,927	360,309
Enrollment/ Initial Report Date	269,104	276,671	272,563	292,468	296,774	302,766	315,400	330,033	340,994	350,352	355,984	360,309
Small Group	13,077	13,226	13,227	13,373	13,413	13,532	13,662	13,690	13,807	14,095	14,200	14,336
Stand Alone Dental	31,208	30,572	30,304	30,328	30,700	30,192	28,747	28,495	28,251	28,512	28,586	29,230
Unsubsidized	48,280	48,732	48,999	49,065	48,551	47,645	45,503	46,342	45,861	45,478	45,593	46,314
Advance Premium Tax Credit Only	38,099	39,497	40,724	42,320	43,939	45,223	5,647	5,876	5,974	6,070	6,232	6,368
ConnectorCare	135,386	142,131	149,559	153,076	155,681	159,604	212,231	230,282	242,398	250,207	258,316	264,061

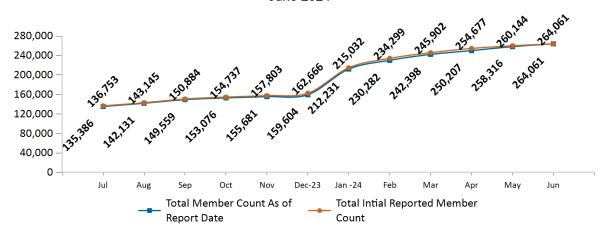
Note: Enrollment / initial report date shows a month's total enrollment as of that month. Columns reflect subsequent retroactive changes, often termination for non-payment of premiums.



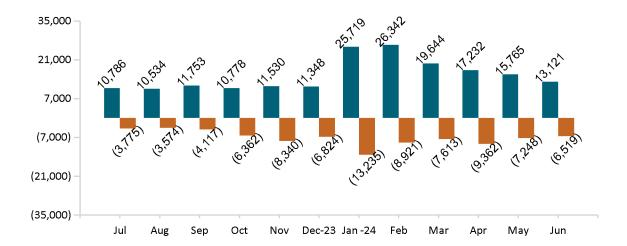
ConnectorCare

ConnectorCare Membership by Enrollment

June 2024



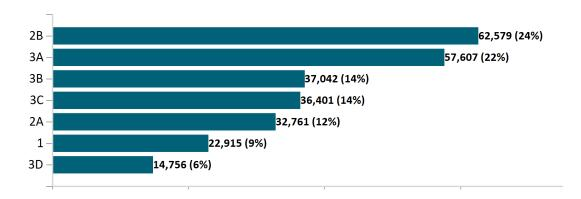
ConnectorCare Membership Monthly Additions and Terminations June 2024



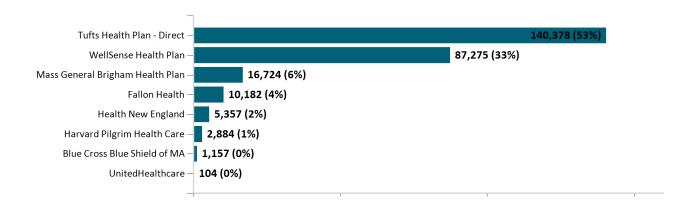
Report Date: June 2, 2024



ConnectorCare Membership by Plan Type June 2024



ConnectorCare Membership by Carrier June 2024





APTC-only

APTC-only Membership by Enrollment June 2024

60,000 40,000 20,000 0 (20,000) Jul Aug Sep Oct Nov Dec-23 Jan -24 Feb Mar Apr May Jun Member Count As of Report Total Intial Reported Member Date Count

APTC-only Membership Monthly Additions and Terminations

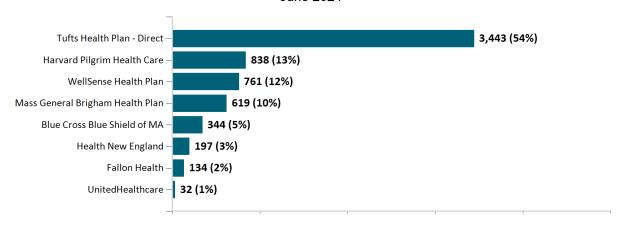


Report Date: June 2, 2024

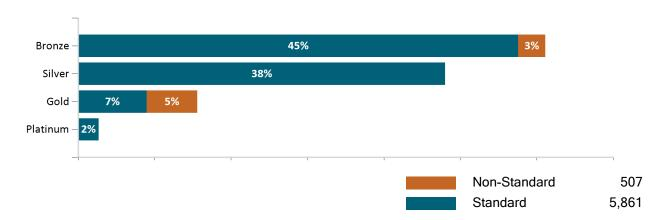


APTC-only Membership by Carrier

June 2024



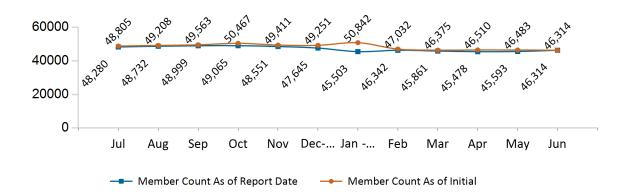
APTC-only Membership by Metallic Tier and Standardization June 2024





Unsubsidized

Unsubsidized Membership by Enrollment June 2024



Unsubsidized Membership Monthly Additions and Terminations

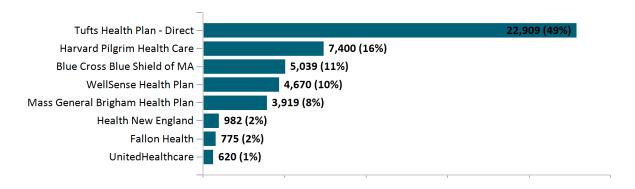


Report Date: June 2, 2024



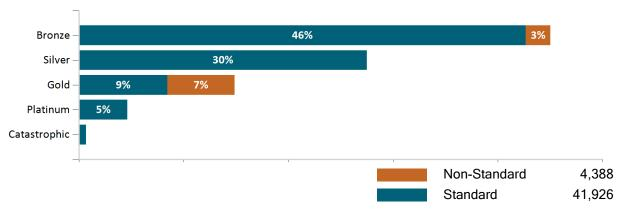
Unsubsidized Membership by Carrier

June 2024



Unsubsidized Membership by Metallic Tier and Standardization

June 2024



Report Date: June 2, 2024

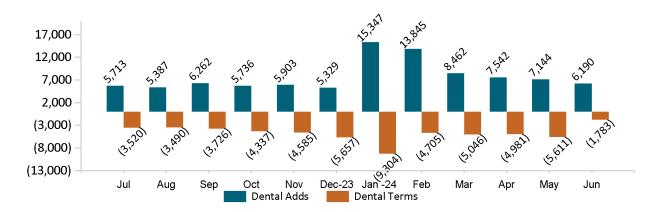


Non-Group Dental

Non-Group Dental Membership by Enrollment

June 2024 160,000 140,000 120,000 100,000 80,000 60,000 40,000 20,000 0 Jul Dec-23 Jan -24 Feb Apr May Aug Sep Oct Nov Mar Jun ■ Dental Current Dental Initial

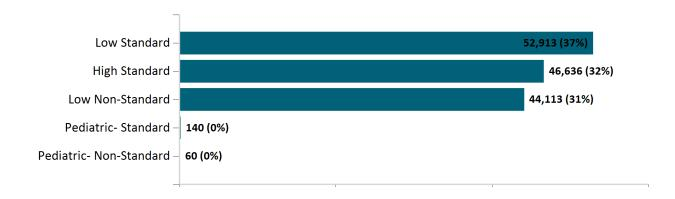
Non-Group Dental Membership Monthly Additions and Terminations June 2024



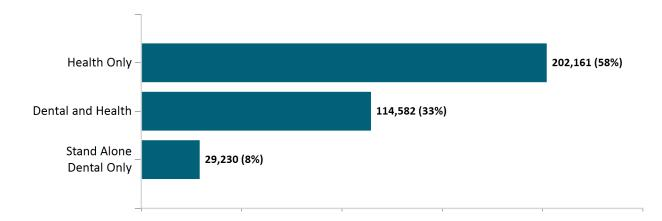
Report Date: June 2, 2024



Non-Group Dental Membership by Benefits June 2024



Non-Group Membership by Health and Dental Enrollment June 2024



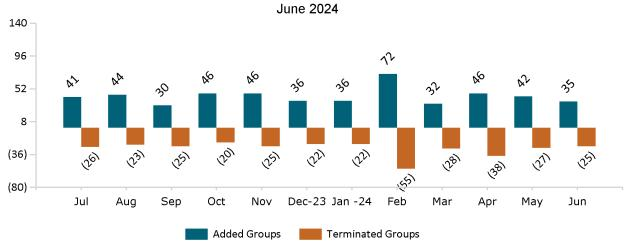


Health Connector for Business

Health Connector for Business Health Enrollment

June 2024 12,500 -10,000 -7,500 5,000 2,500 0 Jul Oct Dec-23 Jan -24 Feb Aug Sep Nov Mar Apr May Jun ■ Total Groups → Total Members

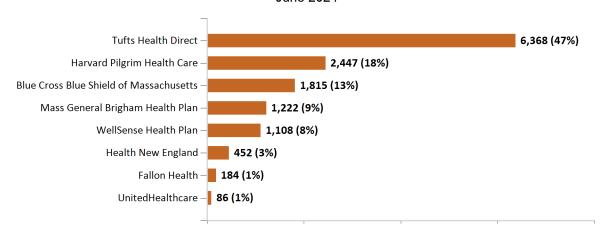
Health Connector for Business Health Membership Monthly Additions and Terminations



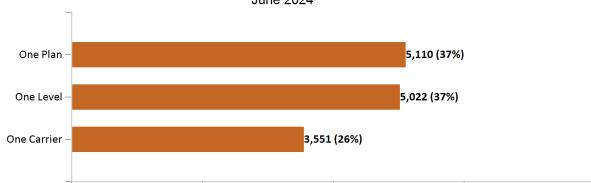
Report Date: June 2, 2024



Health Connector for Business Health Membership by Carrier June 2024



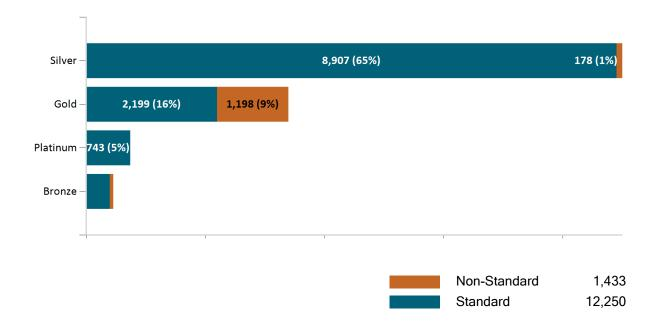
Health Connector for Business Health Membership by Choice Model June 2024



Health Connector Board Report Metrics Report Date : June 2, 2024



Health Connector for Business Health Membership by Metallic Tier and Standardization June 2024



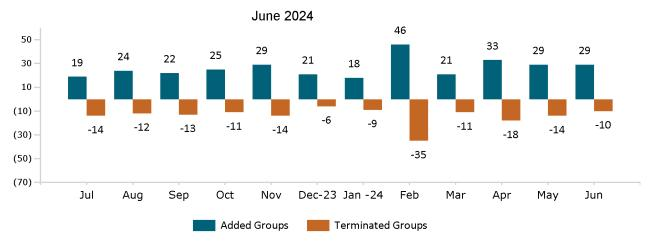


Health Connector for Business

Health Connector for Business Group Dental Enrollment



Health Connector for Business Dental Group Monthly Additions and Terminations

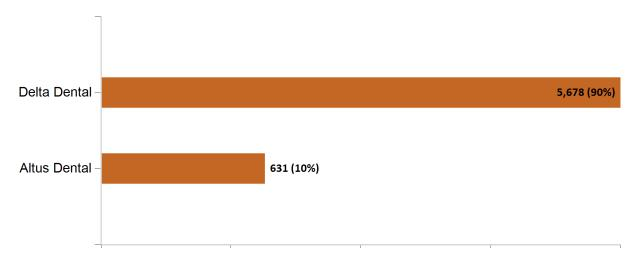


Health Connector Board Report Metrics Report Date : June 2, 2024

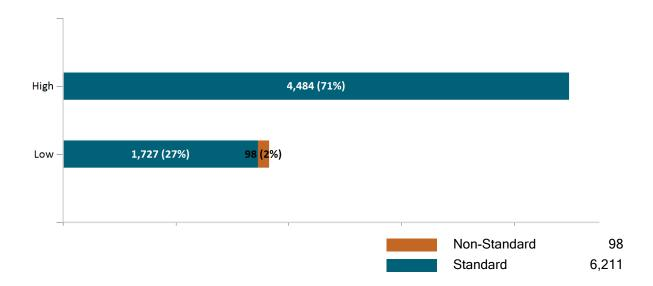


Health Connector for Business Dental Membership by Carrier

June 2024



Health Connector for Business Dental Membership by Tier June 2024



Health Connector Board Report Metrics Report Date : June 2, 2024

