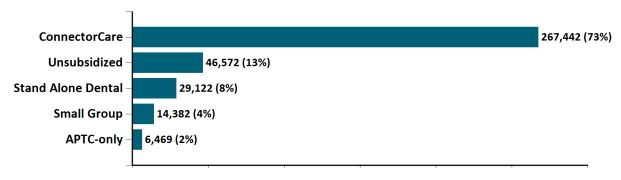
Report Date: July 2, 2024



Total Membership in All Health Connector Programs

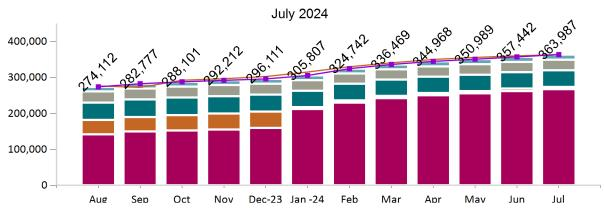
July 2024

As of 7/2/2024 there are 363,987 members enrolled in Health Connector programs,including 320,483 non-group health plan enrollees



As of 07/02/24, there are 115,304 members with both health and dental coverage. They are not included with the stand alone dental enrollees above to avoid double-counting. Out of 14,382 small group members, 707 are dental only members.

Historical Membership in All Health Connector Programs



Legend	Aug-23	Sep-23	Oct-23	Nov-23	Dec-23	Jan-24	Feb-24	Mar-24	Apr-24	May-24	Jun-24	Jul-24
Enrollment / Current Report Date	274,112	282,777	288,101	292,212	296,111	305,807	324,742	336,469	344,968	350,989	357,442	363,987
Enrollment/ Initial Report Date	276,671	272,563	292,468	296,774	302,766	315,400	330,033	340,994	350,352	355,984	360,309	363,987
Small Group	13,228	13,229	13,375	13,422	13,540	13,668	13,694	13,822	14,086	14,175	14,329	14,382
Stand Alone Dental	30,526	30,268	30,268	30,621	30,096	28,756	28,497	28,239	28,430	28,755	28,650	29,122
Unsubsidized	48,732	48,999	49,065	48,551	47,645	45,504	46,340	45,876	45,578	45,760	45,504	46,572
Advance Premium Tax Credit Only	39,496	40,723	42,318	43,937	45,226	5,647	5,877	5,979	6,076	6,195	6,357	6,469
ConnectorCare	142,130	149,558	153,075	155,681	159,604	212,232	230,334	242,553	250,798	256,104	262,602	267,442

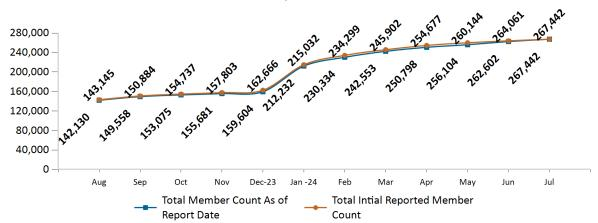
Note: Enrollment / initial report date shows a month's total enrollment as of that month. Columns reflect subsequent retroactive changes, often termination for non-payment of premiums.



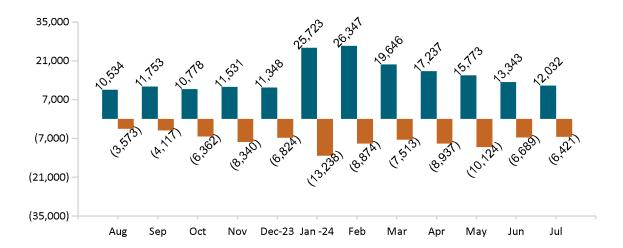
ConnectorCare

ConnectorCare Membership by Enrollment

July 2024



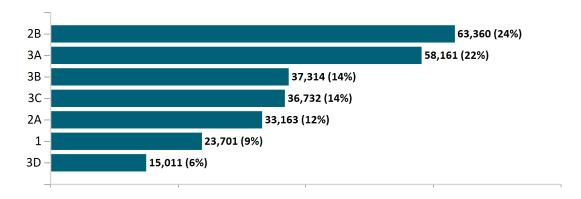
ConnectorCare Membership Monthly Additions and Terminations July 2024



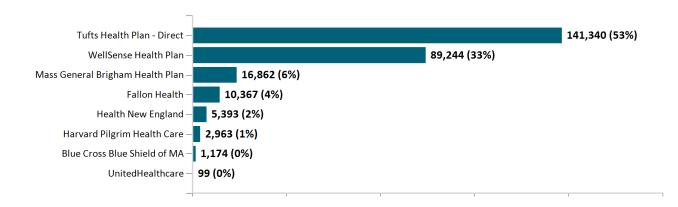
Report Date: July 2, 2024



ConnectorCare Membership by Plan Type July 2024



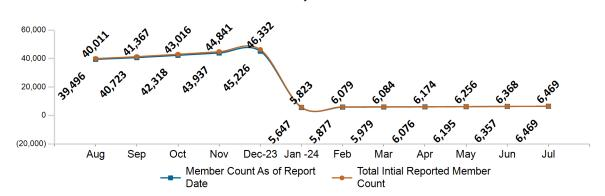
ConnectorCare Membership by Carrier July 2024



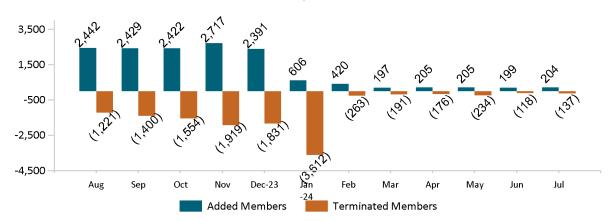


APTC-only

APTC-only Membership by Enrollment July 2024



APTC-only Membership Monthly Additions and Terminations July 2024

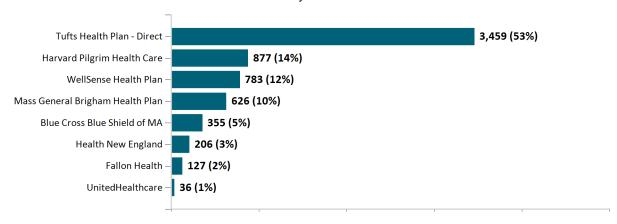


Report Date: July 2, 2024

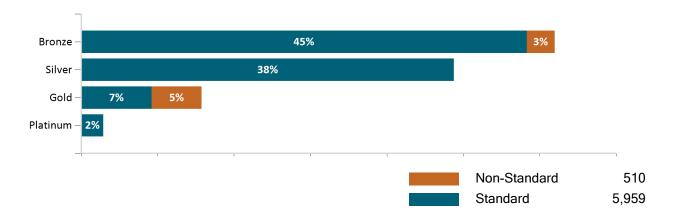


APTC-only Membership by Carrier

July 2024



APTC-only Membership by Metallic Tier and Standardization July 2024

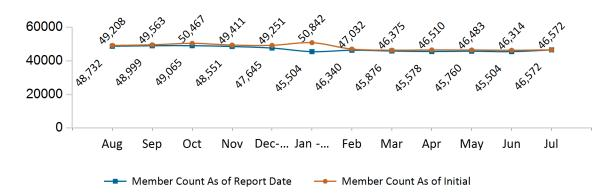




Unsubsidized

Unsubsidized Membership by Enrollment

July 2024



Unsubsidized Membership Monthly Additions and Terminations

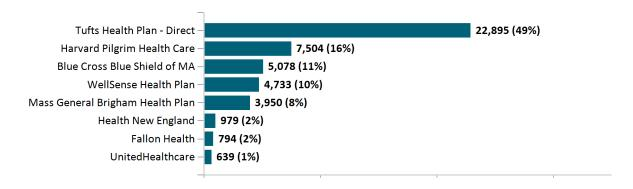


Report Date: July 2, 2024



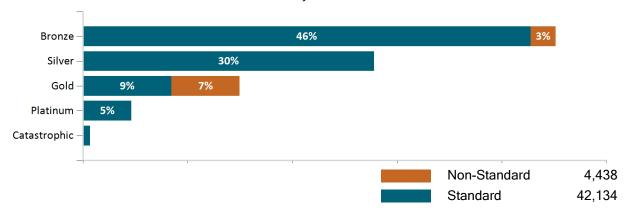
Unsubsidized Membership by Carrier

July 2024



Unsubsidized Membership by Metallic Tier and Standardization

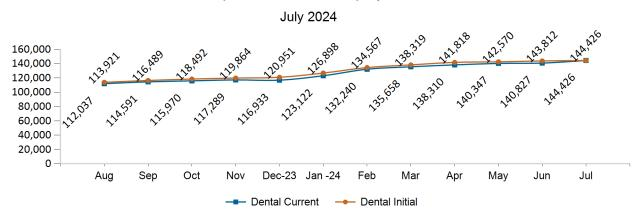
July 2024



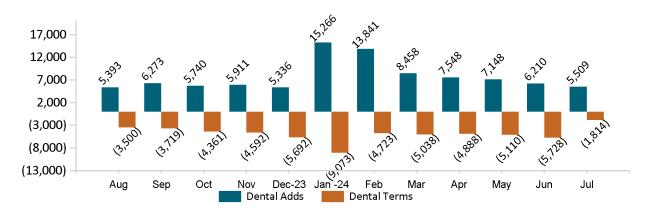


Non-Group Dental

Non-Group Dental Membership by Enrollment



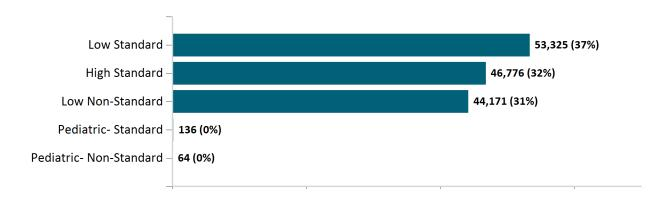
Non-Group Dental Membership Monthly Additions and Terminations July 2024



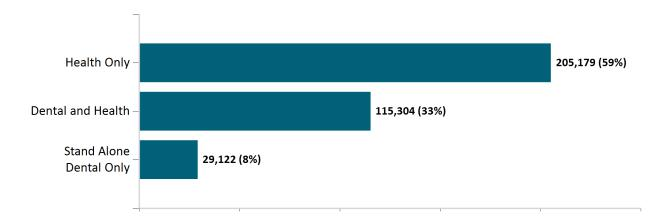
Report Date: July 2, 2024



Non-Group Dental Membership by Benefits July 2024



Non-Group Membership by Health and Dental Enrollment July 2024





Health Connector for Business

Health Connector for Business Health Enrollment



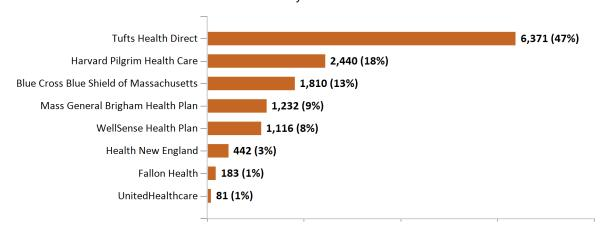
Health Connector for Business Health Membership Monthly Additions and Terminations



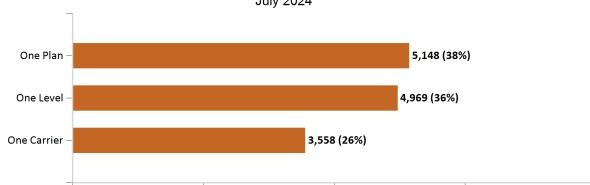
Report Date: July 2, 2024



Health Connector for Business Health Membership by Carrier July 2024



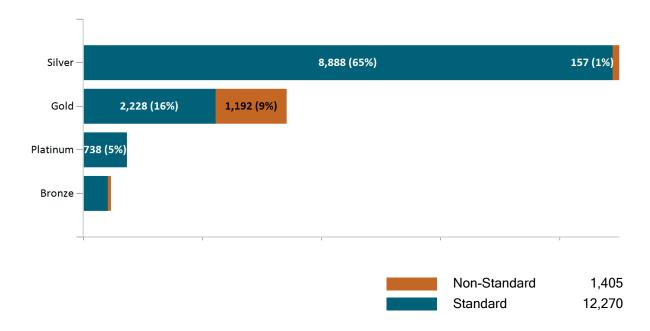
Health Connector for Business Health Membership by Choice Model July 2024



Health Connector Board Report Metrics Report Date : July 2, 2024



Health Connector for Business Health Membership by Metallic Tier and Standardization July 2024



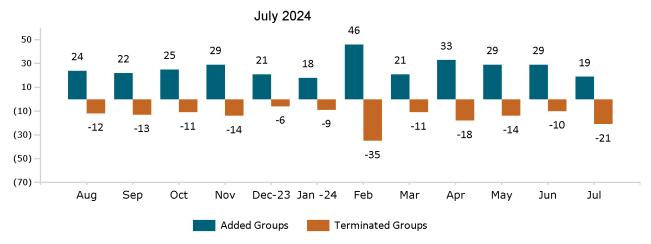


Health Connector for Business

Health Connector for Business Group Dental Enrollment



Health Connector for Business Dental Group Monthly Additions and Terminations

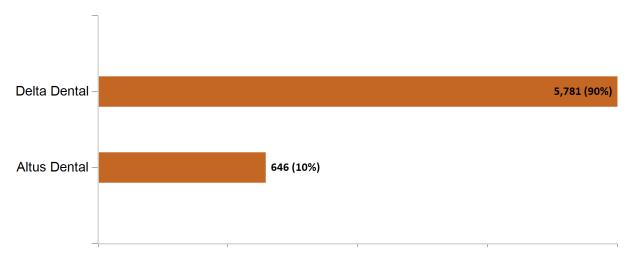


Health Connector Board Report Metrics Report Date : July 2, 2024

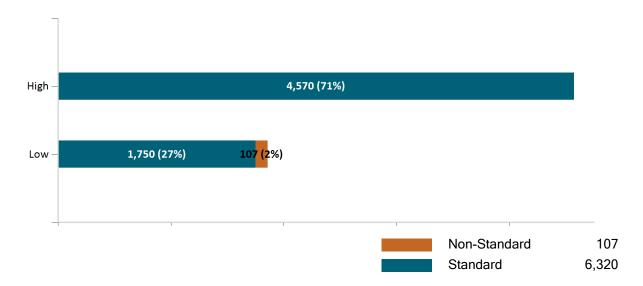


Health Connector for Business Dental Membership by Carrier

July 2024



Health Connector for Business Dental Membership by Tier July 2024



Health Connector Board Report Metrics Report Date : July 2, 2024

