


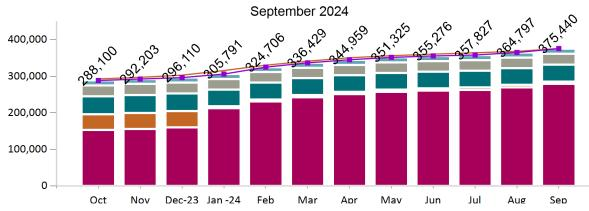
Total Membership in All Health Connector Programs

September 2024

As of 9/2/2024 there are 375,440 members enrolled in Health Connector programs,including 331,583 non-group health plan enrollees



As of 09/02/24, there are **119,024** members with both health and dental coverage. They are not included with the stand alone dental enrollees above to avoid double-counting. Out of **14,577** small group members, **722** are dental only members.

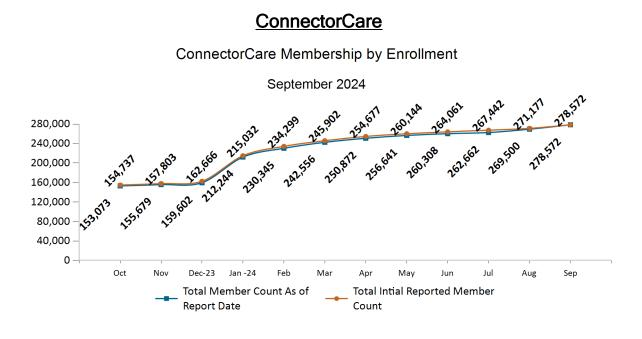


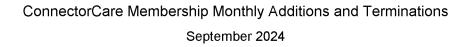
Historical Membership in All Health Connector Programs

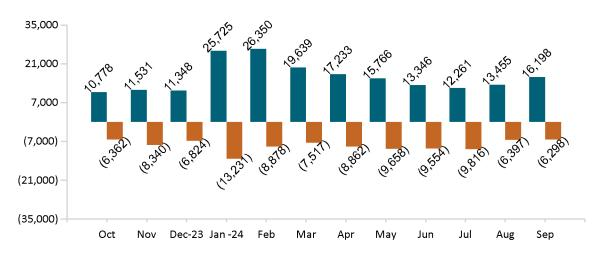
Legend	Oct-23	Nov-23	Dec-23	Jan-24	Feb-24	Mar-24	Apr-24	May-24	Jun-24	Jul-24	Aug-24	Sep-24
Enrollment / Current Report Date	288,100	292,203	296,110	305,791	324,706	336,429	344,959	351,325	355,276	357,827	364,797	375,440
Enrollment/ Initial Report Date	292,468	296,774	302,766	315,400	330,033	340,994	350,352	355,984	360,309	363,987	367,870	375,440
Small Group	13,378	13,424	13,542	13,670	13,686	13,813	14,063	14,184	14,368	14,398	14,498	14,577
Stand Alone Dental	30,265	30,616	30,089	28,718	28,447	28,203	28,365	28,525	28,641	28,685	28,648	29,280
Unsubsidized	49,065	48,548	47,650	45,510	46,351	45,878	45,582	45,778	45,680	45,725	45,695	46,465
Advance Premium Tax Credit Only	42,319	43,936	45,227	5,649	5,877	5,979	6,077	6,197	6,279	6,357	6,456	6,546
ConnectorCare	153,073	155,679	159,602	212,244	230,345	242,556	250,872	256,641	260,308	262,662	269,500	278,572

Note: Enrollment / initial report date shows a month's total enrollment as of that month. Columns reflect subsequent retroactive changes, often termination for non-payment of premiums.

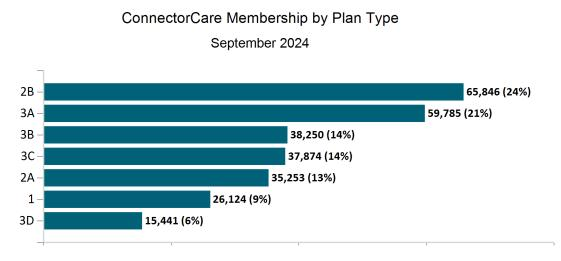




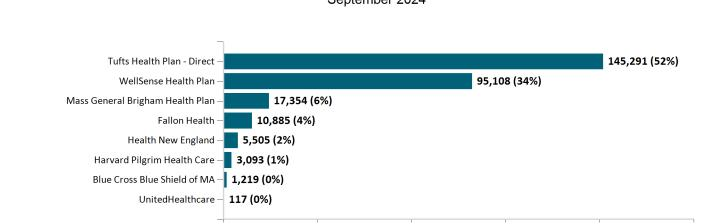






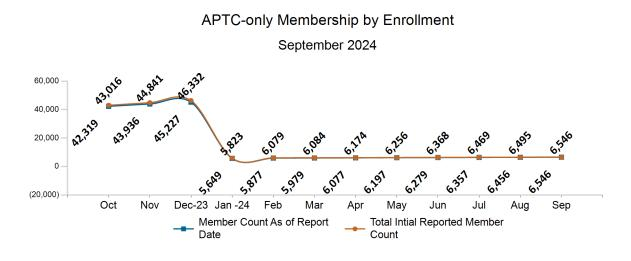


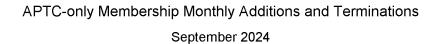
ConnectorCare Membership by Carrier September 2024

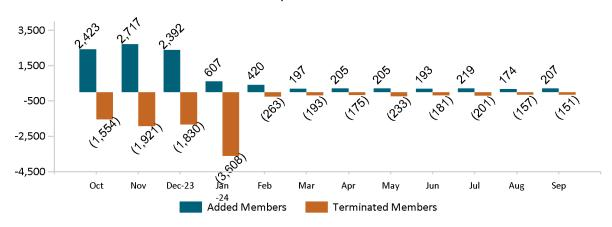




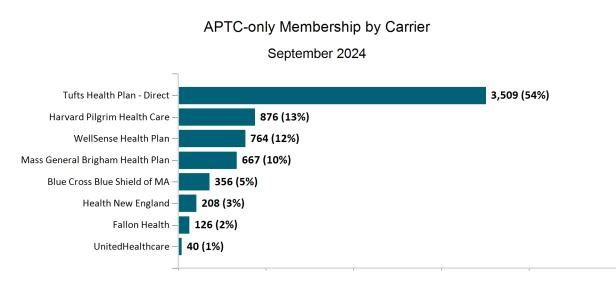
APTC-only



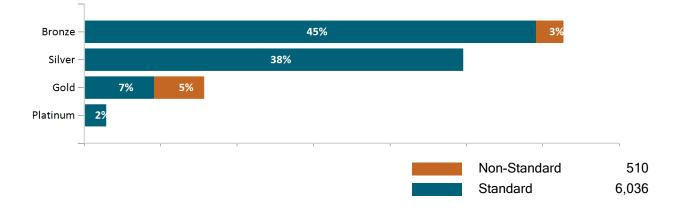






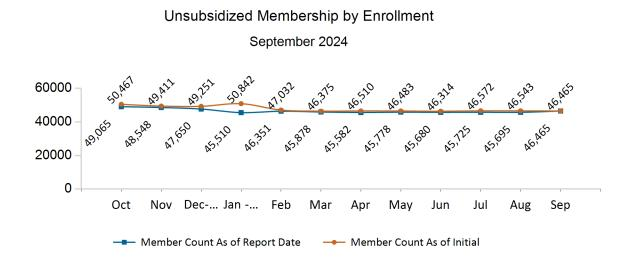


APTC-only Membership by Metallic Tier and Standardization September 2024

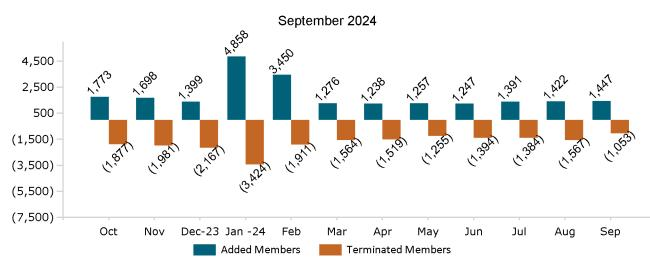




Unsubsidized



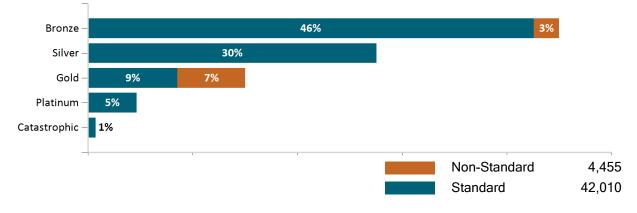
Unsubsidized Membership Monthly Additions and Terminations





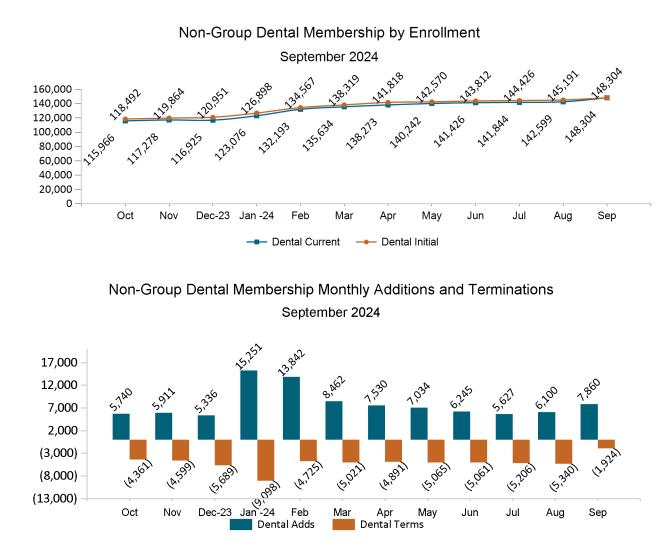
Unsubsidized Membership by Carrier September 2024 Tufts Health Plan - Direct - 22,654 (49%) Harvard Pilgrim Health Care - 7,479 (16%) Blue Cross Blue Shield of MA - 5,087 (11%) WellSense Health Plan - 4,842 (10%) Mass General Brigham Health Plan - 3,945 (8%) Health New England - 990 (2%) Fallon Health - 793 (2%) UnitedHealthcare - 675 (1%)

Unsubsidized Membership by Metallic Tier and Standardization





Non-Group Dental

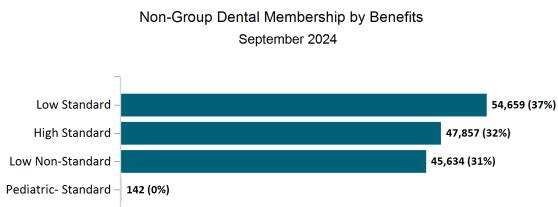


Health Connector Board Report Metrics

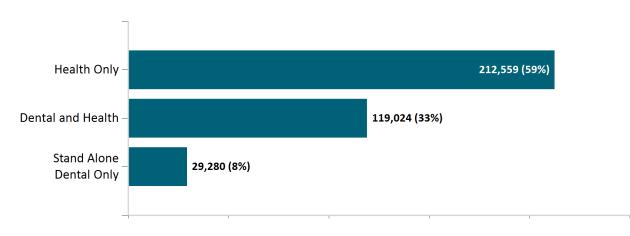
Report Date : September 2, 2024

Pediatric- Non-Standard – 64 (0%)



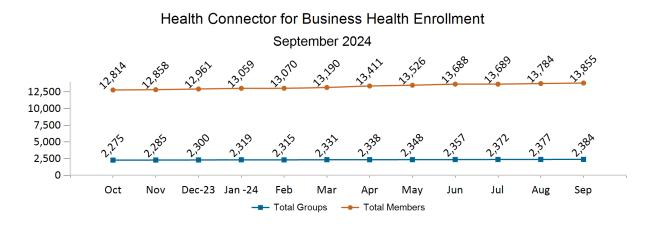


Non-Group Membership by Health and Dental Enrollment

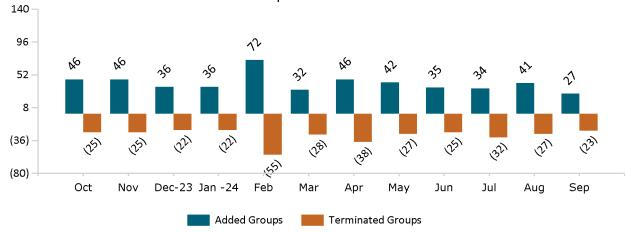




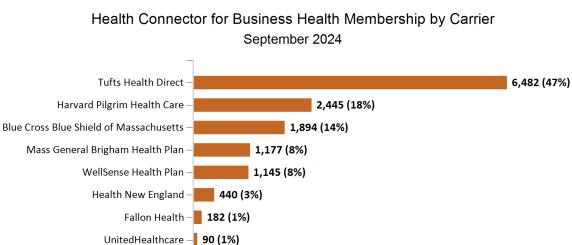
Health Connector for Business

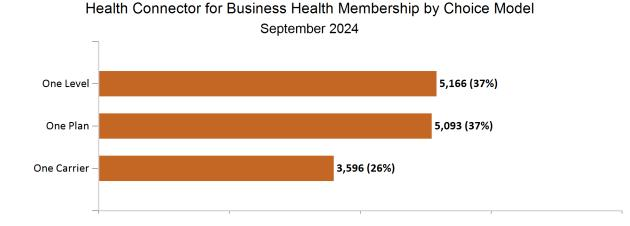


Health Connector for Business Health Membership Monthly Additions and Terminations September 2024



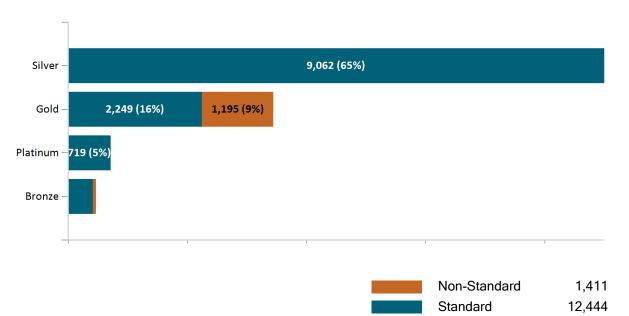






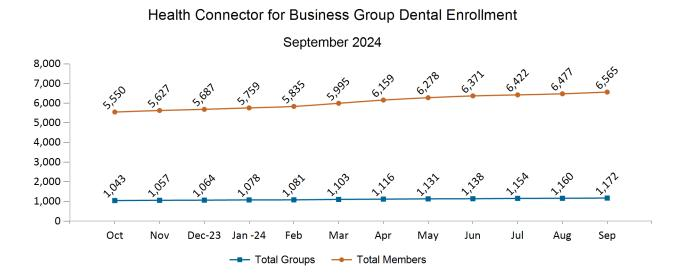


Health Connector for Business Health Membership by Metallic Tier and Standardization

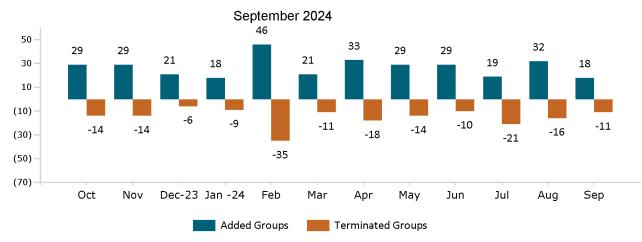




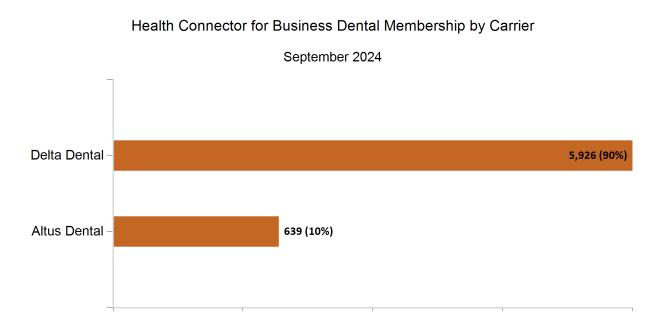
Health Connector for Business



Health Connector for Business Dental Group Monthly Additions and Terminations







Health Connector for Business Dental Membership by Tier

