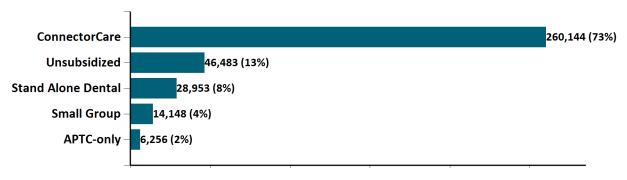
Report Date: May 2, 2024



Total Membership in All Health Connector Programs

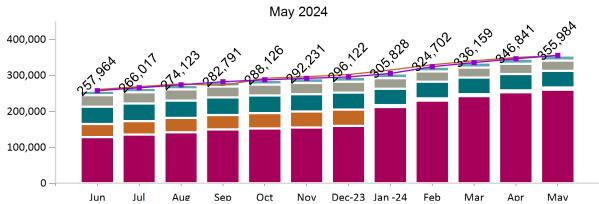
May 2024

As of 5/2/2024 there are 355,984 members enrolled in Health Connector programs, including 312,883 non-group health plan enrollees



As of 05/02/24, there are 113,617 members with both health and dental coverage. They are not included with the stand alone dental enrollees above to avoid double-counting. Out of 14,148 small group members, 659 are dental only members.

Historical Membership in All Health Connector Programs



Legend	Jun-23	Jul-23	Aug-23	Sep-23	Oct-23	Nov-23	Dec-23	Jan-24	Feb-24	Mar-24	Apr-24	May-24
Enrollment / Current Report Date	257,964	266,017	274,123	282,791	288,126	292,231	296,122	305,828	324,702	336,159	346,841	355,984
Enrollment/ Initial Report Date	261,111	269,104	276,671	272,563	292,468	296,774	302,766	315,400	330,033	340,994	350,352	355,984
Small Group	12,985	13,079	13,228	13,229	13,376	13,416	13,535	13,667	13,698	13,817	14,092	14,148
Stand Alone Dental	31,786	31,175	30,537	30,283	30,290	30,642	30,120	28,784	28,546	28,307	28,267	28,953
Unsubsidized	47,885	48,279	48,733	49,000	49,067	48,553	47,645	45,492	46,333	45,836	45,404	46,483
Advance Premium Tax Credit Only	36,710	38,099	39,497	40,723	42,321	43,942	45,225	5,650	5,878	5,976	6,123	6,256
ConnectorCare	128,598	135,385	142,128	149,556	153,072	155,678	159,597	212,235	230,247	242,223	252,955	260,144

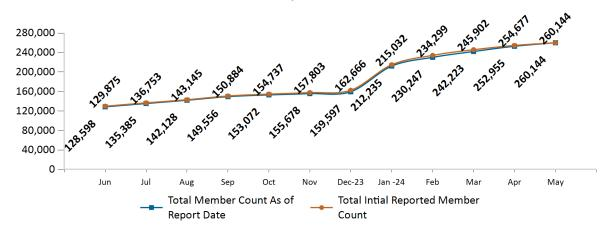
Note: Enrollment / initial report date shows a month's total enrollment as of that month. Columns reflect subsequent retroactive changes, often termination for non-payment of premiums.



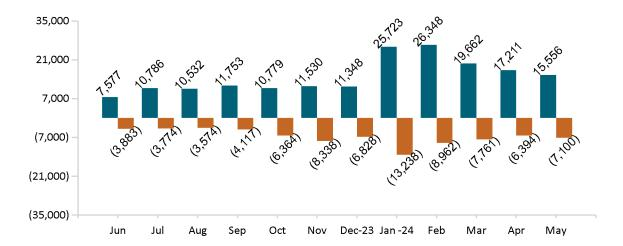
ConnectorCare

ConnectorCare Membership by Enrollment

May 2024



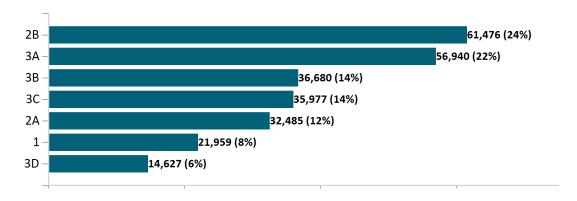
ConnectorCare Membership Monthly Additions and Terminations May 2024



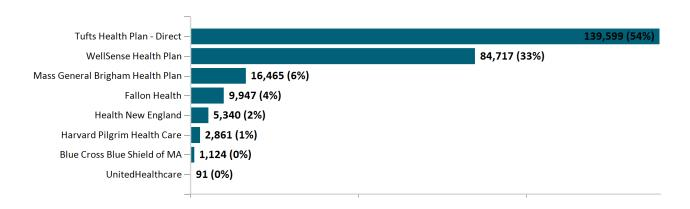
Report Date: May 2, 2024



ConnectorCare Membership by Plan Type May 2024



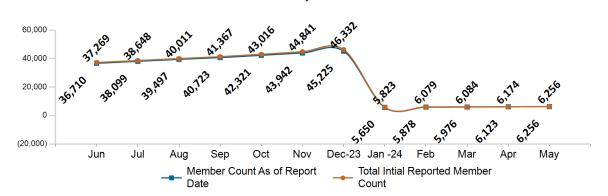
ConnectorCare Membership by Carrier May 2024





APTC-only

APTC-only Membership by Enrollment May 2024



APTC-only Membership Monthly Additions and Terminations

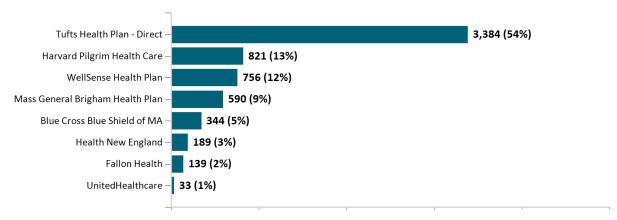


Report Date: May 2, 2024

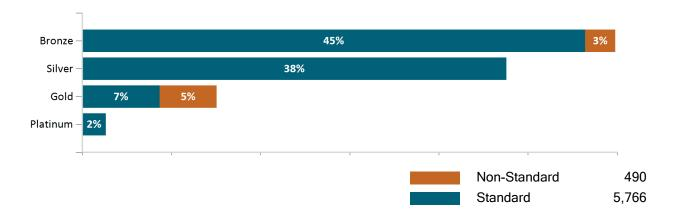


APTC-only Membership by Carrier

May 2024



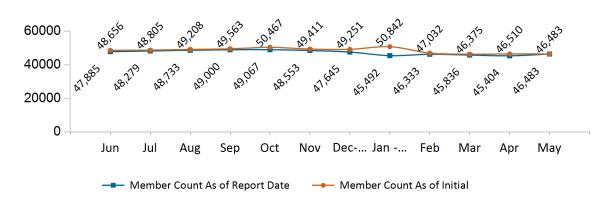
APTC-only Membership by Metallic Tier and Standardization May 2024





Unsubsidized

Unsubsidized Membership by Enrollment May 2024



Unsubsidized Membership Monthly Additions and Terminations

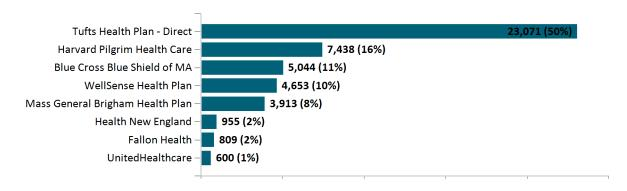


Report Date: May 2, 2024

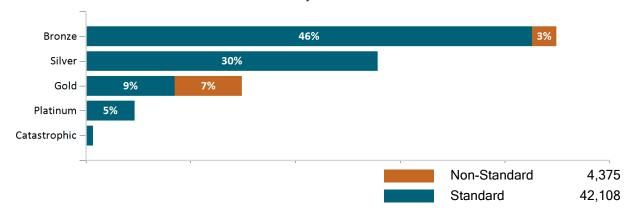


Unsubsidized Membership by Carrier

May 2024



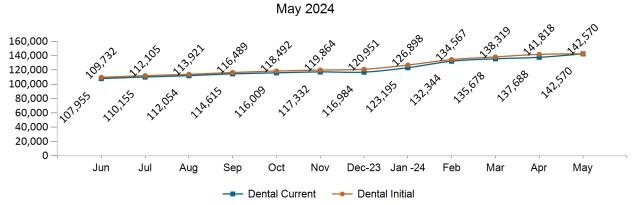
Unsubsidized Membership by Metallic Tier and Standardization May 2024



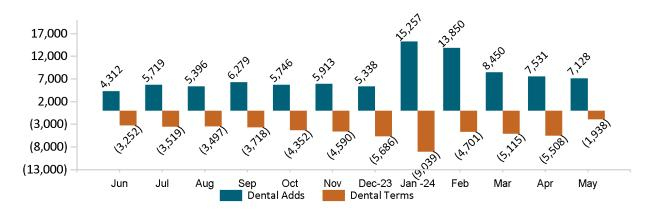


Non-Group Dental

Non-Group Dental Membership by Enrollment



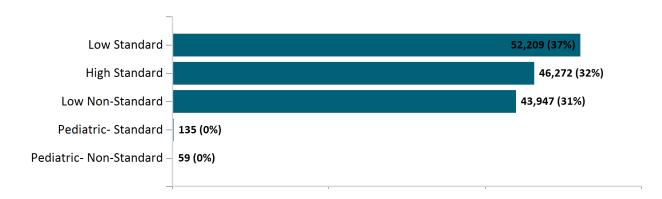
Non-Group Dental Membership Monthly Additions and Terminations May 2024



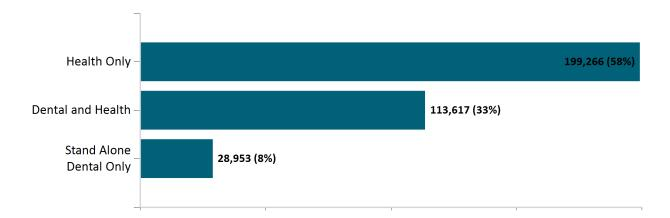
Report Date: May 2, 2024



Non-Group Dental Membership by Benefits May 2024



Non-Group Membership by Health and Dental Enrollment May 2024





Health Connector for Business

Health Connector for Business Health Enrollment



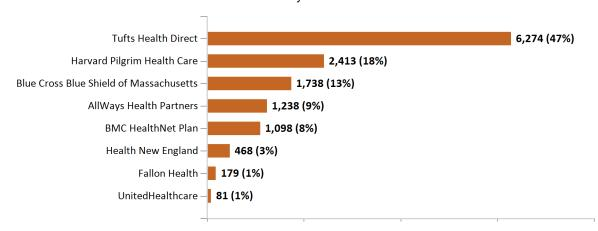
Health Connector for Business Health Membership Monthly Additions and Terminations



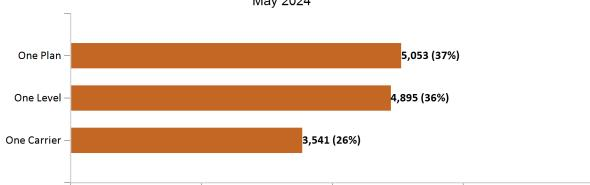
Report Date: May 2, 2024



Health Connector for Business Health Membership by Carrier May 2024



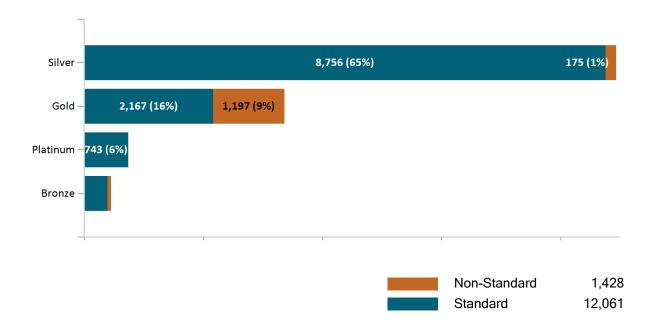
Health Connector for Business Health Membership by Choice Model May 2024



Health Connector Board Report Metrics Report Date: May 2, 2024



Health Connector for Business Health Membership by Metallic Tier and Standardization May 2024



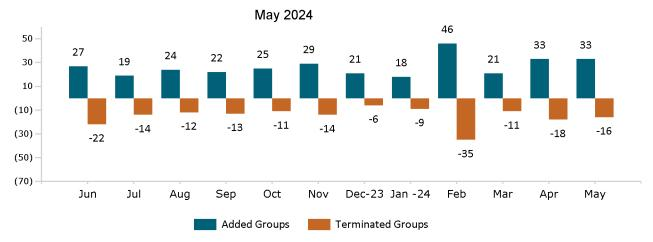


Health Connector for Business

Health Connector for Business Group Dental Enrollment



Health Connector for Business Dental Group Monthly Additions and Terminations

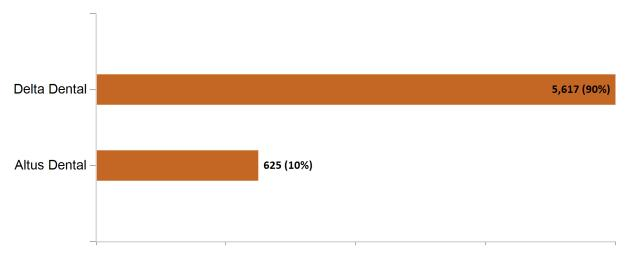


Health Connector Board Report Metrics Report Date: May 2, 2024

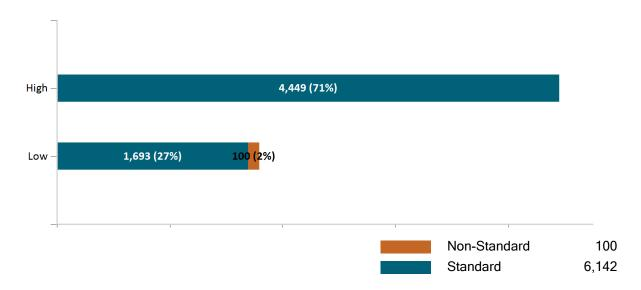


Health Connector for Business Dental Membership by Carrier

May 2024



Health Connector for Business Dental Membership by Tier May 2024



Health Connector Board Report Metrics Report Date: May 2, 2024

